

ESB2022

27th Congress of the European Society of Biomechanics 26 - 29 June 2022, Porto, Portugal





The European Society of Biomechanics was founded in 1976 at a meeting in Brussels of 20 scientists from 11 countries. Its goal is to encourage, foster, promote and develop re-

search, progress and information concerning the science of biomechanics. It is now the largest biomechanics society in Europe with over 1500 members.

ESB Council Members

President: **Harry van Lenthe** *KU Leuven, Belgium*

Vice President and Awards Committee: **Markus Heller** *University of Southampton, UK*

Secretary-General: **David Mitton** *Université Gustave Eiffel, Lyon, France*

Treasurer: **Jérôme Noailly** *Pompeu Fabra University, Barcelona, Spain*

Diversity-Inclusion and Membership Committee: **Mark Thompson** *University of Oxford, UK* Meetings and External Affairs Committee: **Enrico Dall'Ara** *University of Sheffield, UK*

Meetings WebPortal Committee: **Dieter Pahr** *Vienna University of Technology, Austria*

Publication Committee: **Michele Conti** *University of Pavia, Italy*

Scientific Communications Committee: **Ilse Jonkers** *KU Leuven, Belgium*

Education and Student Committee: **Aurélie Carlier** *Maastricht University, the Netherlands*



Welcome	4
ESB 2022 Committees	5
General information	8
Social and networking events	10
Pre-courses	11
Awards sessions	12
Keynote speakers	14
Perspective talks overview	16
Guidelines for presenters and chairs	18
ESB 2022 programme overview	20
ESB 2022 detailed programme	26
International Symposium on Research and Entrepreneurship	48
Venue plans	49
Exhibitors list	51
Things to do in Porto	53
Posters overview	54

WELCOME



Dear colleagues,

On behalf of the organising committee, it is a great pleasure for us to welcome you all here in Porto in order to gather again with colleagues and friends after two long years of virtual exchanges. It has a great importance for us to welcome the annual congress of the European Society of Biomechanics in Porto, a city where history and modernity are in great symbiosis. While you certainly won't miss the historical architecture - the old colourful azulejo tiles and impressive barroque churches, it is crucial to highlight that Porto is also known for its focus on research and innovations and won, among other titles, the Best Start up friendly City of Europe in 2018. Biomechanics to Porto has a long tradition of more than 60 years and in 2013 the specialized Porto Biomechanics Laboratory LABIOMEP opened at the University.

We have received more than 800 abstracts for the ESB 2022 congress and put together an extensive scientific programme divided in 8 parallel streams running throughout the full three conference days. The programme includes 31 perspective talks, 3 plenary lectures and over 450 podium and 240 poster presentations. Given the huge number of submissions, a large poster area has been set up in the ex-

hibition where, besides the three organized poster viewing sessions, we will hold accompanying events and gather during breaks. The main theme of the congress Biomechanics: Innovation, technology and societal impact, is reflected in the programme satellite events and activities.

Last but not least, we would like to introduce the International Symposium on Research and Entrepreneurship that has a special importance to us. The events of the symposium will be completing the scientific programme and offering various activities under the theme - Making the Leap: from Biomechanics research to Business, mainly a pre-course on Design Thinking, a contest for start-ups ideas and inspiring talks.

We would like to take the opportunity and thank all members of the International Scientific Committee and the ESB Council who have offered us a great support during the abstract review process and finalization of the conference programme and big thanks go also to our exhibitors, sponsors and also to the city of Porto for their support.

We wish you all a great congress!







Joao Manuel R.S. Tavares *Faculdade de Engenharia da Universidade do Porto*

Renato Natal Jorge Faculdade de Engenharia da Universidade do Porto

Paulo R. Fernandes Instituto Superior Técnico, Universidade de Lisboa

ESB 2022 LOCAL ORGANISING COMMITTEE

Marco Parente

FEUP/INEGI/LABIOMEP

Pedro Martins

FEUP/INEGI/LABIOMEP

Marta Campos Ferreira

FEUP

Dulce Oliveira

INEGI/LABIOMEP

Nilza Ramiao

INEGI/LABIOMEP

Elisabete Silva

INEGI/LABIOMEP

Filipa Sousa

FADEUP/LABIOMEP

Joao Paulo Vilas-Boas

FADEUP/LABIOMEP

Joao Folgado

IST/IDMEC

José Machado

FFUP/INFGI

Goncalo Joao Almeida

FEUP

Enrico Dall'Ara

University of Sheffield, ESB Council Member

ESB 2022 INTERNATIONAL SCIENTIFIC COMMITTEE



Ali Cagdas Akyildiz

Erasmus Medical Center, the Netherlands

Henrique Amorim Almeida

Polytechnic Institute of Leiria, Portugal

Jean-Marc Allain

École Polytechnique, Palaiseau, France

Miguel Ángel Ariza Gracia

University of Bern, Switzerland

Stéphane Avril

ENS des Mines de Saint-Étienne, France

Fabio Augusto Barbieri

Sao Paulo State University, Brazil

Sam Bayat

University Hospital Grenoble, France

Paulo Jorge Da Silva Bartolo

University of Manchester, UK

Erica Beaucage-Gauvreau

KU Leuven, Belgium

Christoph Bourauel

University of Bonn, Germany

Philippe Buechler

University of Bern, Switzerland

Miguel Castilho

Eindhoven University of Technology, the Netherlands

Aurélie Carlier

Maastricht University, the Netherlands

Dario Cazzola

University of Bath, UK

Fanette Chassagne

Mines-Saint Étienne, France

Michele Conti

University of Pavia, Italy

Luca Cristofolini

University of Bologna, Italy

Sasa Cukovic

ETHZ, Switzerland

Enrico Dall'Ara

University of Sheffield, UK

Tien Tuan Dao

École Centrale de Lille, France

Stephen Ferguson

ETH Zurich, Switzerland

Maria Pia Ferraz

University Fernando Pessoa, Portugal

Alejandro Frangi

University of Leeds, UK

Diego Gallo

Politecnico di Torino, Italy

José Manuel García Aznar

University of Zaragoza, Spain

Balázs Gerics

University of Veterinary Medicine, Vienna, Austria

Richie Gill

University of Bath, UK

Margit Gföhler

Vienna University of Technology, Austria

Maria José Gómez-Benito

University of Zaragoza, Spain

Ridha Hambli

University of Orléans, France

Marie-Christine Ho Ba Tho

University of Technology of Compiègne, France

Hanna Isaksson

Lund University, Sweden

Dennis Janssen

Orthopaedic Research Laboratory, the Netherlands

Ilse Jonkers

KU Leuven, Belgium

Leo Joskowicz

Hebrew University of Jerusalem, Israel

Hans Kainz

University of Vienna, Austria

Sebastian Laporte

ENS d'Arts et Métiers, Paris, France

Michele Marino

University of Rome Tor Vergata, Italy

Jorge Martins

University of Lisbon, Portugal

Edoardo Mazza

ETH Zurich, Switzerland

David Mitton

Université Gustave Eiffel, Lyon, France

Jérôme Molimard

ENS des Mines de Saint-Étienne, France

Fernando Jorge Monteiro

University of Porto, Portugal

Konstantinos Moustakas

University of Patras, Greece

Luca Modenese

Imperial College London, UK

Annegret Mündermann

University of Basel, Switzerland

Kristin Myers

Columbia University NY, USA

Jérôme Noailly

Pompeu Fabra University, Barcelona, Spain

Dieter Pahr

Vienna University of Technology, Austria

Christian Peham

University of Veterinary Medicine, Vienna, Austria

Estefania Pena

University of Zaragoza, Spain

Françoise Peyrin

University of Lyon, France

Mathias Pierlinck

Delft University of Technology, the Netherlands

Agustina Giuliodori Picco

Polytechnic University of Catalonia, Spain

María Ángeles Pérez Ansón

University of Zaragoza, Spain

William R. Taylor

ETH Zurich, Switzerland

Barbara Pierscionek

Anglia Ruskin University, UK

Gwendolen Reilly

University of Sheffield, UK

Rodolfo Repetto

University of Genoa, Italy

José Felix Rodriguez

Politecnico di Milano, Italy

Davide Ruffoni

University of Liège, Belgium

Benedikt Sagl

Medical University of Vienna, Austria

Massimo Sartori

University of Twente, the Netherlands

Alberto Sensini

University of Bologna, Italy

Lennart Scheys

KU Leuven, Belgium

Selda Sherifova

Graz University of Technology, Austria

Ciaran Simms

Trinity College Dublin, Ireland

Eduardo Soudah

Polytechnic University of Catalonia, Spain

Frans van de Vosse

Eindhoven University of Technology, the Netherlands

Harry Van Lenthe

KU Leuven, Belgium

Hans Van Oosterwyck

KU Leuven, Belgium

Ted Vaughan

National University of Ireland

Mark Thompson

University of Oxford, UK

Antonio Veloso

University of Lisbon, Portugal

Claudio Vergari

ENS d'Arts et Métiers, Paris, France

Marco Viceconti

University of Bologna, Italy

Xiao Yun Xu

Imperial College London, UK

Xuguang Wang


Université Gustave Eiffel, France

Uwe Wolfram

Heriot Watt University, Edinburgh, UK

Feihu Zhao

Swansea University, UK



ESB Membership

General Member Benefits

- Reduced rate at ESB Annual Congresses & endorsed meetings
- · Free subscription to ESB Newsletter
- · Electronic access to a large network of biomechanics specialists through ESB website
- · Reduced rate to various biomechanics-related journals
- Lab listed on the ESB website
- · Access to ESB Facebook and LinkedIn sites
- Job posting through the ESB media (website, Facebook, LinkedIn, Twitter)
- Eligibility to large pool of ESB Awards
- · Eligibility to candidate your Institution for organizing the annual ESB congress

+Additional Student Benefits

- · Detailed information of biomechanics laboratories with ESB members
- Information about possible exchange to another laboratory
- Information about available courses (in biomechanics and other related fields)
- Job opportunities in biomechanics (offer, demand and information) in industry & academia
- Student events at the ESB Congress
- · Access to ESB social media discussion forums on LinkedIn and Facebook
- · List of funding sources
- Eligibility to ESB Student Award and Best Doctoral Thesis, ESB Mobility Award for Young Researchers, and ESB Student Committee

+Additional Corporate Benefits (industrial parties)

- Exclusive access to wide community of top EU scientists and researchers (1300+ ESB members)
- Exclusive right for job advertisement through ESB website, official social networks & ESB events
- Participate in all activities organised by the ESB (ESB Congress, Meetings of the ESB National Chapters,, ...)
- Corporate logo and company link website on the ESB homepage (http://www.esbiomech.org/)
- Submit contents (product news, special offers for ESB, workshops, ...) for Newsletter, YouTube Channel
- · Priority to be a lead sponsor for ESB activities
- · 20% discount for ESB Congress exhibition booth
- Opportunity to make a 10-15 min presentation in a dedicated parallel Corporate session at the ESB Congress
- Opportunity to organise a parallel user or award session at the ESB congress
- Contact person gets Regular Member benefits and can punctually transfer these benefits to any other employee of the company
- · Contact person gets a personal subscription to Journal of Biomechanics

Members from institutions in Low Income Countries can get a 80% fee reduction

Becoming a member with the online tool is easy!

https://esbiomech.org/esb-membership-benefits/online-application-form/

CORPORATE MEMBERS OF THE ESB:























GENERAL INFORMATION



Conference venue

Alfândega Congress Centre

Address: Rua Nova da Alfândega, 4050-430 Porto, Portugal www.ccalfandegaporto.com

Historic building recovered by the Pritzker Prize laureate architect Eduardo Souto de Moura, the unique Alfandega Congress center is located in the heart of Porto, on the quay of the Douro river.

All podium sessions and keynote presentations will take place on the second floor of the Alfandega Congress Centre, while the exhibition, poster sessions, lunch and coffee breaks will be organized on the ground floor level, in the West Ground Floor area.

How to get to the venue

A wide range of public transport options exist close to Alfandega and a large number of hotels and sights are located within walking distance.



From Porto city centre:



Alfandega congress centre is located in central Porto on the banks of the Douro River.



From the Airport





Direct bus 601: from the Airport to the Hospital St. Antonio (550m from the venue), operating between 5h30 and 00h30, (every 30 min), 50 min duration.

Metro

Line E: Airport to Trinidade metro station (city center), change to Sao Bento (historical city center) where most hotels are located. Bus 500 is connecting the Sao Bento station and the Alfandega Congress Center in 5 minutes.



20 minutes, 25€ (from the airport)

Coffee breaks & lunches

Coffee and lunch will be served in the exhibition and poster area – West Ground Floor – according to the time mentioned in the programme.

Conference app

The Conference4me smartphone app provides you with the most comfortable tool for planning your participation at ESB 2022. Browse the complete programme directly from your phone or tablet and create your very own agenda on the fly. The app is available for Android, iOS, and Windows Phone. You can also use the app in order to reach out to other participants and colleagues, view the exhibition list, abstracts and more!

To download the mobile app, please visit: https://conference4me.psnc.pl/download/



Certificates of attendance

All participants will receive a certificate of participation by e-mail after the congress.

Abstract book

The complete Abstract book is available for download in pdf on the conferece website (www.esbiomech2022.org).

Printing companies

Peninsular - Stationery & Printing

(a 11-min walk from the congress venue) Address: R. de Mouzinho da Silveira 67, 4050-416 Porto, Portugal. Mon - Fri 9AM–12:30PM, 14–19PM +351 22 200 5225

Busilis

Address: R. de Ferreira Borges 92, 4050-252 Porto https://busilis.com.pt/ +351 222 080 150 | +351 968 090 481 Mon - Fri 9.30AM - 13PM & 14PM - 19PM

EBS 2022 Congress secretariat: Codan Consulting

The Codan Consulting team will be available onsite to assist with any queries that you might have related to the registration, scientific programme, exhibition and social events.

Student assistants will be available in the meeting rooms and in the poster area.

Exhibition

The exhibition area is located in the West Ground Floor. The exhibition opening hours are:

Monday, 27th June 09:00 – 18:00
 Tuesday, 28th June 09:00 – 18:00
 Wednesday, 29th June 09:00 – 15:30

Internet access

There is free internet access in all areas of the venue. Network: ESB2022guest

Password: ESB2022Porto

Registration information

For registration and collection of congress materials, please visit the registration area located on the ground floor level, near the West Ground floor (exhibition and poster area).

Opening hours

Sunday, 26th June 13:00 – 19:30
 Monday, 27th June 07:15 – 17:00
 Tuesday, 28th June 07:30 – 16:30
 Wednesday, 29th June 07:30 – 16:30

Please note that all registration documents have been prepared for registered participants. When approaching the appropriate registration counter make sure to clearly state your last name (family name) under which you have registered.

Please have your confirmation letter and ID close at hand.

On-Site Registration / Open Payments: These counters are for participants registering and paying their registration fees on-site or with an outstanding payment.

Name badge

The participants are kindly required to wear and display their name badge at all times in order to enter the congress venue.

Payments

All payments made onsite need to be made in cash EUR or by debit/credit card (VISA/Mastercard accepted only).

Taxi companies

Taxis Porto

www.taxisporto.pt +351 918 888 600 +351 220 997 336

Taxis Invicta

www.taxisinvicta.com +351 225 076 400

Uber works very well in Porto.

ESB 2022 SOCIAL AND NETWORKING EVENTS



Student night

26th June 2022 | 19:30



Event open to students exclusively!

Venue: No Mercado restaurant, Market Ferreira Borges, R. da Bolsa 22, Porto

Relaxed networking event, music, Portuguese food... and speed dating student icebreaker game!

How to get to the Student night venue



Welcome reception

27th June 2022 | 19:00



Venue: Alfandega Congress Center, Noble Hall and riverside

Warm welcome to all participants and occasion to catch up with colleagues: gold Portuguese evening sun, drinks and fabulous music by the music group Tuna de Engenharia from the Engineering Faculty of the University of Porto!

Congress dinner

28th June 2022 | 20:00

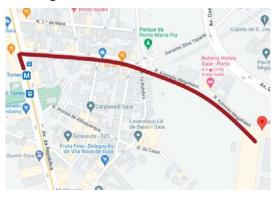


Venue: Real Companhia Velha cellars – Rua Azevedo Magalhães 314, Vila Nova de Gaia, metro: General Torres

Enjoy a networking evening with colleagues and friends in settings that

represent the essence of one's visit to Porto – at the premises of the oldest wine company in Portugal, the Real Companhia Velha.

How to get to the Conference dinner venue



If you have booked Registration including networking or a separate ticket for the Congress dinner, you will receive your dinner ticket at the registration desk. Please make sure to bring the ticket to the Congress dinner.

NETWORKING AND MENTORING EVENTS

Meet the PI

Tuesday | 28th June 2022 | 7:30 – 8:15 West Ground Floor

Would you like to know more about their current research, or what are their next scientific challenges? Don't miss the Meet the PIs mentoring session. On Tuesday 28th of June, have your breakfast with a senior researcher and discuss informally in small groups about research and/or career. The Meet the PI groups will meet in the exhibition and poster area, West Ground Floor. More practical information will be available in the registration area.

Women in Biomechanics with Apero

Monday | 27th June 2022 | 18:00 Infante Hall

The "Women in Biomechanics apero", takes place on Monday 27th June at 6 pm. During this event, you will have the opportunity to hear the testimonies and advice of inspiring women from our field, followed by informal discussions and exchange on initiatives and suggestions that could be launched within the ESB to improve diversity and inclusivity.

Greet Kerckhofs, from UCLouvain and KULeuven, Belgium Marlène Mengoni, from University of Leeds, United Kingdom Barbara Pierscionek, from Anglia Ruskin University, United Kingdom Areti Papastavrou, from Nuremberg Institute of Technology, Germany

ESB 2022 PRE-COURSES



The basics of mechanical characterization of soft biological tissue

Sunday | 26th June 2022 | 13:30 – 15:30 D. Maria Hall

Nele Famaey, Department of Mechanical Engineering, KU Leuven, Belgium

Seyed Ali Elahi, Movement Sciences Department and Department of Mechanical Engineering, KU Leuven, Belgium

Participants will learn the basic principles of three common mechanical tests for soft biological tissue: uniaxial tensile testing, biaxial tensile testing and unconfined compression testing; get insights into the pitfalls and challenges of biological tissue testing; refresh three basic constitutive models for biological soft tissue: neohookean model, transversely isotropic 'Gasser-Ogden-Holzapfel' model, poro-elastic model.



Explainable artificial intelligence methods in biomedical engineering for supporting medical diagnosis

Sunday | 26th June 2022 | 16:00 – 18:00 D. Maria Hall

Angela Lombardi, Physics Department, University of Bari, Italy

In this workshop, we will see the general taxonomy of the most popular XAI algorithms and we will focus on some applied clinical examples. The principal aim is to show how to realize fully interpretable AI models for supporting medical diagnoses.

Ideation Course

Sunday | 26th June 2022 | 10:00 – 12:00 D. Maria Hall

part of the Symposium on Research and Entrepreneurship

This session will be held by Everythink (https://everythink.com/), a design studio from Porto. This course aims to increase the impact of biomechanics on society, stimulating entrepreneurship and raising awareness of the processes of creativity, generation of ideas and value propositions. This pre-course is dedicated to creativity and design thinking, the main objective is for participants to deepen their knowledge in the area and learn about the main tools and best practices to be successful entrepreneurs.

ESB 2022 AWARDS SESSIONS



ESB S.M. Perren Research Award

Tuesday | 28th June 2022 | 16:00-17.00 Archive Hall



The winner of the 2022 ESB S.M. Perren Research Award is Michael Dreyer from the ETH, Zurich (Switzerland) for the manuscript entitled: "Standardized Tibio-Femoral Implant Loads and Kinematics" by MJ. Dreyer, A. Trepczynski, SH.

Hosseini Nasab, I. Kutzner, P. Schütz, B. Weisse, J. Dymke, B. Postolka, P. Moewis, G. Bergmann, GN. Duda, WR. Taylor, P. Damm, and CR. Smith.

Michael Dreyer is originally from Munich, Germany. He did his Bachelor's and Master's degree in mechanical engineering at ETH Zurich, Switzerland. There, he focused on robotics and composite materials. Currently, Michael is pursuing a Ph.D. under the supervision of Prof. William R. Taylor at the Laboratory for Movement Biomechanics at ETH Zurich and in close collaboration with Empa, the Swiss Federal Laboratories for Materials Science and Technology. In his project, Michael investigates the wear of joint implants. The project

aims to develop validated simulation tools for the preclinical prediction of polyethylene wear in implants. This multidisciplinary project involves mechanical testing of materials and implants, finite-element simulation, and retrieval analysis. Outside of research, Michael volunteers as a rhetoric coach and enjoys hiking and skiing in the Swiss Alps.

ESB Clinical Biomechanics Award

Monday | 27th June 2022 | 14:00-15:30 Archive Hall

- Biomechanics index for diabetic foot risk classification,
 J. Menze, T. Rojas, M. A. Zumstein, S. J. Ferguson,
 K. Gerber
- Biomechanical evaluation of diagnostic tests for rotator cuff lesions, R. Rynkevic, C. Soares, L. Hympanova, E. Silva, T. Mascarenhas, P. Martins
- Effect of alendronate on bone fracture toughness in osteogenesis imperfecta, A. Muñoz, A. Carriero
- Application of cog threads for vaginal wall prolapse repair: ex-vivo study, A. Guiotto, G. Bortolami, A. Ciniglio, F. Spolaor, G. Guarneri, A. Avogaro, F. Cibin, F. Silvestri, Z. Sawacha

The four selected finalists will present their work in a dedicated session on Monday, 27th June from 14:00 in Miragaia Hall.



ESB Student Award

The student award session will take place on **Monday**, **27**th **June from 16:00 – 17:00**, in the **Archive Hall**. One prize and three runner up awards will be given to the four finalists:

- Assessing the performance of thrombectomy devices with in silico models (Clinical and translational biomechanics / in silico trials)
 - Sara Bridio, Politecnico di Milano, Italy
- Predicting surgical outcomes across nine corrective techniques for sagittal craniosynostosis (Advance computing for biomechanics)
 - Connor Cross, University College London, United Kingdom
- Angiography-derived wall shear stress topological skeleton variability predicts myocardial infarction (Cardiovascular biomechanics)
 - Maurizio Lodi Rizzini, Politecnico di Torino, Italy
- Biomechanics and mechanobiology of mineralized fibrocartilage at the tendon-bone attachment (Hard tissue biomechanics)
 - Alexandra Tits, University of Liege, Belgium

ESB Poster Award

The ESB Poster Award is given at each ESB Congress with the purpose of raising the quality of poster presentations at the meeting. The selection is made by an ad hoc Poster Award Committee appointed by the ESB Council and chaired by the ESB Awards Committee Chairman.

ESB Travel Awards

The European Society of Biomechanics and the organisers proposed Travel Awards to financially help young researchers to participate at the ESB 2022 Congress. The awards will be presented during the congress dinner.



2022 ESB Best Doctoral Thesis Award

Wednesday | 29th June 2022 | 14:00 – 15:00 Archive Hall

The winner of the 2022 ESB Best Doctoral Thesis Award is Monika Colombo for her thesis entitled "Impact of fluid dynamics and drug transport on restenosis in femoral arteries after endovascular treatment "conducted at the Politecnico di Milano (Milano, Italy) under supervision of Prof. F. Migliavacca (co-advisor: Prof. C. Chiastra). Monika obtained her Master degree in Biomedical Engineering from Politecnico di Milano (2017), specializing in Biomechanics. Following an experience as graduate researcher in cardiovascular biomechanics at the Center for Computational Surgery at the Houston Methodist Research Institute (Texas, USA), she pursued a PhD in Bioengineering (completed in 2021) at Politecnico di Milano, exploring image and computational tools for in-silico analysis and prediction of adverse vascular events. Winning the Rocca Fellowship in 2019, she performed part of her research at the Edelman Lab at the Massachusetts Institute of Technology (Massachusetts, USA), focusing on pharmacokinetics and cell engineering. In 2020, she (virtually) stayed at the James Watt School of Engineering at the University of Glasgow (UK) to exploit drug transport models for cardiovascular applications. Monika is currently a Post-Doc in the deMello group in the Institute for Chemical and Bioengineering (ICB) at ETH Zurich (Switzerland). She creates computational models for real-time detection in immuno-assays for infectious diseases and fabricates microfluidic platform technologies for the investigation of cardiovascular pathologies.



INVITED KEYNOTE SPEAKERS





Ellen Kuhl

Walter B. Reinhold Professor in the School of Engineering and Robert Bosch Chair of Mechanical Engineering at Stanford University

Lecture: Personalized modeling of Alzheimer's disease Monday | 27th June 2022 | 11:45 – 12:30 Archive Hall

Ellen Kuhl is the Walter B. Reinhold Professor in the School of Engineering and Robert Bosch Chair of Mechanical Engineering at Stanford University. She received her PhD from the University of Stuttgart in 2000 and her Habilitation from the University of Kaiserslautern in 2004. Her area of expertise is Living Matter Physics, the design of theoretical and computational models to simulate and predict the behavior of living systems. Ellen has published more than 200 peer-reviewed journal articles and written a textbook on COVID-19; she is an active reviewer for more than 50 journals at the interface of engineering and medicine and an editorial board member of seven international journals in her field. She is a founding member of the Living Heart Project, a translational research initiative to revolutionize cardiovascular science through realistic simulation with 400 participants from research, industry, and medicine from 24 countries. Prof. Kuhl is the current Chair of the US National Committee on Biomechanics and a Member-Elect of the World Council of Biomechanics. She is a Fellow of the American Society of Mechanical Engineers and of the American Institute for Mechanical and Biological Engineering. She received the National Science Foundation Career Award in 2010, was selected as Midwest Mechanics Seminar Speaker in 2014, and received the Humboldt Research Award in 2016 and the ASME Ted Belytschko Applied Mechanics Award in 2021. Ellen is an All American triathlete, a multiple Boston, Chicago, and New York marathon runner, and a Kona Ironman World Championship finisher.



Amir Zadpoor

of Technology (TUDelft)

Professor, Chaired Professor of Biomaterials & Tissue Biomechanics Professor of Orthopedics (Leiden Univ Med Center), Director of the Additive Manufacturing Lab, Delft University

Lecture: Meta-biomaterials
Tuesday | 28th June 2022 | 11:45 – 12:30
Archive Hall

Amir Zadpoor is Antoni van Leeuwenhoek Professor, the Chaired Professor of Biomaterials & Tissue Biomechanics, and the founding director of the Additive Manufacturing Laboratory at Delft University of Technology (TU Delft). At Leiden University Medical Center, he holds another professorial chair in Department of Orthopedics. He specializes in the development of advanced additive manufacturing techniques for the fabrication of metamaterials with unprecedented or rare mechanical, physical, or biological properties. Moreover, he is a world recognized expert in origami and kirigami-based (bio)materials that are made by combining shape-shifting (e.g. self-folding) with additive manufacturing. Developing biomaterials-based approaches for the prevention and treatment of implant-associated infections is an integral of his research where he uses physical forces and nano-scale features to both kill antibiotic-resistant bacteria and modulate the immune response. Prof. Zadpoor has received many awards including an ERC grant, a Vidi personal grant, a Veni personal grant, the Jean Leray scientific achievement award of the European Society of Biomaterials, and the Early Career Award of the Journal of the Mechanical Behavior of Biomedical Materials. He has served on the editorial boards of international journals (e.g., Acta Biomaterialia), on the review panels of funding agencies, and as a member of award committees.



Massimo Sartori

Archive Hall


Director, Neuromechanical Modeling & Engineering Lab University of Twente TechMed Centre, Department of Biomechanical Engineering

Lecture: Modeling the human neuromuscular system across aptio-temporal scales for a new class of movement enhancing technologies

Wednesday | 29th June 2022 | 11:45 – 12:30

Massimo Sartori is Professor and Chair of Neuromechanical Engineering at the University of Twente (Faculty of Engineering Technology, Department of Biomechanical Engineering) where he directs the Neuromechanical Modelling & Engineering Lab. His research focuses on understanding how human movement emerges from the interplay between the nervous system and the musculoskeletal system, both in healthy and impaired individuals. His overarching goal is to translate such knowledge towards the development of novel human-robot interfaces for restoring movement. On these topics Prof. Sartori is directing prestigious personal grants (e.g., European Research Council) as well as consortium-based research projects (e.g., H2020-MSCA-ITN, H2020-RIA-ICT).

Prof. Sartori currently serves as an Associate Editor at the IEEE Transactions on Neural Systems and Rehabilitation Engineering as well as at Frontiers in Neurorobotics and Frontiers in Bionics and Biomimetics. He is a member of scientific societies including: the European Society of Biomechanics, the International Society of Biomechanics, the IEEE Robotics and Automation Society, the IEEE Engineering in Medicine and Biology Society, and the IEEE International Consortium on Rehabilitation Robotics.



PERSPECTIVE TALKS OVERVIEW



BIOMECHANICS OF CRANIOFACIAL GROWTH

Mehran Moazen; University College London, United Kingdom TR02.10: Musculoskeletal biomechanics IV: Methods, Infante Hall, 29 June, 10.15-10.40

C4BIO: COMMUNITY CHALLENGE TOWARDS CONSENSUS ON CHARACTERIZATION OF BIOLOGICAL TISSUE

Nele Famaey; KU Leuven, Belgium

TR06.6: Clinical and translational biomechanics / in silico trials II, Arrabida Hall, 28 June, 10.40-11.05

CELLULAR FORCE EXERTION DURING VASCULAR INVASION: MEASUREMENT AND APPLICATION TO DISEASE

Hans Van Oosterwyck; KU Leuven, Belgium TR04.1: Mechanobiology I: Tools, D. Luis Hall, 27 June, 8.30-8.55

CHALLENGES OF VALIDATING COMPUTATIONAL THROMBOSIS MODELS

Keefe B. Manning; The Pennsylvania State University, United States of America

TR02.6: Cardiovascular biomechanics V: Thrombi and plaques, Infante Hall, June 28, 10.15-10.40

COMPUTATIONAL SIMULATIONS TO UNRAVEL CELL MECHANOTRASDUCTION IN PATHOLOGICAL AND PHYSIOLOCIGAL PROCESSES

Maria José Gómez-Benito; University of Zaragoza, Spain TR06.2: Computational biology I, Arrabida Hall, 27 June, 10.15-10.40

COMPUTER MODELLING AND INVESTIGATIONS OF CAPSULE DYNAMICS IN FLOWS: MEMBRANE VISCOSITY EFFECT

Junfeng Zhang; Laurentian University, Canada TR08.10: Biofluid and transport I, S. Joao Hall, 29 June, 10.15-10.40

DIGITAL TWINS AND COUPLED APPROACHES FOR MANAGEMENT OF TIBIAL PLATEAU FRACTURE

Arnaud Germaneau; Institut Pprime CNRS - Université de Poitiers, France

TR06.9: Impact / injury biomechanics I, Arrabida Hall, 29 June, 8.30-8.55

EMMA4DRIVE - DIGITAL HUMAN TWINS FOR EVALUATING ERGONOMICS AND SAFETY IN NEW MOBILITY SOLUTIONS

Jörg Fehr; University of Stuttgart, Germany
TR07.10: Ergonomics / occupational biomechanics /
rehabilitation I, Miragaia Hall, 29 June, 10.40-11.05

EXPERIMENTAL AND BIOMECHANICAL MODELING INVESTIGATIONS FOR UNDERSTANDING SEATING DISCOMFORT

Xuguang Wang; Université Gustave Eiffel, France TR07.10: Ergonomics / occupational biomechanics / rehabilitation I, Miragaia Hall, 29 June, 10.15-10.40

HARNESSING 3D PRINTING TO OPTIMISE MEDICAL DEVICE INTERACTION WITH SOFT TISSUE

Eoin O'Cearbhaill; University College Dublin, Ireland TR02.2: Implants / orthotics / prosthetics / devices II: 3D Technology, Infante Hall, 27 June, 10.15-10.40

HEMODYNAMICAL STUDY OF A NOVEL PERCUTANEOUS LEFT VENTRICLE ASSIST DEVICE

Idit Avrahami; Ariel University, Israel

TR07.6: Artificial intelligence in biomechanics II, Miragaia Hall, 28 June, 10.15-10.40

IN SILICO TRIALS TO ASSESS THE SAFETY AND EFFICACY OF NEW TREATMENTS FOR MUSCULOSKELETAL DISEASES

Marco Viceconti; Alma Mater Studiorum - University of Bologna, Italy TR06.8: Clinical and translational biomechanics / in silico trials III, Arrabida Hall, 28 June, 17.00-17.25

INDIVIDUALIZED VS. POPULATION-BASED MUSCULOSKELETAL SIMULATION FOR MEDICAL AND PRODUCT ENGINEERING

Jörg Miehling; Friedrich-Alexander-Universität Erlangen-Nürnberg, Germany TR07.12: Ergonomics / occupational biomechanics / rehabilitation II, Miragaia Hall, 29 June, 15.30-15.55

INVESTIGATING THE BIOMECHANICS OF THE SPINE WITH DIGITAL IMAGE CORRELATION (DIC)

Luca Cristofolini; Alma Mater Studiorum - University of Bologna, Italy

TR05.7: Spine biomechanics III, Porto Hall, 28 June, 14.00-14.25

KNEE JOINT FORCES AND CARTILAGE STRESS IN OSTEOARTHRITIS

Vasilios Baltzopoulos; Liverpool John Moores University, United Kingdom

TR07.7: Virtual and augmented reality in biomechanics, Miragaia Hall, 28 June, 14.00-14.25

MECHANOSENSING IN BONE USING FLUID FLOW THROUGH NETWORKS

Richard Weinkamer; Max Planck Institute of Colloids and Interfaces, Germany

TR04.3: Musculoskeletal biomechanics I: Multiple topics, D. Luis Hall, 27 June, 14.00-14.25

MINERALIZED FIBROCARTILAGE AS A HIGHLY TUNABLE TISSUE ALLOWING THE INTEGRATION OF TENDON INTO BONE

Davide Ruffoni; *University of Liege, Belgium* TR03.3: Hard tissue I: Tissue interactions, D. Maria Hall, 27 June, 14.00-14.25

MODELLING BLAST INJURY; FROM CLINICAL DATA TO PATHOPHYSIOLOGY AND PROTECTION

Spyros Masouros; Imperial College London, United Kingdom TR06.10: Impact / injury biomechanics II, Arrabida Hall, 29 June, 10.15-10.40

MODELLING MECHANICAL DEMANDS ARISING FROM CLINICAL REQUIREMENTS FOR FRACTURE FIXATION

Pankaj Pankaj; The University of Edinburgh, United Kingdom TR02.3: Implants / orthotics / prosthetics / devices III: Fracture repair, Infante Hall, 27 June, 14.00-14.25

MULTISCALE BIOMECHANICAL AND STRUCTURAL PROPERTIES OF LUMBAR INTERVERTEBRAL DISCS: MECHANISMS OF INJURY

John J. Costi; Flinders University, Australia TR05.6: Spine biomechanics II, Porto Hall, 28 June, 10.15-10.40

OPPORTUNITIES IN MULTISCALE AND MULTIPHYSICS HUMAN HEART MODELING

Mathias Peirlinck; Delft University of Technology, the Netherlands

TR01.10: Cardiovascular biomechanics VIII: Multiscale computational modeling, Archive Hall, 29 June, 10.15-10.40

PHYLOGENIC AND ONTOGENIC DETERMINANTS OF MECHANOTRANSDUCTION IN THE HUMAN AORTA

Jean-Baptiste Michel; Lorraine University, France TR01.1: Cardiovascular biomechanics I: Developmental biomechanics and mechanobiology, Archive Hall, 27 June, 8.30-8.55

PRESENT AND FUTURE OF COMPUTER-AIDED DIAGNOSIS, PLANNING AND SURGERY

Maria Angeles Perez Anson; University of Zaragoza, Spain TR07.1: Computer aided diagnosis, planning and surgery I, Miragaia Hall, 27 June, 8.30-8.55

QUANTITATIVE FUNCTIONAL ASSESSMENT IN THE SETTING OF ADULT SPINAL DEFORMITY USING 3D MOVEMENT ANALYSIS

Ayman Assi; University of Saint-Joseph, Lebanon TR01.7: Biomechanics of movement and posture: Upper limb and trunk function and posture, Archive Hall, 28 June, 14.00-14.25

REAL WORLD MONITORING OF GAIT: CHALLENGES AND SOLUTIONS FOR A COMPREHENSIVE TECHNICAL VALIDATION

Claudia Mazzà; The University of Sheffield, United Kingdom TR03.1: Biomechanics of movement and posture I: Sensor-based evaluation of movement, D. Maria Hall. 27 June, 8.30-8.55

SKIN - AN ACCESSIBLE WINDOW TO HEALTH

Michael Crichton; Heriot Watt University, United Kingdom TR07.9: Skin biomechanics, Miragaia Hall, 29 June, 8.30-8.55

TAILOR-MADE POLYMERS: AN ADDITIONAL DEGREE OF FREEDOM IN THE TUNING OF MECHANICAL PROPERTIES IN TISSUE MODELING

Gianluca Ciardelli; Politecnico di Torino, Italy TR07.8: Biomaterials II, Miragaia Hall, 28 June, 17.00-17.25

THE BIOMECHANICS OF THE EYE LENS AND ACCOMMODATIVE SYSTEM: CLINICAL OPPORTUNITIES AND BIOMECHANICAL CHALLENGES

Barbara Pierscionek; Anglia Ruskin University, United Kingdom

TR07.3: Ocular biomechanics I, Miragaia Hall, 27 June, 14.00-14.25

TRANSLATIONAL COMPUTATIONAL STUDIES TOWARD PREVENTING POST-TRAUMATIC OSTEOARTHRITIS AFTER JOINT INJURY

Donald D. Anderson; University of Iowa, United States of America

TR06.6: Clinical and translational biomechanics / in silico trials II, Arrabida Hall, 28 June, 10.15-10.40

VISCOSITY AND NONLINEAR ELASTOGRAPHY WILL BECOME THE NEXT GENERATION BIOMARKERS IN CLINICAL DIAGNOSIS

Inas H. Faris; University of Granada, Spain TR04.7: Biomedical imaging II, D. Luis Hall, 28 June, 14.00-14.25

X-RAY BASED 3D HISTOLOGY OF BIOLOGICAL TISSUES

Greet Kerckhofs; UC Louvain, Belgium TR04.6: Biomedical imaging I, D. Luis Hall, 28 June, 10.15-10.40

GUIDELINE FOR PRESENTERS AND CHAIRS

Guidelines for podium presenters

Please check the time and room of your presentation in the daily programme and in the conference app as there might have been some last-minute changes.

All presentations must be prepared and delivered **in English**. All presenters are asked to respect the duration of presentations as follows:

- 12 min. (incl. discussion) for *podium presentations*,
- 25 min. (incl. discussion) for perspective talks,
- **45 min**. (incl. discussion) for *keynote lectures*.

The chairs are requested to stop the presentation after the allotted time has passed.

Technical requirements:

Slide format:

- MS PowerPoint, landscape format (all congress center PC's have **Office 2019**)
- **16:9 HD** presentations (**1080p**)
- films embedded videos in power point for optimal compatibility (do not forget to embed your fonts and to bring your video files separately, as back-up solution)
- the use of personal laptops for presentation is not allowed

Presentations upload:

Central speakers' upload center will be located in the Congress center and technicians will check the presentation with you and upload it to the correct meeting room. Please bring your presentation on USB and **come to upload it at least 2 hours before your session or on the day before**.

If you are presenting in one of the first morning sessions on June 27, you should come to upload your presentation on the day before (June 26) in the afternoon OR directly on June 27 at 7:30 am. No presentations should be uploaded directly in the meeting rooms.

Make sure to **be present in the meeting room at least 10 minutes prior to the start of your session** and let the chairperson know you are there. Please make sure to stay in your session from the beginning on to ensure smooth changes between the individual presentations.

There will be assisting staff in each lecture room if any problems occur.

Guidelines for poster presenters

Due to a high number of submissions, an exceptionally large poster area is planned this year with special time slots dedicated exclusively to poster presentations viewing. Networking and accompanying events will take place in the poster area to allow maximum space for discussions there.

The **poster sessions** are scheduled as follows:

- Poster session 1 6 Monday, 27th June, 13:15 14:00
- Poster session 7 12 Tuesday, 28th June, 13:15 14:00
- Poster session 13 18 Wednesday, 29th June, 13:15 14:00

Presenters are kindly asked to be present by their posters during the indicated session time to present their posters (3 minutes per poster presentation) and answer any questions from the conference delegates.

Set up of posters:

You have to bring your printed paper poster to the venue. The measurements should be approximately A0 Portrait (841 x 1189 mm). The poster should be easily readable from a distance of 2 meters.

Each poster will get a specific number, therefore please make sure to mount your poster on the poster board with the corresponding number. An overview of each poster session will be available in the poster area.

The poster area is located in the exhibition on the ground floor.

Velcro tape will be provided by the organizers, and onsite assistance will be available to help you to display your poster.

Posters should be mounted on Sunday, June 26, between 15:00 and 20:00 or on Monday, June 27, 07:30 - 11:00.

Posters should be removed on Wednesday, June 29, after the afternoon coffee break or right after the closing of the congress (by 17:30). Please note that all posters not dismantled at 17:30 on June 29, will be removed and disposed by the congress staff.

ESB 2022 Chairs Guidelines

The chair of a podium session holds a key position in making the programme run as smoothly as possible.

These guidelines are to help you before, during and after the session you are chairing.

- Please arrive in the room of your session at least 10 minutes before it starts.
- 1 student assistant will be present in the room, preparing name signs, water etc. and making sure that all presentations of the sessions are uploaded.
- All presentations are uploaded via the central uploading centre.
- A technician will make sure in advance that all devices and audio equipment operate as planned. The technician can assist you in any technical question you may have.
- Please remind the speakers of the time limit of their presentation (according to the final ESB 2022 programme).
- Each podium presenter has been informed to prepare a presentation for maximum **12 minutes including Q&A**. The perspective talks have been informed that their presentation should be planned for 25 minutes including Q&A.
- Please prepare some possible questions for the presenters in case no one from the audience will ask a question.
- Discussion: Take charge of the discussion period. Recognize questions from the audience and allow each person who would like to do so to participate in the discussion. Ask the participant to introduce herself/himself and to speak slowly into the microphone.
- Please do not exceed the time assigned for the session. The programme is very tight, and it is important to avoid delays.
- You are kindly asked to switch between presentations by simply announcing the name of the next presenter and the title of the presentation. Due to the tight schedule, there will not be sufficient time for introducing individual lecturers in a more detailed manner.
- If a presentation cannot be given or if a presenter does not appear (no-show), please stick to the original programme and fill out the remaining time with questions or start a discussion.
- Once more, thank you for your contribution to the ESB 2022 Congress.

If you have any questions before, during or after the conference, please contact the ESB 2022 conference secretariat (at the registration desks)



ESB 2022 PROGRAMME OVERVIEW



Sunday, 26th June 2022

10:00 – 12:00	Pre-course: Ideation
13:30 – 15:30	Pre-course: The basics of mechanical characterization of soft biological tissue
16:00 – 18:00	Pre-course: Explainable AI methods in biomedical engineering for supporting medical diagnosis
19:30 – 22:00	ESB 2022 Student evening

	Monday, 27 th June 2022				
	Archive Hall	Infante Hall	D. Maria Hall	D. Luis Hall	
All day	Registration openend				
8:30 – 9:45	TRO1.1 CARDIOVASCULAR BIOMECHANICS I: DEVELOPMENTAL BIOMECHANICS AND MECHANOBIOLOGY Chairs: Selda Sherifova, Stéphane Avril	TRO2.1 IMPLANTS / ORTHOTICS / PROSTHETICS / DEVICES I: CRANIOMAXILLOFACIAL Chairs: Harry van Lenthe, Dennis Janssen	TRO3.1 BIOMECHANICS OF MOVEMENT AND POSTURE I: SENSOR-BASED EVALUATION OF MOVEMENT Chairs: William R. Taylor, Erica Beaucage-Gauvreau	TRO4.1 MECHANOBIOLOGY I: TOOLS Chairs: Hans Van Oosterwyck, Daphne Weihs	
09:45 – 10:15	Coffee break				
10:15 –11:40	TR01.2: CARDIOVASCULAR BIOMECHANICS II: MATERIAL CHARACTERIZATION Chairs: Selda Sherifova, Stéphane Avril	TR02.2 IMPLANTS / ORTHOTICS / PROSTHETICS / DEVICES II: 3D TECHNOLOGY Chairs: Harry van Lenthe, Vasja Plesec	TR03.2 BIOMECHANICS OF MOVEMENT AND POSTURE II: MODELLING AND SIMULATION OF MOVEMENT Chairs: Seyyed Hamed Hosseini Nasab, Lennart Scheys	TRO4.2 MECHANOBIOLOGY II: IN VITRO / IN SILICO Chair: Hans Van Oosterwyck	
11:45 – 12:30	Keynote lecture 1 PERSONALIZED MODELING OF ALZH Chairs: Harry van Lenthe, Joao Manuel R				
12:30 – 13:15	Lunch break				
13:15 – 14:00	Poster session 1 - 6				
14:00 – 15:30	TR01.3 CLINICAL BIOMECHANICS AWARD SSESSION Chairs: Markus Heller, Michele Conti	TR02.3 IMPLANTS / ORTHOTICS / PROSTHETICS / DEVICES III: FRACTURE REPAIR Chairs: Marlène Mengoni, Maikel Timmermans	TR03.3 HARD TISSUE I: TISSUE INTERACTIONS Chairs: Uwe Wolfram, Pia Stefanek	TRO4.3 MUSCULOSKELETAL BIOMECHANICS I: MULTIPLE TOPICS Chairs: Vee San Cheong, Enrico dall'Ara	
15:30 – 16:00	Coffee break				
16:00 – 17:00	ESB Student Award Session Chairs: Markus Heller, Aurelie Carlier				
17:00 – 18:00	TR01.4 CARDIOVASCULAR BIOMECHANICS III: TREATMENT DESIGN & CLINICAL OUTCOME Chairs: Nele Famaey, Mathias Peirlinck	TR02.4 IMPLANTS / ORTHOTICS / PROSTHETICS / DEVICES IV: TOTAL HIP ARTHROPLASTY Chair: Dennis Janssen, Corina Nüesch	TR03.4 PATIENT-SPECIFIC MODELLING I Chair: Sebastian Laporte	TR04.4 MUSCULOSKELETAL BIOMECHANICS II: UPPER LIMB Chairs: Massimo Sartori, Mohamed Irfan Mohamed Refai	
18:00 – 19:00	Women in Biomechanics, Infante Hall				

19:00 – 21:30 Welcome Reception, Noble Hall & Quay

All day
12:30 – 13:15

Porto Hall	Arrabida Hall	Miragaia Hall	S. Joao Hall	
				All day
TR05.1 SOFT TISSUE BIOMECHANICS I Chairs: Maria José Gómez-Benito, José Felix Rodriguez Matas	TR06.1 BIOMATERIALS I	TRO7.1 COMPUTER AIDED DIAGNOSIS, PLANNING AND SURGERY I Chairs: Jérôme Noailly, Miguel Ángel Ariza Gracia	TR08.1 DENTAL BIOMECHANICS Chairs: Christoph Bourauel, Benedikt Sagl	8:30 – 9:45
TR05.2 SOFT TISSUE BIOMECHANICS II Chairs: Dulce Oliveira, José Felix Rodriguez Matas	TRO6.2 COMPUTATIONAL BIOLOGY I Chairs: Maria Angeles Perez Anson, Aurélie Carlier	TR07.2 COMPUTER AIDED DIAGNOSIS, PLANNING AND SURGERY II Chairs: Jérôme Noailly, Miguel Ángel Ariza Gracia	TRO8.2 EXPERIMENTAL BIOMECHANICS I Chairs: Luca Cristofolini, Ingmar Fleps	10:15 –11:40
				11:45 – 12:30
				12:30 – 13:15
TRO5.3 SOFT TISSUE BIOMECHANICS III Chair: José Felix Rodriguez Matas, Maria José Gómez-Benito	TRO6.3 COMPUTATIONAL BIOLOGY II Chairs: Maria Angeles Perez Anson, Aurélie Carlier	TRO7.3 OCULAR BIOMECHANICS I Chairs: Miguel Ángel Ariza Gracia, Philippe Buechler	TR08.3 3D PRINTING IN BIOMEDICINE Chairs: Henrique Amorim Almeida	14:00 – 15:30
				15:30 – 16:00
				16:00 – 17:00
TR05.4 SOFT TISSUE BIOMECHANICS IV Chairs: Dulce Oliveira, Maria José Gómez-Benito	TR06.4 ROUND TABLE ON TECHNOLOGY TRANSFER IN BIOMECHANICS Chair: Jos Vander Sloten Tine Van Lommel, Leuven Research and Development Mrs. Maria Oliveira, Start-up from Portoarea Ir. Patricia Lopes, Materialise NV, Markus Windolf, AO Foundation Wafa Skalli, ParisTech	TRO7.4 OCULAR BIOMECHANICS II Chairs: Miguel Ángel Ariza Gracia, Philippe Buechler	TR08.4 EXPERIMENTAL BIOMECHANICS II Chairs: Luca Cristofolini, Ingmar Fleps	17:00 – 18:00
				18:00 – 19:00
				19:00 – 21:30



Tuesday, 28th June 2022

	Archive Hall	Infante Hall	D. Maria Hall	D. Luis Hall
7:30 – 8:15	Meet the PI - Student breakfast networ	king event		
8:30 – 9:45	TR01.5 IMPLANTS / ORTHOTICS / PROSTHETICS / DEVICES V: TOTAL KNEE ARTHROPLASTY Chairs: William R. Taylor, Corine Post	TRO2.5 CARDIOVASCULAR BIOMECHANICS IV: COMPUTATIONAL METHODS Chairs: Selda Sherifova, Stéphane Avril	TR03.5 PATIENT-SPECIFIC MODELLING II Chairs: Claudio Vergari, Laura Lafuente Gracia	TRO4.5 TISSUE ENGINEERING I Chairs: Gwendolen Reilly, Alberto Sensini
09:45 - 10:15	Cofee break			
10:15 –11:40	TR01.6 IMPLANTS / ORTHOTICS / PROSTHETICS / DEVICES VI: MULTIPLE TOPICS (TOTAL KNEE ARTHROPLASTY, FRACTURE REPAIR) Chair: Bernardo Innocenti	TR02.6 CARDIOVASCULAR BIOMECHANICS V: THROMBI AND PLAQUES Chairs: Selda Sherifova, Stéphane Avril	TR03.6 HARD TISSUE BIOMECHANICS II: BONE TISSUE LEVEL Chairs: Vee San Cheong, Gianluca Tozzi	TR04.6 BIOMEDICAL IMAGING I Chairs: Dieter Pahr, Uwe Wolfram
11:45 – 12:30	Keynote lecture 2 META-BIOMATERIALS, Amir Zadpoor Chairs: David Mitton, Renato Natal Jorge	?		
12:30 – 13:15	Lunch break			
13:15 – 14:00	Poster session 7 - 12			
14:00 – 15:30	TRO1.7 BIOMECHANICS OF MOVEMENT ANDPOSTURE: UPPER LIMB AND TRUNK FUNCTION AND POSTURE Chairs: Lennart Scheys, William R. Taylor	TRO2.7 CARDIOVASCULAR BIOMECHANICS VI: TREATMENT DESIGN AND CLINICAL OUTCOME Chairs: Selda Sherifova, Stéphane Avril	TR03.7 HARD TISSUE BIOMECHANICS III: BONE ORGAN LEVEL Chairs: Helene Follet, Marta Peña Fernández	TRO4.7 BIOMEDICAL IMAGING II Chairs: Dieter Pahr, Inas H Faris
15:30 – 16:00	Coffee break			
16:00 – 17:00	ESB S.M. Perren Research Award STANDARDIZED TIBIO-FEMORAL IMI Chairs: Markus Heller, Harry van Lenthe	PLANT LOADS AND KINEMATICS, Micho	ael J. Dreyer, ETH Zurich	
17:00 – 18:00	TRO1.8 BIOMECHANICS OF MOVEMENT ANDPOSTURE: MOTOR CONTROL IN AGEING AND PATHOLOGY Chairs: William R. Taylor, Lennart Scheys	TRO2.8 CARDIOVASCULAR BIOMECHANICS VII: IMAGE-BASED BIOMECHANICS Chairs: Nele Famaey, Mathias Peirlinck	TR03.8 PATIENT-SPECIFIC MODELLING III Chair: Sebastien Laporte, Lucia Donno	TRO4.8 TISSUE ENGINEERING II Chairs: Gwendolen Reilly, Alberto Sensini
18:00 – 19:00	ESB General Assembly			
20:00 – 23:00	ESB 2022 Congress Dinner Venue: Real Companhia Velha Cellars -	address: Azevedo Magalhaes 314, Via No	va de Gaia. Metro: General Torres	

Porto Hall	Arrabida Hall	Miragaia Hall	S. Joao Hall	
				All day
TR05.5 SPINE BIOMECHANICS I Chairs: Marco Palanca, John Costi	TRO6.5 CLINICAL AND TRANSLATIONAL BIOMECHANICS / IN SILICO TRIALS I Chairs: Richie Gill, Marco Viceconti	TR07.5 ARTIFICIAL INTELLIGENCE IN BIOMECHANICS + ROBOTS IN BIOMECHANICS Chair: Massimo Sartori	TR08.5 RESPIRATORY BIOMECHANICS <i>Chair: Sam Bayat</i>	8:30 – 9:45
TRO5.6 SPINE BIOMECHANICS II Chairs: André P.G. Castro, John Costi	TRO6.6: CLINICAL AND TRANSLATIONAL BIOMECHANICS / IN SILICO TRIALS II Chairs: Richie Gill, Marco Viceconti	TRO7.6 ARTIFICIAL INTELLIGENCE IN BIOMECHANICS II Chairs: Konstantinos Moustakas, Idit Avrahami	TRO8.6 ADVANCE COMPUTING FOR BIOMECHANICS I Chair: Joao Tavares	10:15 –11:40
				11:45 – 12:30
				12:30 – 13:15
TRO5.7 SPINE BIOMECHANICS III Chairs: André P.G. Castro, Marco Palanca	TRO6.7 BIOMECHANICS OF AGEING AND NEUROMUSCULAR CONTROL Chairs: Stephen Ferguson, Annegret Mündermann	TR07.7 VIRTUAL AND AUGMENTED REALITY IN BIOMECHANICS Chairs: Konstantinos Moustakas, Bill Baltzopoulos	TRO8.7 ADVANCE COMPUTING FOR BIOMECHANICS II Chair: Paulo Rui Fernandes	14:00 – 15:30
				15:30 – 16:00
				16:00 – 17:00
TR05.8 ESB CORPORATE MEMBERS SESSION	TRO6.8 CLINICAL AND TRANSLATION AL BIOMECHANICS / IN SILICO TRIALS III Chairs: Richie Gill, Marco Viceconti	TR07.8 BIOMATERIALS II Chair: Hanna Isaksson	TRO8.8 ADVANCE COMPUTING FOR BIOMECHANICS III Chair: Renato Natal	17:00 – 18:00
				18:00 – 19:00
				20:00 – 23:00



Wednesday, 29th June 2022

	Archive Hall	Infante Hall	D. Maria Hall	D. Luis Hall		
8:30 – 9:45	TR01.9 PATIENT-SPECIFIC MODELLING IV Chair: Claudio Vergari	TR02.9 MUSCULOSKELETAL BIOMECHANICS III: HIP, TRUNK, FOOT Chairs: Ilse Jonkers, Erica Beaucage-Gauvreau	TR03.9 IMPLANTS / ORTHOTICS / PROSTHETICS / DEVICES VII: BONE RESPONSE Chair: Peter Zioupos, Federico Andrea Bologna	TR04.9 MECHANOBIOLOGY III: IN SILICO Chair: Hans Van Oosterwyck		
09:45 – 10:15	Cofee break					
10:15 –11:40	TRO1.10 CARDIOVASCULAR BIOMECHANICS VIII: MULTISCALE COMPUTATIONAL MODELING Chairs: Fanette Chassagne, Diego Gallo	TR02.10 MUSCULOSKELETAL BIOMECHANICS IV: METHODS Chairs: Claudia Mazzà, Simon Herger	TR03.10 HARD TISSUE BIOMECHANICS IV: BONE REMODELLING, AND DISEASES Chairs: Enrico Dall'Ara, Alexandra Tits	TR04.10 MECHANOBIOLOGY IV: IN SILICO Chairs: Hans Van Oosterwyck, Daphne Weihs		
11:45 – 12:30	Keynote lecture 3 MODELLING THE HUMAN NEUROMUSCULAR SYSTEM ACROSS SPATIO-TEMPORAL SCALES FOR A NEW CLASS OF MOVEMENT ENHANCING TECHNOLOGIES, Massimo Sartori Chairs: Jérôme Noailly, Paulo Rui Fernandes					
12:30 – 13:15	Lunch break					
13:15 – 14:00	Poster session 13 - 18					
14:00 – 15:00	Best Doctoral Thesis Award Chairs: Markus Heller, Ilse Jonkers					
15:00 – 15:30	Coffee break					
15:30 – 16:45	TR01.12 CARDIOVASCULAR IX: IMAGE-BASED BIOMECHANICS Chairs: Fanette Chassagne, Diego Gallo	TRO2.12 MUSCULOSKELETAL BIOMECHANICS V: KNEE AND OTHERS Chairs: Annegret Mundermann, Claude Fifi Hayford	TR03.12 IMPLANTS / ORTHOTICS / PROSTHETICS / DEVICES VIII: MULTIPLE TOPICS Chairs: Peter Varga, Mauricio Cruz Saldivar	TR04.12 ANIMAL AND PLANT BIOMECHANICS Chairs: Christian Peham, Balázs Gerics		
16:45 – 17:15	ESB 2022 Closing Ceremony					

Porto Hall	Arrabida Hall	Miragaia Hall	S. Joao Hall	
TR05.9 SPORT BIOMECHANICS I Chairs: Hans Kainz, António Prieto Veloso	TR06.9 IMPACT / INJURY BIOMECHANICS I Chairs: David Mitton, Ciaran Simms	TR07.9 SKIN BIOMECHANICS Chairs: Jérôme Molimard, Michael Crichton	TR08.9 INSPIRATIONAL KEY NOTE LECTURE -"HOW TO COMMUNICATE SCIENCE" Chair: Marta Campos Ferreira Joana Lobo Antunes	8:30 – 9:45
TR05.10 SPORT BIOMECHANICS II Chairs: António Prieto Veloso, Joao Paulo Vilas-Boas	TR06.10 IMPACT / INJURY BIOMECHANICS II Chairs: David Mitton, Ciaran Simms	TR07.10 ERGONOMICS / OCCUPATIONAL BIOMECHANICS / REHABILITATION I Chairs: Margit Gföhler, Xuguang Wang	TR08.10 BIOFLUID AND TRANSPORT I Chairs: Frans van de Vosse, Junfeng Zhang	10:15 –11:40
				11:45 – 12:30
				12:30 – 13:15
				13:15 – 14:00
				14:00 – 15:00
				15:00 – 15:30
TRO5.12 SPORT BIOMECHANICS III Chairs: Joao Paulo Vilas-Boas, Hans Kainz	TR06.12 IMPACT / INJURY BIOMECHANICS III Chair: David Mitton	TRO7.12 ERGONOMICS / OCCUPATIONAL BIOMECHANICS / REHABILITATION II Chairs: Margit Gföhler, Xuguang Wang	TR08.12 BIOFLUID AND TRANSPORT II Chairs: Frans van de Vosse, Junfeng Zhang	15:30 – 16:45
				16:45 – 17:15

ESB 2022 DETAILED PROGRAMME



Monday, 27th June 2022

	Archive Hall	Infante Hall	D. Maria Hall	D. Luis Hall
All day	Registration opened			
8:30 – 9:45	TRO1.1 CARDIOVASCULAR BIOMECHANICS I: DEVELOPMENTAL BIOMECHANICS AND MECHANOBIOLOGY Chairs: Selda Sherifova, Stéphane Avril 8:30am - 8:55am PHYLOGENIC AND ONTOGENIC DETERMINANTS OF MECHANOTRANSDUCTION IN THE HUMAN AORTA JB. Michel 8:55am - 9:07am FLUID MECHANICS OF THE ZEBRAFISH EMBRYONIC HEART TRABECULATION A. G. Cairelli, R. W. Chow, J. Vermot, C. H.Yap 9:07am - 9:19am	TRO2.1 IMPLANTS / ORTHOTICS / PROSTHETICS / DEVICES I: CRANIOMAXILLOFACIAL Chairs: Harry van Lenthe, Dennis Janssen 8:30am - 8:42am AN INSTRUMENTED ORTHOSIS PROTOTYPE FOR CRANIAL CORRECTION B. Garate, A. Zabala, A. Elawadly, S. Taylor, O. Jeelani, D. Dunaway, G. James, S. Schievano, A. Borghi 8:42am - 8:54am TOWARDS THE DESIGN OF A NOVEL NITINOL DISTRACTOR FOR CRANIOFACIAL SURGERY L. Zabalza, N. Rodriguez-Florez, D. Silva, O. Jeelani, G. James, S. Silva, S. Silva, S. Silva, S. Silva, S. Silva, S. Si	TRO3.1 BIOMECHANICS OF MOVEMENT AND POSTURE I: SENSOR-BASED EVALUATION OF MOVEMENT Chairs: William R. Taylor, Erica Beaucage-Gauvreau 8:30am - 8:55am REAL WORLD MONITORING OF GAIT: CHALLENGES AND SOLUTIONS FOR A COMPREHENSIVE TECHNICAL VALIDATION C. Mazzà 8:55am - 9:07am VALIDATION OF AN INERTIAL- BASEDGAIT ANALYSIS SYSTEM USING A SIX DEGREES-OF-FREEDOM JOINT SIMULATOR A. Ortigas Vásquez, A. Maas, W. B. Taylor, T. M. Grupp	TRO4.1 MECHANOBIOLOGY I: TOOLS Chairs: Hans Van Oosterwyck, Daphne Weihs 8:30am - 8:55am CELLULAR FORCE EXERTION DURING VASCULAR INVASION: MEASUREMENT AND APPLICATION TO DISEASE H. Van Oosterwyck 8:55am - 9:07am QUANTITATIVE PHASE MICROSCOPY-BASED CELL VISCOELASTICITY MEASUREMENT BY SHEAR STRESS J. Gumulec, T. Vicar, J. Chmelik, J.Navratil, J. Balvan, R. Kolar, L.Chmelikova, V. Cmiel, M. Masarik 9:07am - 9:19am
	FLUID MECHANICS OF FETAL AORTIC VALVULOPLASTY IN FETAL AORTIC STENOSIS AND EVOLVING HLHS H. S. Wong, H. Wiputra, A. Tulzer, G. Tulzer, C. H. Yap 9:19am - 9:31am BIOMECHANICAL MODELLING OF THE AORTA IN ADULT ZEBRAFISH M. Van Impe, M. Stampanoni, P. Sips, J. DeBacker, P. Segers 9:31am - 9:43am	D. Dunaway, J. Ong, S. Schievano, A. Borghi 8:54am - 9:06am A NOVEL METHOD TO MEASURE DISTRACTION FORCES DURING MID- FACE ADVANCEMENT A. Zabala Monasterio, B. Garate Andikoetxea, S. Taylor, J. Ong, D. Dunaway, O. Jeelani, S. Schievano, A. Borghi	W. R. Taylor, T. M. Grupp 9:07am - 9:19am BIOMECHANICS IN THE WILD: VALIDATION OF A WEARABLE KINETIC MEASUREMENT SYSTEM H. Wang, A. Basu, G. Durandau, M. Sartori 9:19am - 9:31am SINGLE IMU BASED OPEN-SOURCE AND LOW-COST GAIT EVENT DETECTION WEARABLE DEVICE	PHOTO-SWITCHABLE BIO- INTERFACES FOR DYNAMIC CELL CULTURES F. Mauro, C. Natale, V. Panzetta, P. A.Netti 9:19am - 9:31am MECHANOREGULATION OF CRISPR/CAS9 MEDIATED BONE CELL REPORTER MICE UNDER CYCLIC MECHANICAL LOADING D. Yilmaz, F. Correia Marques,
	HEMODYNAMICS-DRIVEN AORTIC GROWTH FOR GENETICALLY MODIFIED MICE MODELS M. S. Bazzi, J. E. Wagenseil, V. H. Barocas	9:06am - 9:18am FINITE ELEMENT MODELLING OF A CRANIAL IMPLANT DURING IMPACT R. Alves de Sousa, P. Santos, F. Fernandes 9:18am - 9:30am FINITE ELEMENT MODELLING OF ACOUSTIC EMISSIONS FOR DENTAL IMPLANT MONITORING G. Boron, R. Reuben, U. Wolfram 9:30am - 9:42am ON THE BIOMECHANICS OF RECONSTRUCTED MANDIBLES WITH CAD/CAM FIXATION DEVICES G. Biesso, V. Orassi, C. Janka, C.Rendenbach, S. Checa	9:31am - 9:43am KINEMATIC CHANGES DURING WALKING WITH WHOLE-BODY VIBRATION AND PSYCHOMOTOR TESTING A. P. Moorhead, A. Mazzoleni, A. Goggi, S.Marelli, G. Lorenzini, M. Tarabini	E.Wehrle, G. A. Kuhn, R. Müller
09:45 - 10:15	Coffee break			

Porto Hall	Arrabida Hall	Miragaia Hall	S. Joao Hall	
				All c
TR05.1 SOFT TISSUE BIOMECHANICS I Chairs: Maria José Gómez-Benito, José Felix Rodriguez Matas	TR06.1 BIOMATERIALS I 8:30am - 8:42am BIOREACTOR EVALUTION OF AN	TRO7.1 COMPUTER AIDED DIAGNOSIS, PLANNING AND SURGERY I Chairs: Jérôme Noailly, Miquel Ángel Ariza Gracia	TR08.1 DENTAL BIOMECHANICS Chairs: Christoph Bourauel, Benedikt Sagl	8:30
8:30am - 8:42am FRACTURE TOUGHNESS DETERMINATION OF MUSCLE TISSUE BASED ON AQLV MODEL DERIVED VISCOUS DISSIPATED ENERGY O. J. Aryeetey, M. Frank, A. Lorenz, D. H.Pahr	ANTIBACTERIAL AND OSTEOGENIC SILICON NITRIDE REINFORCED CRYOGEL SYSTEM S. S. Lee, L. Laganenka, X. Du, WD. Hardt, S. J. Ferguson 8:42am - 8:54am	ITIDAC TENTAL AND OSTEOGEMIC ICON NITRIDE REINFORCED YOGEL SYSTEM PRESENT AND FUTURE OF S. Lee, L. Laganenka, X. Du, -D. Hardt, S. J. Ferguson A. A. Berra Asson	8:30am - 8:42am DIFFERENCES IN TMJ LOADING BETWEEN MEDIOTRUSIVE AND LATEROTRUSIVE TOOTH GRINDING B. Sagl, M. Schmid-Schwap, E.Piehslinger, X. Rausch-Fan, I. Stayness	
8:42am - 8:54am MECHANO-STRUCTURAL MATURATION OF THE BONE CALLUS TISSUE UNDER DISTRACTION P. Blázquez-Carmona, J. A. Sanz-Herrera, J.Mora-Macías, J. J. Toscano, J. Morgaz, J.Domínguez, E. Reina-Romo	CORRODED MAGNESIUM-BASED SCAFFOLDS FATIGUE STRAIN ACCUMULATION AND MECHANICAL BEHAVIOUR UNDER CYCLIC LOADING R. Bonithon, S. Davis, M. Morgan, G. Blunn, A. Karali 8:54am - 9:06am MULTISCALE PERFORMANCES OF	8:55am - 9:07am AN INVESTIGATION OF SPARSE 3D POINT CLOUD REGISTRATION COST FUNCTIONS FOR ESTIMATING 3D POSE OF HUMAN BONE D. A. Christie, R. Fluit, G. V. Durandau, M.Sartori, N. J. J. Verdonschot 9:07am - 9:19am	8:42am - 8:54am IMPACT OF SIMULATED TOOTHBRUSHING AND THERMOCYCLING ON SURFACE ROUGHNESS OF CAD/CAM RESIN MATRIX CERAMICS L. Porojan, R. D. Vasiliu, F. R. Toma, S.D. Porojan	
8:54am - 9:06am ADVANTAGES OF ESTIMATING BIOMECHANICAL PROPERTIES OF THE CORNEA USING TORSIONAL WAVE ELASTOGRAPHY I. H Faris, J. Torres, A. Callejas, G. Rus	ELECTROSPUN BIOSTABLE DEVICES FOR TENDON AND LIGAMENT REPLACEMENT A. Sensini, C. Gotti, C. Gualandi, M. V.Ricioppo, G. Marchiori, N. Sancisi, M. Fini,M. L. Focarete, L. Cristofolini, A. Zucchelli	PREDICTION OF GUIDEWIRE INDUCED AORTIC DEFORMATIONS DURING EVAR: FEA AND IN VITRO STUDY si, M. Emendi, KH. Støverud, G. Tangen, H.Ulsaker, S. K. Dahl, V. E. Prot, T. Langø 9:19am - 9:31am IN-SILICO BIOMECHANICAL DESCRIPTORS TO STRATIFY REAL WORLD CASES OF PROXIMAL JUNCTION FAILURE IN SPINE SURGERY M. Rasouligandomani, A. del Arco, F. Pellisé, M. González Ballester, F. Galbusera, J. Noailly OR	8:54am - 9:06am NUMERICAL AND EXPERIMENTAL ASSESSMENT OF MULTIROOTED ROOT ANALOG IMPLANTS M. Aldesoki, L. Keilig, I. Dörsam, C.Bourauel	IROOTED TS Dörsam, NG LINE THODONTIC EMENT Ghoneima, el F SIMPLIFIED SINGLE- JED FIXED JSING FEA
9:06am - 9:18am MECHANICAL MEASUREMENTS FOR CLINICAL ASSESSMENT OF COMPARTMENT SYNDROME C. Tacchella, E. Clutton, Y. Chen, M.Crichton	9:06am - 9:18am DYNAMIC MECHANICAL ANALYSIS OF COLLAGEN FIBRILS AND ELECTROSPUN PLLA NANOFIBERS M. Nalbach, A. Sensini, N. Motoi, M. Rufin, O. Andriotis, A. Zucchelli, G. Schitter, L. Cristofolini, P. Thurner		9:06am - 9:18am THE EFFECT OF TRIMMING LINE GEOMETRY ON FORCE TRANSMISSION BY ORTHODONTIC ALIGNERS (A FINITE ELEMENT STUDY) T. Elshazly, L. Ludger, A. Ghoneima,	
9:18am - 9:30am THE IN-VITRO TEST CONDITIONS INFLUENCE THE BIOMECHANICAL PROPERTIES OF DEGENERATED LATERAL MENISCI L. de Roy, O. Piquet, G. Teixeira, M. Weiske, H. Mayr, M. Seidenstücker, A. Seitz	9:18am - 9:30am NATURE-INSPIRED MEMBRANES FOR ARTIFICIAL RESPIRATION — PRODUCTION OF MICRO-STRUCTURED POLYMER HOLLOW FIBERS M. Pekovits, P. Ecker, F. Imran, J. A.Kalarus, M. Harasek, M. Gföhler		M.Abuzayda, C. Bourauel 9:18am - 9:30am DESIGN EVALUATION OF SIMPLIFIED CERAMIC CANTILEVER SINGLE- RETAINER RESIN-BONDED FIXED DENTAL PROSTHESES USING FEA N. Hjort, P. Boitelle, I. Sailer, JP. Attal,	
9:30am - 9:42am TISSUE INTERNAL STRAINS COMPUTED BY A FINITE ELEMENT MODEL OF THE HUMAN HEEL ANDMEASURED FROM MR IMAGES A. Trebbi , M. Bailet, A. Perrier, Y. Payan	9:30am - 9:42am NANOFIBRE CAPPED MELT ELECTROWRITTEN GRID STRUCTURES MIMICKING THE ARCHITECTURE OF ARTICULAR SURFACES M. Santschi, L. Bienz, M. Leunig, S. Ferguson		A. Benoit 9:30am - 9:42am EFFICENCY AND LEARNABILITY OF MAGNETIC MALLET AS A RETRIEVAL TOOL FOR DENTAL CROWNS: A PRELIMINARY STUDY A. T. Lugas, G. Caraceni, G. Schierano, A. L. Audenino, D. Baldi, C. Bignardi, M. Terzini	

Monday, 27th June 2022

	Archive Hall	Infante Hall	D. Maria Hall	D. Luis Hall
10:15 –11:40	TRO1.2: CARDIOVASCULAR BIOMECHANICS II: MATERIAL CHARACTERIZATION Chairs: Selda Sherifova, Stéphane Avril	TR02.2 IMPLANTS / ORTHOTICS / PROSTHETICS / DEVICES II: 3D TECHNOLOGY	TRO3.2 BIOMECHANICS OF MOVEMENT AND POSTURE II: MODELLING AND SIMULATION OF MOVEMENT	TRO4.2 MECHANOBIOLOGY II: IN VITRO / IN SILICO Chair: Hans Van Oosterwyck
	10:15am - 10:27am AORTIC MEDIA UNDER RADIAL TENSION: GLOBAL AND LOCAL EFFECTS OF RELAXATION S. Sherifova, S. Avril, G. A. Holzapfel	Chairs: Harry van Lenthe, Vasja Plesec 10:15am - 10:40am HARNESSING 3D PRINTING TO OPTIMISE MEDICAL DEVICE INTERACTION WITH SOFT TISSUE	Chairs: Seyyed Hamed Hosseini Nasab, Lennart Scheys 10:15am - 10:27am PATELLAR TENDON LOADING AND STIFFNESS DERIVED FROM IN VIVO	10:15am - 10:27am MECHANOBIOLOGY-BASED RAPID DIAGNOSIS AND EARLY PROGNOSIS OF METASTATIC RISK IN CANCER <i>D. Weihs</i>
	10:27am - 10:39am CHARACTERISING DISSECTION IN AORTIC TISSUE: EFFECT OF LOCATION AND DISSECTED LAYER I. Ríos-Ruiz, M. Á. Martínez, E. Peña	E. O'Cearbhaill 10:40am - 10:52am 3D PRINTED SOFT METAMATERIAL FORCE SENSORS FOR GAIT MONITORING USING TPU-GRAPHENE COMPOSITES	LOADS AND KINEMATICS P. F. Kneifel, P. Moewis, P. Damm, P. Schutz, J. Dymke, W. R. Taylor, G. N. Duda, A. Trepczynski 10:27am - 10:39am THE EFFECT OF FOOT ORIENTATION	10:27am - 10:39am NANOMECHANICAL SIGNATURE OF FIBROSARCOMA: FROM SINGLE CELLS TO TISSUE LEVEL A. Stylianou, K. Polemidiotou, F. Mpekris, T. Stylianopoulos
	10:39am - 10:51am GLOBAL AND LOCAL STIFFENING OF HUMAN THORACIC AORTAS UNDERGOING TEVAR IN VITRO: A MOCK-LOOP STUDY E. Agrafiotis, G. Sommer, C. Mayer, M. Grabenwöger, P. Regitnig, 1. Sanz-Pena, N. Rubio Carrero, H. Xu, M. Hopkins 10:52am - 11:04am AN EXPERIMENTAL AND COMPUTATIONAL STUDY ON A PATIENT SPECIFIC 3D PRINTED 10:39am - 10:51am CAN WALKING SPEED BE ACCURATELY	10:39am - 10:51am EXPERIMENTAL INVESTIGATION OF TROPOCOLLAGEN MECHANCIS A. Rohatschek, P. Steinbauer, S.Baudis, P. Thurner		
H. Mächler, G. A.Holzapfel 10:51am - 11:03am LOCAL RUPTURE ANALYSIS OF ATHEROSCLEROTIC HUMAN CAI PLAQUES BY STRUCTURAL IMA DIC AND UNIAXIAL TESTING	H. Mächler, G. A. Holzapfel 10:51am - 11:03am LOCAL RUPTURE ANALYSIS OF ATHEROSCLEROTIC HUMAN CAROTID PLAQUES BY STRUCTURAL IMAGING,	TI6AL4V HEMIPELVIS PROSTHESIS L. Ciriello, F. Danielli, R. Verga, F. Alemani, M. Cicero, J. F. M. Rodriguez, G. Pennati, L.La Barbera 11:04am - 11:16am CAN 3D-PRINTED VORONOI STRUCTURES REDUCE FRICTION IN ORTHOPAEDIC IMPLANTS? C. Hou, I. Nemes-Károly, L. Pastrav, B. Vrancken, G. Kocsis, K. Denis,	ESTIMATED USING A MARKER-BASED GAIT EVENT DETECTION METHOD? T. Bonci, F. Salis, K. Scott, L. Alcock, C.Becker, A. Cereatti, E. Gazit, C. Hansen, J.Hausdorff, W. Maetzler, P. Luca, L.Rochester, B. Sharrack,	10:51am - 11:03am THEORETICAL AND EXPERIMENTAL MODELLING OF CELL AND TUMOUR GROWTH B. Huxford, V. Kumar, L. McNamara, E.McEvoy
	S. Guvenir Torun, P. de Miguel Munoz, H.Crielaard, H. J. Verhagen, A. van der Lugt, G. J. Kremers, A. C. Akyildiz		I. Vogiatzis, C.Mazzà 10:51am - 11:03am ASSESSING THE IMPACT OF A REHABILITATION TREATMENT WITH EXOSKELETON IN PD: A	11:03am - 11:15am COMBINED EXPERIMENTAL AND COMPUTATIONAL STUDY OF TENSIONAL HOMEOSTASIS IN CELL- SEEDED TISSUE-EQUIVALENTS
	11:03am - 11:15am MECHANICAL CHARACTERIZATION OF PASSIVE MYOCARDIAL TISSUE PROPERTIES IN HEALTHY AND INFARCTED PORCINE HEARTS N. Laita, M. Á. Martínez, M. Doblaré, E. Peña 11:15am - 11:27am	11:16am - 11:28am ADDITIVELY MANUFACTURED MICROLATTICE STRUCTURES FOR AN INNOVATIVE INTERVERTEBRAL DEVICE F. Distefano, G. Epasto, E. Guglielmino, R.Mineo	MUSCULOSKELETAL MODELLING APPROACH M. Romanato, F. Fichera, F. Spolaor, D.Volpe, Z. Sawacha	D. Paukner, J. F. Eichinger, J. D.Humphrey, C. J. Cyron 11:15am - 11:27am
			11:03am - 11:15am A QUALITY CHECK TO ENABLE RELIABLE MULTICENTRIC STEREOPHOTOGRAMMETRIC DATA	CREEP BEHAVIOR OF INDIVIDUAL COLLAGEN FIBRILS IN TENSION IS DEPENDENT ON CROSS-LINKING M. Nalbach, N. Motoi, M. Rufin, O.Andriotis, G. Schitter, P. Thurner
	NON-HOMOGENEOUS GEOMETRICAL INFLUENCE ON RING-OPENING STRESS RECONSTRUCTION A. Utrera, M. Inostroza, E. Rivera, D. Celentano, C. Garcia-Herrera		COLLECTION K. Scott, T. Bonci, L. Alcock, C. Hansen, L.Schwickert, E. Gazit, A. Cereatti, C. Mazzà	11:27am - 11:39am PERFORMANCE OF LINEAR AND NONLINEAR APPROACHES IN TRACTION FORCE MICROSCOPY FOR
	11:27am - 11:39am INVESTIGATING LOCAL PROPERTIES OF ATHEROSCLEROTIC PLAQUE CAPS USING A TISSUE-ENGINEERED	OPERTIES AQUE CAPS	11:15am - 11:27am MUSCLE CONTRIBUTIONS TO CENTER OF MASS ACCELERATION IN SIMULATED CROUCH GAIT BY HEALTHY CHILDREN	COLLAGEN HYDROGELS A. Apolinar-Fernández, J. Barrasa-Fano, M. Cóndor, H. Van Oosterwyck, J.A. Sanz-Herrera
	MODEL H. Crielaard , T. B. Wissing, S. GuvenirTorun, P. de Miguel, R. M. Hengst, G.Kremers, F. J. H. Gijsen, K. van der Heiden, A. C. Akyildiz		C. Cardadeiro, F. João, R. Mateus, A. P.Veloso 11:27am - 11:39am PROPRIOCEPTION, MUSCLE ACTIVITY AND TIBIAL TRANSLATION DURING HEEL STRIKE IN RUNNING: ROLE OF ACL SURGERY TYPE L. Bühl, N. Bleichner, C. Nüesch, S. Müller, G. Pagenstert, C. Egloff,	

A. Mündermann

Porto Hall	Arrabida Hall	Miragaia Hall	S. Joao Hall		
TR05.2 SOFT TISSUE BIOMECHANICS II Chairs: Dulce Oliveira, José Felix Rodriguez Matas	TR06.2 COMPUTATIONAL BIOLOGY I Chairs: Maria Angeles Perez Anson, Aurélie Carlier	TR07.2 COMPUTER AIDED DIAGNOSIS, PLANNING AND SURGERY II Chairs: Jérôme Noailly,	TR08.2 EXPERIMENTAL BIOMECHANICS I Chairs: Luca Cristofolini, Ingmar Fleps 10:15am - 10:27am	10:15 –11:4	
10:15am - 10:27am INTER-DONOR VARIABILITY IN THE TENSILE AND COMPRESSIVE BEHAVIOUR OF IN VITRO HUMAN THROMBI R. Cahalane, J. de Vries, M. de Maat, K. vanGaalen, H. van Beusekom,	10:15am - 10:40am COMPUTATIONAL SIMULATIONS TO UNRAVEL CELL MECHANOTRASDUCTION IN PATHOLOGICAL AND PHYSIOLOCIGAL PROCESSES M. I. Gómez-Renito	Miguel Ángel Ariza Gracia 10:15am - 10:27am A NUMERICAL STUDY OF THE IMPACT ON GRAFT LONGEVITY FROM CORONARY ARTERY BYPASS GRAFTS' BULK-BODY GEOMETRY C. J. Briaht, A. Deyranlou, S. Grant,	DIGESTION OF COLLAGEN FIBRILS TROUGH MMP-1: LIVE TRACKING OF MECHANICS THROUGH NANOINDENTATION M. Rufin, S. Jaritz, G. J. Schütz, P. J.Thurner, O. G. Andriotis		
A. van der Lugt, A. Akyildiz, F. Gijsen 10:27am - 10:39am A BAYESIAN CONSTITUTIVE MODEL SELECTION FRAMEWORK FOR BIAXIAL MECHANICAL TESTING OF PLANAR SOFT TISSUES:	10:40am - 10:52am MODELLING THE MECHANO- INFLAMMATORY REGULATION OF CHONDROCYTE IN EARLY OSTEOARTHRITIS	A.Keshmiri 10:27am - 10:39am TOLERANCE ANGLE DETERMINATION FOR PEDICULAR SCEW INSERTION L. Leblond, Y. Godio-Raboutet, Y. Glard, M.Evin	10:27am - 10:39am EXPERIMENTAL VALIDATION OF A MECHANISTIC MODEL OF THE BERLIN HEART EXCOR USING A MOCK CIRCULATION LOOP V. Yuan, L. Rompani, F. De Gaetano, M.L. Costantino		
APPLICATION TO PORCINE AORTIC VALVES A. AGGARWAL, L. T. Hudson, D. W. Laurence, CH. Lee, S. Pant 10:39am - 10:51am MECHANICAL PROPERTIES OF	J. Noailly 10:52am - 11:04am A NOVEL TOP-DOWN NETWORK MODELLING APPROACH TO ESTIMATE CELL ACTIVITY IN	10:39am - 10:51am A WEB PLATFORM FOR DATA-DRIVEN REAL-TIME MODELING AND VISUALIZING CARDIOVASCULAR PROBLEMS	10:39am - 10:51am REPRODUCIBLE GENERATION OF PREDEFINED TIBIA FRACTURES K. Wickert, M. Roland, A. Andres, S.Diebels		
PLANTAR TISSUES: A COUPLED EXPERIMENTAL AND NUMERICAL APPROACH S. Pettenuzzo, A. Berardo, E. Belluzzi, A.Pozzuoli, P. Ruggieri, R. Boscolo Berto, R.De Caro, E. L. Carniel, C. G. Fontanella 10:51am - 11:03am	L. Baumgartner, M. Á. González Ballester, J. Noailly 11:04am - 11:16am IN SILICO ANALYSIS OF THE INFLUENCE OF THE SUBSTRATE STIFFNESS ON THE EVOLUTION OF 3D CULTURES OF GLIOBLASTOMA M. Pérez-Aliacar, L. Palos, C. Bayona, J. Ayensa-Jiménez, I. Ochoa, M. Doblaré 11:16am - 11:28am SIMULATION OF PIEZOELECTRIC SCAFFOLD FOR BONE REGENERATION V. Badali, M. Mohammadkhah, S. Checa, M.M.Zehn 11:28am - 11:40am CELLULAR SENESCENCE IN A MECHANOBIOLOGICAL MODEL OF LONGITUDINAL BONE GROWTH OF THE FEMUR A. Lipphaus, A. Wegener-Panzer, RB.Tröbs, U. Witzel	L. Baumgartner, M. Á. González Ballester, J. Noailly 11:04am - 11:16am IN SILICO ANALYSIS OF THE INFLUENCE OF THE SUBSTRATE STIFFNESS ON THE EVOLUTION OF 3D CULTURES OF GLIOBLASTOMA M. Conti, G. Rozza, F. Auricchio 10:51am - 11:03am A BONE-REMODELING DRIVEN NUMERICAL FRAMEWORK FOR F PROSTHESIS DESIGN F. Rotini, S. Marconi, G. Alaimo 11:03am - 11:15am	M. Conti, G.Rozza, F. Auricchio 10:51am - 11:03am A BONE-REMODELING DRIVEN NUMERICAL FRAMEWORK FOR HIP PROSTHESIS DESIGN	10:51am - 11:03am HOW DOES KINEMATIC ALIGNMENT INFLUENCE FEMOROTIBIAL KINEMATICS IN MEDIAL STABILISED TKA COMPARED TO MECHANICAL ALIGNMENT? L. Bauer, M. Woiczinski, C.Thorwächter, P. Müller, B. Holzapfel,	
OPTIMIZATION OF SINGLE-SIDED NMR AND INDENTATION PROTOCOLS IN EVALUATING CARTILAGE STRUCTURE AND MECHANICS M. Berni, C. Golini, C. Testa, N. F. Lopomo, L. Brizi, M. Baleani		EVALUATION OF PHARMACOLOGICAL TREATMENTS FOR OSTEOPOROSIS USING DXA-BASED 3D FINITE ELEMENT MODELS C. Ruiz Wills, M. Qasim, R. Winzenrieth, S.Di Gregorio, L. Del Río, L. Humbert, J.Noailly	T.Niethammer, JM. Simon 11:03am - 11:15am DESIGN OF BIOMECHANICAL TESTING DEVICE FOR THE PELVIS INCLUDING GAIT MUSCLE FORCES A. Soliman, PL. Ricci, S. Kedziora, J.Kelm, T. Gerich, S. Maas		
11:03am - 11:15am STRUCTURAL MECHANISMS IN SOFT FIBROUS TISSUES: LESSONS FROM BIOMIMETICS <i>M. Sharabi</i>		11:15am - 11:27am INFLUENCE OF PLATE DESIGN ON SUBCONDYLAR FRACTURE FIXATION: A COMPARATIVE FINITE ELEMENT ANALYSIS	11:15am - 11:27am DEVELOPMENT OF A PHYSICAL TWIN FOR CARDIOVASCULAR LIFE- SUPPORT DEVICES ANALYSIS AND COMPARISON		
11:15am - 11:27am VISCOELASTIC PROPERTIES OF TUMOUR TISSUE: RELATION WITH STRUCTURE AND COMPOSITION A. Levillain, C. B. Confavreux, M.Decaussin-Petrucci, E. Durieux, P. Paparel, K. Le-Bail Carval, L. Maillard,		A. Gupta, A. Dutta, K. Mukherjee 11:27am - 11:39am LEFT VENTRICULAR ASSIST DEVICE SURGICAL OPTIMISATION USING COMPUTATIONAL FLUID DYNAMICS G. B. López-	E. Vignali, E. Gasparotti, F. Bardi, S.Prizio, D. Haxhiademi, P. Del Sarto, S.Celi 11:27am - 11:39am MECHANICAL PERFORMANCE OF HYBRID FIBROUS STRUCTURES FOR		
F. Bermond,D. Mitton, H. Follet 11:27am - 11:39am UNIAXIAL TENSILE TESTS ON HUMAN			TENDON REPAIR T. Peixoto, M. A.		

FASCIA LATA: STRESS RELAXATION AND FAILURE PHENOMENA FROM

L. Bonaldi, C. G. Fontanella, C. Stecco,

FROZEN CADAVERS

A.Berardo



Monday, 27th June 2022

	Archive Hall	Infante Hall	D. Maria Hall	D. Luis Hall		
11:45 – 12:30	Keynote lecture 1 PERSONALIZED MODELING OF ALZHEIMER'S DISEASE, Ellen Kuhl Chairs: Harry van Lenthe, Joao Manuel R.S. Tavares					
12:30 – 13:15	Lunch break					
13:15 – 14:00	Poster sessions: PS1 - PS6					
14:00 – 15:30	TR01.3	TR02.3	TR03.3	TR04.3		
	CLINICAL BIOMECHANICS AWARDS SESSION Chairs: Markus Heller, Michelle Conti	IMPLANTS / ORTHOTICS / PROSTHETICS / DEVICES III: FRACTURE REPAIR	HARD TISSUE I: TISSUE INTERACTIONS Chairs: Uwe Wolfram, Pia Stefanek	MUSCULOSKELETAL BIOMECHANICS I: MULTIPLE TOPICS		
	2:00pm - 2:12pm BIOMECHANICS INDEX FOR DIABETIC FOOT RISK CLASSIFICATION A. Guiotto, G. Bortolami, A. Ciniglio, F.Spolaor, G. Guarneri, A. Avogaro,	Chair: Marlène Mengoni, Maikel Timmermans	2:00pm - 2:25pm MINERALIZED FIBROCARTILAGE AS A	Chairs: Vee San Cheong, Enrico Dall'Ara 2:00pm - 2:25pm		
		2:00pm - 2:25pm MODELLING MECHANICAL DEMANDS ARISING FROM CLINICAL REOUIREMENTS FOR FRACTURE	HIGHLY TUNABLE TISSUE ALLOWING THE INTEGRATION OF TENDON INTO BONE	MECHANOSENSING IN BONE USING FLUID FLOW THROUGH NETWORKS R. Weinkamer		
	F. Cibin,F. Silvestri, Z. Sawacha 2:12pm - 2:24pm BIOMECHANICAL EVALUATION OF DIAGNOSTIC TESTS FOR ROTATOR CUFF LESIONS	FIXATION P. Pankaj 2:25pm - 2:37pm LIGHT-CURABLE FIXATION	D. Ruffoni 2:25pm - 2:37pm COLD-WATER CORALS RETAIN OUTSTANDING TISSUE STRENGTH BUT LOSE TISSUE STIFFNESS IN ACIDIFIED WATERS U. Wolfram, M. Peña Fernández, S.McPhee, E. Smith, R. Beck, J. Shephard, M.Roberts, S. Hennige 2:37pm - 2:49pm DEGREE OF MINERALIZATION AND MINERALIZED COLLAGEN FIBRE ORIENTATION PREDICTS THE ELASTIC	2:25pm - 2:37pm A REPRESENTATIVE VOLUME ELEMENT FOR BONE EXTRACELLULAR MATRIX E. Alizadeh, D. Casari, J. Michler,		
	J. Menze , T. Rojas, M. A. Zumstein, S. J.Ferguson, K. Gerber	COMPARABLE WITH PLATES IN TORSION		J.Schwiedrzik, P. Zysset 2:37pm - 2:49pm		
	2:24pm - 2:36pm EFFECT OF ALENDRONATE ON BONE FRACTURE TOUGHNESS IN OSTEOGENESIS IMPERFECTA A. Muñoz, A. Carriero 2:36pm - 2:48pm APPLICATION OF COG THREADS FOR VAGINAL WALL PROLAPSE REPAIR: EX-VIVO STUDY R. Rynkevic, C. Soares, L. Hympanova, E. Silva, T. Mascarenhas, P. Martins	P. Schwarzenberg, T. Colding-Rasmussen, D. J. Hutchinson, D. Mischler, P.Horstmann, M. Moerk Peterson, M.Malkock, C. Wong, P. Varga 2:37pm - 2:49pm ARTICULAR CONTACT VS. EMBEDDING: THE EFFECT OF BOUNDARY CONDITIONS ON VOLAR PLATE FIXATION AT THE DISTAL RADIUS L. Berger, D. H. Pahr, A. Synek		TEMPORAL CHANGES IN THE BONE MICROENVIRONMENT PRIOR TO AN FOLLOWING OVERT BREAST-CANCEROSETOLYSIS A. S. Verbruggen, R. M. Dwyer,		
			MODULUS OF BONE IN OSTEOGENESIS IMPERFECTA M. Indermaur, T. Kochetkova, D. Casari, B.Willie, J. Michler, J. Schwiedrzik, P. Zysset	2:49pm - 3:01pm TOWARDS AN IN SILICO BIOREGULATORY MODEL OF OSTEOGENESIS AND SPROUTING ANGIOGENESIS IN 3D		
		2:49pm - 3:01pm AFFORDABLE SOLUTION FOR LOW AND MIDDLE-INCOME COUNTRIES: UNILATERAL EXTERNAL FIXATOR M. Saeidi, S. Barnes, M. Berthaume,	2:49pm - 3:01pm THERMAL ACTIVATION ANALYSIS OF HYDRATED LAMELLAR OVINE BONE C. R. P. Peruzzi, T. Kochetkova, S. Remund, B. Neuenschwander,	L. Lafuente-Gracia, M. Barzegari, L.Geris 3:01pm - 3:13pm ALTERED MECHANICAL LOADING IN		
		S. RHolthof, A. M.J Bull, J. Jeffers 3:01pm - 3:13pm BIOMECHANICAL ANALYSIS OF HELICAL VERSUS STRAIGHT PLATING OF PROXIMAL THIRD HUMERAL SHAFT FRACTURES 1. Zderic, T. Pastor, K. van Knegsel, BC.Link, F. J. Beeres, F. Migliorini, R. Babst, S.Nebelung, B. Ganse, C. Schoeneberg, B. Gueorguiev, M. Knobe	J. Michler, J.Schwiedrzik 3:01pm - 3:13pm MINERAL CONTENT AND	AMPUTEES RESULTS IN MILD SIGNS OF KNEE DEGENERATION 8 YEARS POST TRAUMA		
			BIOMECHANICAL PROPERTIES OF FIBROLAMELLAR BONE A. Cantamessa, P. Muraro, Y. Delaunois, P.Compère, S. Blouin, M. A Hartmann, D.Ruffoni	F. P. Behan, A. N. Bennett, A. M. J. Bull 3:13pm - 3:25pm FATIGUE ANALYSIS USING ELECTROMYOGRAPHY DRIVEN MUSCULOSKELETAL TRUNK MODELS M. I. Mohamed Refai, H. Wang,		
			3:13pm - 3:25pm OPTIMISING METHODS OF MODELLING OSTEOCHONDRAL GRAFTS IN HUMAN TIBIOFEMORAL JOINTS G. A. Day, A. C Jones, M. Mengoni, R. KWilcox	A. Moya-Esteban, M. Sartori		

٠.		_,		C.L.	0. 0.0.		
	26	-29	JUNI	2022	, PORTO	, PORTU	GAL

Porto Hall	Arrabida Hall	Miragaia Hall	S. Joao Hall	
				11:45 – 12:3
				12:30 – 13:1
				12.30 - 13.1
TR05.3 SOFT TISSUE BIOMECHANICS III	TR06.3 COMPUTATIONAL BIOLOGY II	TR07.3 OCULAR BIOMECHANICS I	TR08.3 3D PRINTING IN BIOMEDICINE	14:00 – 15:3
Chairs: José Felix Rodriguez Matas,	Chairs: Maria Angeles Perez Anson,	Chairs: Miguel Ángel Ariza Gracia,	Chairs: Henrique Amorim Almeida	
Maria José Gómez-Benito	Aurélie Carlier	Philippe Buechler	2:00pm - 2:12pm	
2:00pm - 2:12pm	2:00pm - 2:12pm	2:00pm - 2:25pm	MECHANICAL PROPERTIES OF 3D- PRINTED GLASS-CERAMIC SCAFFOLDS ASSESSED THROUGH MICRO-CT-BASED FINITE ELEMENT MODELS L. D'Andrea, F. Baino, E. Verné,	
HIGH FIDELITY SIMULATION OF CEREBRAL ANEURYSM WITH FLOW-	COMPUTATIONAL EVIDENCE FOR A MULTI-LAYER CROSSTALK BETWEEN	THE BIOMECHANICS OF THE EYE LENS AND ACCOMMODATIVE		
DIVERTER	CADHERIN-11 AND PDGFR	SYSTEM: CLINICAL OPPORTUNITIES		
E. Hachem	SIGNALING Z. Karagöz , F. Passanha, L. Robeerst,	AND BIOMECHANICAL CHALLENGES B. Pierscionek , K. Wang		
2:12pm - 2:24pm A COMPUTATIONAL METHODOLOGY	M.van Griensven, V. L. S. LaPointe,	2:25pm - 2:37pm	D.Gastaldi, P. Vena	
FOR STUDYING THE MURINE BLOOD-	A. Carlier	TISSUE BIOMECHANICS AND	2:12pm - 2:24pm	
BRAIN BARRIER HEMODYNAMICS	2:12pm - 2:24pm	PARAMETER IDENTIFICATION OF EX VIVO PORCINE CORNEAL TISSUE	3D BIOPRINTING OF ECM-BASED MULTI- LAYERED SEGMENTS OF TUBULAR CONSTRUCTS F. Potere, G. A. Croci, P. Petrini,	
S. Mañosas, A. Sanz, C. Ederra, A. Urbiola,E. Rojas de Miguel, A. Ostiz, I.	UNRAVELLING THE IMPACT OF PRENATAL MUSCLE FORCES ON THE DYNAMIC CELL BEHAVIOURS DRIVING JOINT GROWTH IN MICE J. Godivier, Y. Huang, A. J. Bodey, C. L.Hammond, H. Isaksson, N. C. Nowlan 2:24pm - 2:36pm AGENT-BASED SIMULATIONS OF BONE REMODELLING INCLUDING OSTEOMORPHS PREDICT RAPID BONE LOSS POST DENOSUMAB C. Ledoux, D. Boaretti, J. J. Kendall,	M. H. Nambiar, L. Liechti, F. Mueller,		
Cortés, N.Ramírez, C. Ortiz de		W.Bernau, T. G. Seiler, P. Büchler		
Solórzano, A.Villanueva, M. Malve		2:37pm - 2:49pm	F.Boschetti, S. Mantero	
2:24pm - 2:36pm HOW MACROSCOPIC TISSUE DEFORMATION AFFECTS THE BRAIN'S		A MECHANICAL MODEL OF EXUDATIVE MACULAR OEDEMA	2:24pm - 2:36pm DESIGN AND FUNCTIONAL	
		A. Ruffini, M. Dvoriashyna, R. Repetto	EVALUATION OF A 3D PRINTABLE CUSTOM PROSTHESIS FOR TALUS REPLACEMENT F. Danielli, F. Berti, L. La Barbera, A.Nespoli, C. G. Fontanella, S.Pettenuzzo, T. Villa, L. Petrini 2:36pm - 2:48pm MATRIGEL COAXIAL BIOPRINTING FOR IN VITRO CANCER MODELS P. DE STEFANO, E. BIANCHI, M.BASHA, R. BIANCHI, G. DUBINI	
MICROSTRUCTURE		2:49pm - 3:01pm		
N. Reiter, F. Paulsen, S. Budday 2:36pm - 2:48pm CHARACTERIZATION OF		MECHANICAL MODELING OF LOCALIZED CROSS-LINKING PATTERN IN HUMAN AND PORCINE CORNEAS M. Frigelli, P. Büchler, S. Kling 3:01pm - 3:13pm A THEORETICAL MODEL OF AQUEOUS HUMOUR PRODUCTION M. Dvoriashyna, A. J. E. Foss,		
MECHANICAL DAMAGE ON THE	R.Müller, C. J. Collins			
ESOPHAGEAL WALL OF CHRONIC- HYPOXIC LAMBS	2:36pm - 2:48pm			
A. Bezmalinovic , C. García-Herrera	A MULTISCALE,			
2:48pm - 3:00pm	MECHANOBIOLOGICAL MODEL OF CORTICAL BONE ADAPTATION DUE TO			
NON-LINEAR HOMOGENIZATION OF SOFT TISSUES: APPLICATION TO	PTH AND MECHANICAL LOADING	E. A.Gaffney, R. Repetto	2:48pm - 3:00pm	
TENDONS AND ARTERIES	C. J. Miller , E. Pickering, E. Dall'ara, V. S.Cheong, P. Pivonka	3:13pm - 3:25pm DOES CORNEAL STIFFNESS PLAY A ROLE IN POST-SURGICAL CORNEAL ECTASIA? B. Fantaci, B. Calvo Calzada, J. Grasa Orús, M. A. Ariza Gracia	MECHANICAL REPLICA OF SOFT	
C. Morin , C. Hellmich, S. Avril	2:48pm - 3:00pm		TISSUES: A STRUCTURAL APPROACH	
3:00pm - 3:12pm	AGENT-BASED IN-SILICO MODEL FOR		V. Serantoni, C. Rouby, J. Boisson 3:00pm - 3:12pm	
MESH ANCHORING TECHNIQUE IN UTERINE PROLAPSE REPAIR	MULTIPLE MYELOMA TUMOR GROWTH ANALYSIS		AN IN-SILICO MODEL FOR CELLS	
SURGERY: A FINITE ELEMENT	P. Urdeitx, M. H. Doweidar		EXTRUSION IN BIOPRINTING G. Santesarti , G. Vairo, F. Viola, R.Verzicco, M. Marino	
ANALYSIS E. Silva, R. Rynkevic, S. Brandão,	3:00pm - 3:12pm			
T.Mascarenhas, A. Augusto Fernandes	IN SILICO IMMUNOFLUORESCENCE: A		3:12pm - 3:24pm	
3:12pm - 3:24pm	NOVEL APPROACH TO CALIBRATE MECHANOREGULATORY MODELS OF		BIOMECHANICAL FAILURE	
PORCINE KNEE CARTILAGE MAPS DETERMINED WITH AUTOMATED	EARLY BONE FRACTURE HEALING		BEHAVIOUR OF 3D PRINTED FEMORAL BONES COMPARED TO ARTIFICIAL	
INDENTATION AND CHARACTERIZED	E. Borgiani , G. Nasello, C. Schlundt, K.Schmidt-Bleek, L. Geris		AND HUMAN BONES	
BY MACHINE LEARNING	3:12pm - 3:24pm		K. Nägl, A. Reisinger, D. H. Pahr	
E. Hamsayeh Abbasi Niasar, L. Li	UMBRELLA SAMPLING FOR THE		3:24pm - 3:36pm	
	ESTIMATION OF THE FREE ENERGY BARRIER OF PI RELEASE IN MYOSIN		FINITE ELEMENT MODELING OF BIPHASIC CALCIUM PHOSPHATE	
	R. Manevy, M. Caruel, F. Detrez,		BONE SCAFFOLDS: AN EXPLORATORY	
	I. Navizet		STUDY N. Rosa, S. Olhero, P. Torres, R. Natal,	
			M. Parente	

M. Parente

Monday, 27th June 2022

	Archive Hall	Infante Hall	D. Maria Hall	D. Luis Hall
15:30 – 16:00	Coffee break			
16:00 – 17:00	- PREDICTING SURGICAL OUTCOMES A - ANGIOGRAPHY-DERIVED WALL SHE	HROMBECTOMY DEVICES WITH IN SILIC ICROSS NINE CORRECTIVE TECHNIQUES AR STRESS TOPOLOGICAL SKELETON VAF IOGY OF MINERALIZED FIBROCARTILAGE	FOR SAGITTAL CRANIOSYNOSTOSIS; C. C RIABILITY PREDICTS MYOCARDIAL INFA	RCTION; M. Lodi Rizzini
17:00 – 18:00	TR01.4 CARDIOVASCULAR BIOMECHANICS III: TREATMENT DESIGN & CLINICAL OUTCOME Chairs: Nele Famaey, Mathias Peirlinck 5:00pm - 5:12pm MYOCARDIAL BIOMECHANICS OF LEFT ATRIAL LIGATION CHICK EMBRYONIC MODEL OF HYPOPLASTIC LEFT HEART SYNDROME S.S. Lashkarinia, W. X. Chan, Z. Yu, H. B.Siddiqui, M. Coban, B. Sevgin, K. Pekkan, C. H. Yap 5:12pm - 5:24pm FINITE ELEMENT SIMULATIONS OF THE CARDIOBAND PROCEDURE FOR THE TREATMENT OF THE REGURGITANT MITRAL VALVE E. Gasparotti, E. Vignali, M. Mariani, S.Berti, S. Celi 5:24pm - 5:36pm ON THE RELATIONSHIP BETWEEN KINETIC ENERGY AND HELICITY IN PROSTHETIC HEART VALVES HEMODYNAMICS D. Gallo, M. D. De Tullio, U. Morbiducci 5:36pm - 5:48pm A PHENOMENOLOGICAL DEGRADATION MODEL TO PREDICT THE LONG-TERM PERFORMANCE OF A POLYMERIC SCAFFOLD C. J. Fiuza, K. Polak-Krasna, G. Poletti, L.Antonini, G. Pennati, W. Ronan, T. JVaughan 5:48pm - 6:00pm A NOVEL MODEL FOR THE HEMODYNAMICS OF CEREBRAL ANEURYSMS TREATED WITH ENDOVACULAR COILS BASED ON SYNCHROTRON IMAGING AND EXPERIMENTAL VALIDATION J. Romero Bhathal, S. Faisal, F. Chassagne, L. Marsh, M. Levitt, C. Geindreau, A. Aliseda	IRO2.4 IMPLANTS / ORTHOTICS / PROSTHETICS / DEVICES IV: TOTAL HIP ARTHROPLASTY Chair: Dennis Janssen, Corina Nüesch 5:00pm - 5:12pm A FINITE ELEMENT MODEL TO PREDICT THE RISK OF INTRAOPERATIVE FRACTURES IN NEW CEMENTLESS HIP STEM DESIGNS M. Petrucci, A. A. La Mattina, C. Curreli, M. Viceconti 5:12pm - 5:24pm COMBINED MULTIBODY AND FINITE ELEMENT ANALYSES FOR THE EVALUATION OF THE TAPER JUNCTION IN THA G. Putame, F. A. Bologna, M. Terzini, A. L. Audenino 5:24pm - 5:36pm FEMORAL FRACTURE PREVENTION VIA VIBRATION ANALYSIS DURING TOTAL HIP ARTHROPLASTY G. Athanassoulis Makris, M. Timmermans, L. Pastrav, Q. Goossens, M. Mulier, G. Vies, W. Desmet, K. Denis 5:36pm - 5:48pm DVC: A NEW DIAGNOSIS METHOD FOR MICROMOTION AND REMAINING ATTACHMENT LOOSENING OF HIP ARTHROPLASTY M. Severyns, K. Aubert, V. Valle, T. Vendeuvre, A. Germaneau 5:48pm - 6:00pm ADVANCES IN FIXATION STRENGTH OF REORIENTATING RECTANGULAR TRIPLE PELVIC INNOMATE OSTEOTOMY J. Richter, D. Ciric, K. Kalchschmidt, C. D'Aurelio, A. Pommer, J. Dauwe, B. Gueorguiev	TR03.4 PATIENT-SPECIFIC MODELLING I Chair: Sebastian Laporte 5:00pm - 5:12pm COMPARATIVE VALIDATION OF TWO PATIENT-SPECIFIC MODELLING PIPELINES FOR PREDICTIVE KNEE JOINT FORCES D. Princelle, G. Davico, M. Viceconti 5:12pm - 5:24pm SIGNATURE OF DISEASE PROGRESSION IN KNEE OSTEOARTHRITIS: INSIGHT FROM AN INTEGRATED MULTI-SCALE MODELING APPROACH I. Mohout, A. Esrafilian, S. A. Elahi, B. A. Killen, R. K. Korhonen, S. Verschuere, F.Luyten, I. Jonkers 5:24pm - 5:36pm SHOULD ROBOTIC-ASSISTED TKA RECONSTRUCT PREMORBID STAGE? THE EFFECTS OF OSTEOPHYTES ON KNEE FUNCTIONALITY P. Tzanetis, K. de Souza, S. Robertson, R.Fluit, B. Koopman, N. Verdonschot 5:36pm - 5:48pm INTRA-SUBJECT VARIABILITY OF FEMORAL GROWTH SIMULATIONS BASED ON PERSONALIZED FINITE ELEMENT MODELS W. Koller, A. Baca, H. Kainz 5:48pm - 6:00pm SUBJECT SPECIFIC LOWER LIMB ANTHROPOMETRIC REGRESSION WITH LONG, SHORT AND NO COUNTERMOVEMENT- PERFORMANCE C. Rodrigues, M. Correia, J. Abrantes, M.Benedetti, J. Nadal	TRO4.4 MUSCULOSKELETAL BIOMECHANICSII: UPPER LIMB Chairs: Massimo Sartori, Mohamed Irfan Mohamed Refai 5:00pm - 5:12pm EFFECT OF SHAPE AND SIZE OF SUPRASPINATUS TEARS IN ROTATOR CUFF STRAIN DISTRIBUTION: AN IN- VITRO STUDY I. Santos, L. Pichler, C. Thorwächter, M.Saller, H. Traxler, P. E. Müller 5:12pm - 5:24pm SHOULDER POSITIONING DURING SUPERIOR CAPSULAR RECONSTRUCTION: A COMPUTATIONAL ANALYSIS M. Antunes, C. Quental, J. Folgado, C.de Campos Azevedo, A. C. Ângelo 5:24pm - 5:36pm THE POSITION OF THE SCAPULA INFLUENCES THE DISTANCE BETWEEN LIGAMENTOUS INSERTION OF THE AC AND CC LIGAMENTS J. C. Katthagen, J. Sußiek, M. J.Raschke, E. Herbst, F. Dyrna, O.Riesenbeck, J. Wermers, S. Oenning 5:36pm - 5:48pm GLENOHUMERAL JOINT FORCE PREDICTION WITH MACHINE LEARNING P. Eghbali, F. Becce, P. Goetti, P.Büchler, D. Pioletti, A. Terrier 5:48pm - 6:00pm PERSONALISED APPROACH TO RESTORATION OF ARM FUNCTION IN PEOPLE WITH TETRAPLEGIA: IDENTIFYING MUSCLE WEAKNESS M. Seyres, D. Blana, N. Postans, R. J.O'Connor, S. Pickard, E. K. Chadwick
10.00 10.00				
18:00 – 19:00	Women in Biomechanics, Infante Hall			

RO5.4 OFT TISSUE BIOMECHANICS IV Thairs: Dulce Oliveira, Maria José Gómez-Benito	TR06.4 ROUND TABLE ON TECHNOLOGY	TR07.4		15:30 – 16: 16:00 – 17:
OFT TISSUE BIOMECHANICS IV Thairs: Dulce Oliveira, Aaria José Gómez-Benito	ROUND TABLE ON TECHNOLOGY	TR07.4		16:00 – 17:
OFT TISSUE BIOMECHANICS IV Thairs: Dulce Oliveira, Aaria José Gómez-Benito	ROUND TABLE ON TECHNOLOGY	TR07.4		
OFT TISSUE BIOMECHANICS IV Thairs: Dulce Oliveira, Aaria José Gómez-Benito	ROUND TABLE ON TECHNOLOGY	11107.4	TDNQ 1	17:00 – 18
DELAYED COLLAGEN STRUCTURAL RESPONSE TO IN SITU LOADING . Silva Barreto, M. Pierantoni, M.Hammerman, A. Diaz, J. Engqvist, REliasson, H. Isaksson 12pm - 5:24pm DEVELOPMENT OF A FINITE RELEMENT MODEL TO SIMULATE RILLINGISTH-RELATED INITIALIS	TRANSFER IN BIOMECHANICS Moderator: Jos Vander Sloten, KU Leuven Tine Van Lommel, Innovation Manager Leuven Research and Development Maria Oliveira, Business Director UPTEC Behnam Esfandiar, Academic Market and Innovation Manager Materialise NV Ricardo Moura, CEO Wisify Tech Solutions Peter Varga, Senior Project Leader Biomedical Development AO Foundation Wafa Skalli, ParisTech	OCULAR BIOMECHANICS II Chairs: Miguel Ángel Ariza Gracia, Philippe Buechler 5:00pm - 5:12pm A DETAILED METHODOLOGY TO MODEL THE NON CONTACT TONOMETRY: A FLUID-STRUCTURE INTERACTION STUDY. E. Redaelli, J. Grasa Orùs, J. F. RodriguezMatas, B. Calvo Calzada, G. Luraghi 5:12pm - 5:24pm A NOVEL TECHNIQUE FOR RETINA BIOMECHANICAL CHARACTERIZATION B. Belgio, F. Berti, S. Mantero, F. Boschetti 5:24pm - 5:36pm COMPUTATIONAL STUDY OF RETINAL BLOOD FLOW COUPLED TO A GLOBAL CIRCULATION MODEL A. Casalucci, L. O. Muller, A. Siviglia, E.Toro, R. Repetto	EXPERIMENTAL BIOMECHANICS II Chairs: Luca Cristofolini, Ingmar Fleps 5:00pm - 5:12pm COMBINING NUMERICAL AND EXPERIMENTAL APPROACHES TO ASSESS THE TANGENTIAL DEBONDING OF COIN-SHAPED IMPLANTS Y. Hériveaux, S. Le Cann, K. Immel, E.Vennat, VH. Nguyen, R. A. Sauer, G.Haïat 5:12pm - 5:24pm SPATIALLY-RESOLVED PROTEOMICS AND MICROMECHANICS OF HUMAN MENISCI M. Handelshauser, O. G. Andriotis, M.Marchetti-Deschmann, P. J. Thurner 5:24pm - 5:36pm PRIMARY STABILITY OF A PRESS-FIT CUP COMBINED WITH IMPACTION GRAFTING IN AN ACETABULAR DEFECT MODEL R. A. Schierjott, G. Hettich, M.Baxmann, F. Morosato, L. Cristofolini, T. M. Grupp 5:36pm - 5:48pm PERMEABILITY TEST BENCH FOR CHARACTERIZING HARD AND SOFT SCAFFOLD FOR TISSUE ENGINEERING APPLICATIONS B. Masante, S. Gabetti, C. Massini, R.Tassi, F. Mochi, C. Del Gaudio, A. Schiavi, D. Massai 5:48pm - 6:00pm INTEGRATING µCT AND INDENTATION PROTOCOLS TO ASSESS STRUCTURE ANDMECHANICS OF ARTIFICIAL MENISCUS IMPLANTS M. Berni, G. Marchiori, M. Fini,	17:00 – 18

Tuesday, 28th June 2022

	Archive Hall	Infante Hall	D. Maria Hall	D. Luis Hall	
7:30 – 8:15	Meet the PI - Student breakfast networ	king event (West Ground Floor)			
8:30 – 9:45	TR01.5 IMPLANTS / ORTHOTICS /	TR02.5 CARDIOVASCULAR BIOMECHANICS	TR03.5 PATIENT-SPECIFIC MODELLING II	TR04.5 TISSUE ENGINEERING I	
	PROSTHETICS / DEVICES V: TOTAL KNEE ARTHROPLASTY Chairs: William R. Taylor, Corine Post	IV: COMPUTATIONAL METHODS Chairs: Selda Sherifova, Stéphane Avril 8:30am - 8:42am	Chairs: Claudio Vergari, Laura Lafuente Gracia 8:30am - 8:42am	Chairs: Gwendolen Reilly, Alberto Sensini 8:30am - 8:42am	
	8:30am - 8:42am IN VIVO CONTACT MECHANICS IN TOTAL KNEE ARTHROPLASTY IS GOVERENED BY THE IMPLANT CONFORMITY S. H. Hosseini Nasab, B. Szazi,	SEGMENTATION AND MECHANICAL CHARACTERIZATION OF ATHEROSCLEROTIC PLAQUES. Á. T. Latorre Molins, M. Á. Martínez Barca, M. Cilla Hernández, J. Ohayon, E. PeñaBaquedano	TOWARDS A REPOSITORY OF PATIENT-SPECIFIC INTERVERTEBRAL DISCS FINITE ELEMENT MODELS <i>E. Muñoz-Moya</i> , <i>M. Rasouligandomani</i> , <i>C.Ruiz Wills</i> , <i>G. Piella</i> , <i>J. Noailly</i> 8:42am - 8:54am	PATIENT SPECIFIC OSTEOGENESIS IMPERFECTA BONE ORGANOIDS DEMONSTRATE INCREASED TISSUE MINERALIZATION J. K. Griesbach, A. de Leeuw, T.Minacci, P. J. Lim, M. Rüger,	
	C. Smith, P. Schütz, B. Postolka, W. R. Taylor 8:42am - 8:54am CRUCIATE RETAINING TOTAL KNEE ARTHROPLASTY SYSTEMS MAY BE UNSUCCESFUL IN AVOIDING ANTERIOR FEMORAL SHIFT DESPITE DIFFERENT BEARING GEOMETRY. P. Moewis, H. Hommel, A. Trepczynski, L.Krahl, G. Duda 8:54am - 9:06am BIOMECHANICAL ANALYSIS OF FLEXIBLE FEMORAL CONES IN HINGED TOTAL KNEE ARTHROPLASTY	8:42am - 8:54am ARTIFICIAL NEURAL NETWORK FOR PREDICTION OF MECHANICAL	LUMBAR INTERVERTEBRAL DISC 3D SEGMENTATION FOR BIOMECHANICAL SIMULATION	M.Rohrbach, C. Giunta, R. Müller 8:42am - 8:54am TOWARDS CONTROLLED FORMATION	
		PROPERTIES OF ATHEROMA PLAQUE R. Caballero Masa , M. Á. Martínez Barca, E.Peña Baquedano	R. Matos, P. R. Fernandes, N. M. P. L.Matela, A. P. G. Castro 8:54am - 9:06am	AND RESORPTION IN A 3D HUMAN IN VITRO BONE REMODELING MODEL. B. de Wildt, L. Cuypers, K. Ito, S. Hofmann	
		8:54am - 9:06am ON THE CFD MODELLING OF HEMODYNAMICS IN UNRUPTURED INTRACRANIAL ANEURYSMS	EFFECT OF INSTRUMENTATION INACCURACIES ON BIOMECHANCIAL AND COMPUTATIONAL FAILURE RISK OF FRACTURE FIXATIONS		
		P. Jeken Rico, A. Goetz, R. Nemer, P.Meliga, A. Larcher, J. Viquerat, A. F.Sanches, Y. Özpeynirci, T. Liebig, E.Hachem	D. Mischler , L. Tenisch, J. F. Schader, J.Dauwe, B. Gueorguiev, M. Windolf, P. Varga		
	B. Innocenti 9:06am - 9:18am DYNAMIC KNEE JOINT LINE ORIENTATION IS NOT A RELIABLE PREDICTOR OF CONTACT LOAD DYNAMICS IN VIVO A. Trepczynski, P. Moewis, P. Damm, P.Schütz, J. Dymke, H. Hommel, W. R. Taylor, G. N. Duda 9:18am - 9:30am UNDERSTANDING KNEE STABILITY AFTER TKA BY MEANS OF DYNAMIC VIDEOFLUOROSCOPY L. Rao, N. Meister, N. Horn, W. R. Taylor, B. Postolka, S. Preiss,	9:06am - 9:18am PULSE WAVE VELOCITY AS A GUIDE TO REDUCE THE MATERIAL PARAMETERSPACE IN ARTERIAL COMPUTATIONAL BIOMECHANICS	9:06am - 9:18am VERTEBRAL STRENGTH PREDICTION FROM SINGLE ENERGY BIPLANAR RADIOGRAPHS C. Heidsieck, L. Gajny, JY. Lazennec, C.Travert, W. Skalli	9:06am - 9:18am AUTOMATED PARALLEL BIOREACTOR PLATFORM COMBINING PERFUSION AND PEMF STIMULATION S. Gabetti , F. Daou, B. Masante, G.Putame, A. Sanginario, E. Zenobi,	
		L. Gheysen, L. Maes, N. Famaey, P. Segers 9:18am - 9:30am	9:18am - 9:30am PATIENT SPECIFIC GROWTH MODEL FOR CRANIOSYNOSTOSIS	F.Mochi, C. Del Gaudio, C. Bignardi, L.Rimondini, A. Cochis, D. Massai 9:18am - 9:30am	
		FLUID STRUCTURE INTERACTION MODELING OF COMPLIANT AORTIC VALVES USING THE LATTICE BOLTZMANN CFD AND FEM	M. Geoffroy, M. Abbad Andaloussi, PM.François, R. H. Khonsari, S. Laporte	WALL SHEAR STRESS ANALYSIS TOWARDS THE OPTIMAL DESIGN IN TPMS TISSUE ENGINEERING SCAFFOLDS	
		METHODS A. Morany, K. Lavon, R. Bardon, B.Kovarovic, A. Hamdan, D. Bluestein,	9:30am - 9:42am MODELLING STRATEGIES FOR ORTHOGNATHIC SURGERY: MECHANICAL OPTIMIZATION OF	T. Pires, A. P. G. Castro, P. R. Fernandes 9:30am - 9:42am COMPOSITE METHACRYLOYL	
	P. Schütz 9:30am - 9:42am BIOMECHANICAL ANALYSIS OF DIFFERENT LEVEL OF CONSTRAINT IN TOTAL KNEE ARTHROPLASTY DURING DAILY ACTIVITIES E. Bori, S. Pianigiani, L. Rapallo, G.Innocenti, B. Innocenti	R. Haj-Ali 9:30am - 9:42am COMPUTATIONAL MODELLING OF THE EFFECT OF INFARCT STIFFENING ON LOCAL MYOFIBER MECHANICS K. L. P. M. Janssens, M. Kraamer, P. H. M.Bovendeerd	PATIENT-SPECIFIC PLATES I. Rota, A. Giglio, F. Grecchi, M. Bonacina, D. Gastaldi	GELATIN-BASED HYDROGELS FOR BONE TISSUE ENGINEERING APPLICATIONS G. Ciardelli, R. Laurano, R. Pappalardo, V. Chiono, M. Boffito	
09:45 – 10:15	Coffee break				

Porto Hall	Arrabida Hall	Miragaia Hall	S. Joao Hall	
				A
TR05.5	TR06.5	TR07.5	TR08.5	8:
SPINE BIOMECHANICS I Chairs: Marco Palanca, John Costi	CLINICAL AND TRANSLATIONAL BIOMECHANICS / IN SILICO TRIALS I	ARTIFICIAL INTELLIGENCE IN BIOMECHANICS + ROBOTS IN BIOMECHANICS	RESPIRATORY BIOMECHANICS Chair: Sam Bayat	
8:30am - 8:42am IN VITRO TESTING OF HYDROGELS FOR THE IVD THERAPY USING A NOVEL ORGAN CULTURE APPROACH: CHONDROITINASE OR PAPAIN? J. U. Jansen, G. Q. Teixeira, A. Vernengo, S.Grad, K. Benz, C. Neidlinger-Wilke, HJ.Wilke 8:42am - 8:54am USE OF DISPLACEMENTS FIELD TO	Chairs: Richie Gill, Marco Viceconti 8:30am - 8:42am A PARAMETRIC STUDY TO IMPROVE SURGICAL PLANNING OF SPRING- ASSISTED POSTERIOR VAULT EXPANSION L. Deliege, K. Ramdat Misier, G. James, J.Ong, D. Dunaway, N. U. O. Jeelani, S.Schievano, A. Borghi 8:42am - 8:54am	Chair: Massimo Sartori RARAMETRIC STUDY TO IMPROVE URGICAL PLANNING OF SPRING- ISSISTED POSTERIOR VAULT XPANSION Deliege, K. Ramdat Misier, G. James, Ong, D. Dunaway, N. U. O. Jeelani, S. Schievano, A. Borghi Chair: Massimo Sartori 8:30am - 8:42am EXAMINATION OF 2D MARKERLESS MOTION CAPTURE FOR SAGITTAL AND FRONTAL JOINT ANGLES OF THE KNEE AND HIP L. Wade, L. Needham, M. Evans, M. P.McGuigan, S. Colyer, D. Cosker, I. Bilton	8:30am - 8:42am THE EFFECT OF PRONE AND SUPINE POSITION VENTILATION ON ALVEOLAR OVERDISTENSION AND COLLAPSE S. Quicken, U. Strauch, E. van Engelen, M. van Mil, F. van de Vosse 8:42am - 8:54am HOW LUNG LESIONS LOCATION IN ARDS MODIFIES RESPIRATORY BIOMECHANICS? A COMPUTATIONAL FRAMEWORK C. Bruna-Rosso, S. Boussen 8:54am - 9:06am SPHERICAL, TRANSPARENT AND	-
VALIDATE SUBJECT-SPECIFIC FINITE ELEMENT MODELS OF SPINE SEGMENTS WITH METASTASIS C. Garavelli, C. Curreli, A. Aldieri, E. Paoli,M. Palanca, L. Cristofolini,	8:42am - 8:54am ASSESSING CREDIBILITY OF A MULTISCALE MODEL FOR JOINT REPLACEMENTS SOLUTIONS C. Curreli, S. Huebner, A. Di Pietro, G.Davico, M. Viceconti 8:54am - 9:06am A MODELING FRAMEWORK TO ENABLE THE DIFFERENTIAL DIAGNOSIS FOR THE LOSS OF MUSCLE FORCE G. Davico, L. Labanca, F. Bottin, F.Baruffaldi, M. G. Benedetti, M. Viceconti 8:42am - 8:54am INTEGRATING ANN-BASED REAL- TIME JOINT FORCE PREDICTION WITH DEEP AUTO-REGRESSIVE GOAL-DRIVEN MOTION SYNTHESIS 1. Loi, E. I. Zacharaki, K. Moustakas 8:54am - 9:06am CONTROL SYSTEM OF A MUSCULAR CONTROLLED, EXPERIMENTAL GLENOHUMERAL SIMULATOR J. Genter, G. Rauter, M. Rohner, A. M. Müller, A. Mündermann, D. Baumgartner	INTEGRATING ANN-BASED REAL- TIME JOINT FORCE PREDICTION WITH DEEP AUTO-REGRESSIVE GOAL-DRIVEN MOTION SYNTHESIS		
M. Viceconti 8:54am - 9:06am DESIGN AND CHARACTERISATION OF A NOVEL TI-PVA/PAAM ARTIFICIAL INTERVERTEBRAL DISC		STREATCHABLE MEMBRANES FOR REPLICATING THE ALVEOLAR INTERFACE IN-VITRO L. Cacopardo , N. Guazzelli, P.Signorello, A. Ahluwalia		
X. Du, L. Kölle, D. Schümperlin, S. J.Ferguson 9:06am - 9:18am		A. M. Müller, A. Mündermann, D. Baumgartner	9:06am - 9:18am SIMULATION OF FLUID-STRUCTURE INTERACTION OF FLOW IN	
DEVELOPMENT OF IMAGE-BASED MULTIPHASIC MODELS OF THE INTERVERTEBRAL DISC I. Fleps, E. Morgan	9:06am - 9:18am RELIABILITY OF FLUOROSCOPIC ASSESSMENT OF GLENOHUMERAL TRANSLATION DURING A 30°	9:06am - 9:18am INTERFACING NEUROMUSCULOSKELETAL MODELS WITH EXOSKELETONS FOR CONTROLLING NEURO-	COLLAPSIBLE TUBES: A SIMPLIFIED MODEL FOR OBSTRUCTIVE SLEEP APNEA B. Akbar, S. G. Johnsen, P. R. Leinan,	
9:18am - 9:30am BIOMECHANICAL COMPARISON BETWEEN POLY AXIAL AND OAK SCREWS FOR THORACOLUMBAR FRACTURE REDUCTION	SHOULDER ABDUCTION TEST E. Croci, M. Künzler, S. Börlin, F. Eckers, C. Nüesch, D. Baumgartner,	MUSCULOTENDON PARAMETERS IN VIVO G. Durandau, H. van der Kooij, M. Sartori	9:18am - 9:30am ASTHMA SEVERITY LEVELS MONITORING BASED ON EEG SIGNALS USING NOVEL	
A. Y. Moufid, F. Zot , A. Duits, M. Severyns,A. Germaneau, T. Vendeuvre	INVESTIGATION OF LIMITED CT SCAN COVERAGE IN BIOFIDELIC SIDEWAYS- FALL MODELS FOR CLINICAL	FEATHERS OF CLIMBING BIRDS	CLASSIFICATION ALGORITHMS A. Ratnovsky, R. Haba, G. Singer, M. R. Kramer, S. Naftali	
9:30am - 9:42am THE INFLUENCE OF LOADING CONDITIONS ON THE PRINCIPAL AND NON-PRINCIPAL STIFFNESS OF CERVICAL DISC PROSTHESIS H. Ansaripour, S. J. Ferguson, M. Flohr	FALL MODELS FOR CLINICAL COHORTS A. Baker, I. Fleps, P. Guy, S. J Ferguson, B.Helgason	M. Granatosky, M. Young, N. Flaim, D. Deleon, B. Zou, B. Bas, L. Reader, E. Dickinson 9:30am - 9:42am NEURAL NETWORK FINITE ELEMENT MODELING OF THE HEART MECHANICS W. Zhang, M. S. Sacks		

Tuesday, 28th June 2022

	Archive Hall	Infante Hall	D. Maria Hall	D. Luis Hall
10:15 –11:40	TRO1.6 IMPLANTS / ORTHOTICS / PROSTHETICS / DEVICES VI: MULTIPLE TOPICS (TOTAL KNEE ARTHROPLASTY, FRACTURE REPAIR) Chair: Bernardo Innocenti 10:15am - 10:27am STANDARDIZED IN VIVO KNEE IMPLANT KINETICS AND KINEMATICS AND THEIR APPLICATION TO IMPLANT WEAR SIMULATION M. J. Dreyer, A. Trepczynski, B. Weisse, W.R. Taylor, P. Damm, C. R. Smith 10:27am - 10:39am COMPREHENSIVE BOUNDARY CONDITIONS FOR INVESTIGATING TOTAL KNEE REPLACEMENT WEAR DURING WALKING M. Febrer-Nafría, M. Dreyer, N. Guo, S. H.Hosseini Nasab, C. R Smith, W. R Taylor 10:39am - 10:51am A SIMULATION BASED APPROACH FOR KINEMATICS EVALUATION AND WORST-CASE DETERMINATION IN PRE-CLINICAL TESTING A. Maas, A. L. Puente Reyna, T. M. Grupp 10:51am - 11:03am THE EFFECT OF INTERFERENCE FIT AND COEFFICIENT OF FRICTION ON THE INTERFACE GAPS OF A PEEK FEMORAL COMPONENT C. Post, T. Bitter, A. Briscoe, N.Verdonschot, D. Janssen 11:03am - 11:15am SYSTEMATIC VALIDATION OF FINITE ELEMENT SIMULATIONS OF LOCKING PLATE FIXATIONS D. Mischler, M. Knecht, P. Varga 11:15am - 11:27am INFLUENCE OF CERCLAGE WIRE APPLICATION ON THE DYNAMIC BEHAVIOUR OF A FRACTURED IMPLANT-CYLINDER SYSTEM M. Timmermans, G. Athanassoulis Makris, L. Van Bel, J. Verhoeven, L. C. Pastrav, K.Denis 11:27am - 11:39am ANALYTICAL MODEL FOR THE MECHANICAL PERFORMANCE PREDICTION OF A BONE-PLATE IMPLANT F. A. Bologna, M. Terzini, A. L. Audenino	TRO2.6 CARDIOVASCULAR BIOMECHANICS V: THROMBI AND PLAQUES Chairs: Selda Sherifova, Stéphane Avril 10:15am - 10:40am CHALLENGES OF VALIDATING COMPUTATIONAL THROMBOSIS MODELS K. B. Manning 10:40am - 10:52am THE INFLUENCE OF PLAQUE STRUCTURAL STRESS AND WALL SHEAR STRESS ON HUMAN CORONARY PLAQUE PROGRESSION A. Tziotziou, E. Hartman, SA. Korteland, A. F. van der Steen, J. Daemen, J. Wentzel, A. C. Akyildiz 10:52am - 11:04am IMAGE-BASED SIMULATION OF FLOW IN A PLATELET AGGREGATE Y. Hao, G. Závodszky, C. Tersteeg, A. Hoekstra 11:04am - 11:16am ON THE INFLUENCE OF THROMBUS PERMEABILITY ON FLUID DYNAMICS IN THORACIC AORTIC ANEURYSM: IN SILICO MODELS C. GUIVIER-CURIEN, V. DEPLANO 11:16am - 11:28am THE EFFECT OF SIZE AND PROXIMITY OF MICRO-BEADS ON THE RUPTURE THRESHOLD OF ATHEROMA CAP LABORATORY MODELS A. Corti, D. Khalil, S. Weinbaum, L.Cardoso 11:28am - 11:40am WALL SHEAR STRESS TOPOLOGICAL SKELETON VARIABILITY PREDICTS PLAQUE GROWTH IN HUMAN CORONARY ARTERIES G. De Nisco, E. Hartman, V. Mazzi, D. Gallo, C. Chiastra, J. Daemen, J. Wentzel, U. Morbiducci	TR03.6 HARD TISSUE BIOMECHANICS II: BONE TISSUE LEVEL Chairs: Vee San Cheong, Gianluca Tozzi 10:15am - 10:27am REPLICABILITY OF A FINITE ELEMENT MODEL TO QUANTIFY HUMAN FEMUR FAILURE LOAD M. Gardegaront, A. Sas, F. Bermond, C. Confavreux, JB. Pialat, G. H. van Lenthe, H. Follet, D. Mitton 10:27am - 10:39am THE INFLUENCE OF FORAMINA ON FEMORAL NECK FRACTURES AND STRAINS PREDICTED WITH FINITE ELEMENT ANALYSIS J. Kok, L. Grassi, H. Isaksson 10:39am - 10:51am HIP FRACTURE RISK PREDICTION BASED ON STATISTICAL MODELS INFORMED BY DXA IMAGES A. Aldieri, F. Pagotto, P. Bhattacharya, M. Paggiosi, R. Eastell, C. Bignardi, A. L. Audenino, M. Terzini 10:51am - 11:03am IDENTIFICATION OF STATISTICAL CRITICAL AREA TO DISCRIMINATE PROXIMAL FEMUR FRACTURE DUE TO LATERAL FALL N. Morando, C. Ruiz Wills, J. Noailly, S. Tassani 11:03am - 11:15am AGE MODULATES BMD AND STRENGTH BUT NOT FORCE RELAXATION IN HUMAN FEMORA S. Martelli 11:15am - 11:27am PRINCIPAL COMPONENT ANALYSIS FOR ELUCIDATING IMPORTANT CHANGES IN MOUSE TIBIA GEOMETRY S. Moraiti, V. S. Cheong, E. Dall'Ara, V. Kadirkamanathan, P. Bhattacharya	TRO4.6 BIOMEDICAL IMAGING I Chairs: Dieter Pahr, Uwe Wolfram 10:15am - 10:40am X-RAY BASED 3D HISTOLOGY OF BIOLOGICAL TISSUES G. Kerckhofs 10:40am - 10:52am THE OSTEOCYTE LACUNO- CANALICULAR NETWORK AT THE BONE-IMPLANT INTERPHASE IMAGED WITH FOCUSED ION BEAM - SCANNING ELECTRON MICROSCOPY E. Törnquist, G. Haïat, Y. Hériveaux, H. Albini-Lomami, E. Vennat, S. Le Cann 10:52am - 11:04am LONGITUDINAL CHANGES IN THE SUBCHONDRAL BONE IN A MOUSE MODEL OF KNEE POST TRAUMATIC OSTEOARTHRITIS S. Oliviero, Z. Chen, A. Rayson, B. CRoberts, H. M. Ismail, I. Bellantuono, E.Dall'Ara 11:04am - 11:16am AN IN SILICO METHOD TO EVALUATE BONE REMODELLING AFTER TOTAL HIP ARTHROPLASTY: A SIX YEARS LONGITUDINAL STUDY V. Betti, H. Jónsson Jr, L. Cristofolini, M. K. Gislason, P. Gargiulo 11:16am - 11:28am A CORRELATIVE MULTIMODAL IMAGING APPROACH FOR MULTISCALE ANALYSIS OF BONE REGENERATION AND ADAPTATION F. Correia Marques, B. Schroeder, D. Vilmaz, E. Wehrle, R. Müller 11:28am - 11:40am OSTEOARTHRITIC KNEES CAN BE QUANTIFIED WITH IN VIVO SCANNERS P. Antonacci, J. Dauwe, P. Varga, D. Ciric, D. Gehweiler, B. Gueorguiev, K. Mys

11:45 – 12:30

Keynote lecture 2

META-BIOMATERIALS, Amir Zadpoor Chairs: David Mitton, Renato Natal Jorge

S. Joao Hall

R05.6	TR06.6:	TR07.6	TR08.6
SPINE BIOMECHANICS II Chair: André P. G. Castro, John Costi	CLINICAL AND TRANSLATIONAL BIOMECHANICS / IN SILICO TRIALS II	ARTIFICIAL INTELLIGENCE IN BIOMECHANICS II	ADVANCE COMPUTING FOR BIOMECHANICS I
0:15am - 10:40am MULTISCALE BIOMECHANICAL AND STRUCTURAL PROPERTIES OF	Chairs: Richie Gill, Marco Viceconti 10:15am - 10:40am TRANSLATIONAL COMPUTATIONAL	Chairs: Konstantinos Moustakas, Idit Avrahami 10:15am - 10:40am	10:15am - 10:27am A NON INTRUSIVE DATA-DRIVEN REDUCED ORDER MODEL
LUMBAR INTERVERTEBRAL DISCS: MECHANISMS OF INJURY I. J. Costi	STUDIES TOWARD PREVENTING POST-TRAUMATIC OSTEOARTHRITIS AFTER JOINT INJURY	HEMODYNAMICAL STUDY OF A NOVEL PERCUTANEOUS LEFT VENTRICLE ASSIST DEVICE	FRAMEWORK FOR CARDIOVASCULAR PROBLEMS M. Girfoglio, P. Siena, N. Demo, M. Corti, C. Rosza, F. Awiichia
0:40am - 10:52am COMPARATIVE STUDY OF PEDICLE GCREW STABILIZATIONS FOR METASTASIS TREATMENT ON A BIOMIMETIC LUMBAR CONSTRUCT G. Borrelli, G. Putame, M. Terzini, A. Ferro, S. Marone, A. L. Audenino	R. K Korhonen, D. D Anderson 10:40am - 11:05am C4BIO: COMMUNITY CHALLENGE TOWARDS CONSENSUS ON CHARACTERIZATION OF BIOLOGICAL TISSUE N. Famaey	I. Avrahami 10:40am - 10:52am AUTOMATED SEGMENTATION AND LANDMARKING OF SCAPULAE TO ASSESS THE OUTCOME OF TOTAL SHOULDER ARTHROPLASTY O. B. Satir, A. Terrier, A. Meylan,	M.Conti, G. Rozza , F. Auricchio 10:27am - 10:39am COMPUTATIONAL INVESTIGATION AND VERIFICATION OF THE IN-VITRO PERFORMANCE OF BIORESORBABLE BRAIDED STENTS A. Lucchetti, T. Gries, T. J. Vaughan
10:52am - 11:04am MICRO-FE MODELS CAN PREDICT ITHE DISPLACEMENT FIELD IN HUMAN VERTEBRAE WITH LYTIC AND BLASTIC METASTASES	11:05am - 11:17am USE OF ASME V&V-40-2018 STANDARD AS METHODOLOGICAL FRAMEWORK FOR THE QUALIFICATION OF DIGITAL TWINS	F. Becce, P. Goetti, R. Diot, P. Büchler 10:52am - 11:04am SUPER-RESOLUTION OF CLINICAL CT DATA: TOWARDS IMPROVING THE STRENGTH OF FRACTURE RISK	10:39am - 10:51am DEVELOPING A FRAMEWORK FOR GENERATING MITRAL VALVE SCALABLE MODELS D. M. Cruz de Oliveira, D. Espino,
M. Palanca, G. Cavazzoni, L. Cristofolini, E. Dall'Ara	A. Aldieri , C. Curreli, A. A. La Mattina, M.Viceconti	ASSESSMENTS L. Frazer , J. Vaishnav, N. Louis, D. Nicolella	L.Deorsola, J. Mynard, V. Rajagopal, K.Buchan, D. Dawson, D. Shepherd
11:04am - 11:16am HARDWARE DENSITY REDUCTION AVOIDS T3 PROXIMAL JUNCTION FAILURE IN ADULT SPINE SURGERY: FE SIMULATION	11:17am - 11:29am THE USE OF MOBILE EYE TRACKING TO ASSESS COGNITIVE LOAD IN LOWER LIMB AMPUTEES: A PILOT STUDY	11:04am - 11:16am TEMPORALLY OPTIMIZED INVERSE KINEMATICS FOR 6DOF HUMAN POSE ESTIMATION	10:51am - 11:03am MODELLING THE BIOMECHANICAL BEHAVIOR OF THE LIVER IN REAL TIME USING ML MODELS TRAINED ON FE SIMULATIONS
M. Rasouligandomani, A. del Arco, F.Pellisé, M. González Ballester,	S. Manz, S. Dosen, J. Gonzalez-Vargas	K. Gildea, C. Mercadal-Baudart, R.Blythman, C. Simms	O. Pellicer-Valero, M. J. Rupérez , J. D. Martín-Guerrero
F. Galbusera, J. Noailly 11:16am - 11:28am EVALUATION OF METHODS FOR SCREW-VERTERBA FIXATION USING FINITE ELEMENT MODELLING S. Vallejo Pareja, C. Ruiz Wills, J. Ramirez		11:16am - 11:28am CORRECTION OF MOTION ARTEFACTS IN HR-PQCT USING CYCLE- CONSISTENT ADVERSARIAL NETWORKS P. Y. Steiner, M. Walle, M. Rigotti, D. E.Whitter, C. McLennan, P. R. Atkins,	11:03am - 11:15am ASSESSING PROSTHETIC HAND DESIGNS THROUGH A NEW GRASPING SIMULATION BENCHMARK I. Llop-Harillo, J. L. Iserte, A. Pérez-González
11:28am - 11:40am LOWER LIMB COMPENSATION DURING SIT-TO-STAND-TO-SIT AFTER MULTI-LEVEL FUSION SURGERY IN ADULT SPINAL		R.Müller, C. J. Collins	11:15am - 11:27am PARAMETRISATION SETTING AND GENERATION ALGORITHM FOR ABDOMINAL AORTIC ANEURYSMS L. Saccaro, G. Ravon, F. Bernard, A.lollo
DEFORMITY ? Severijns , T. Overbergh, T. Beaucage-Gauvreau, T. Ackermans, T. Moke, L.Scheys			11:27am - 11:39am CFD MODELLING OF THE AIRFLOW IN THE HUMAN NASAL CAVITY S. G. Johnsen

Miragaia Hall

Porto Hall

Arrabida Hall

11:45 - 12:30

Tuesday, 28th June 2022

	Archive Hall	Infante Hall	D. Maria Hall	D. Luis Hall
12:30 – 13:15	Lunch break			
13:15 – 14:00	Poster sessions: PS7 - PS12			
BIO ANE TRU Chai Willi 2:00 QUA ASS ADU	TRO1.7 BIOMECHANICS OF MOVEMENT AND POSTURE: UPPER LIMB AND TRUNK FUNCTION AND POSTURE Chairs: Lennart Scheys,	TRO2.7 CARDIOVASCULAR BIOMECHANICS VI: TREATMENT DESIGN AND CLINICAL OUTCOME Chairs: Selda Sherifova, Stéphane Avril	TR03.7 HARD TISSUE BIOMECHANICS III: BONE ORGAN LEVEL Chairs: Helene Follet, Marta Peña Fernández	TR04.7 BIOMEDICAL IMAGING II Chairs: Dieter Pahr, Inas H Faris 2:00pm - 2:25pm VISCOSITY AND NONLINEAR
	William R. Taylor 2:00pm - 2:25pm QUANTITATIVE FUNCTIONAL ASSESSMENT IN THE SETTING OF ADULT SPINAL DEFORMITY USING 3D MOVEMENT ANALYSIS	VASCULAR ADAPTATION FOLLOWING VIENDOVASCULAR AORTIC ANEURYSM MREPAIR PISC. Zhang, J. Laubrie, J. Mousavi, S. Avril P.	2:00pm - 2:12pm VALIDATION OF LINEAR AND MATERIALLY NONLINEAR MFE PREDICTED DISPLACEMENT FIELDS OF BONE BIOPSIES USING DVC P. Stefanek, A. Synek, E. Dall'Ara,	ELASTOGRAPHY WILL BECOME THE NEXT GENERATION BIOMARKERS IN CLINICAL DIAGNOSIS G. Rus, I. H. Faris 2:25pm - 2:37pm AUTOMATION OF MRI-BASED SPINAL
	A. Assi, V. Lafage, W. Skalli 2:25pm - 2:37pm A NOVEL METHOD TO QUANTIFY PSEUDO-KINEMATICS OF THE RIB CAGE OVER THE VITAL CAPACITY	2:12pm - 2:24pm FINITE ELEMENT STUDY ON THE PROXIMAL FIXATION OF A STENT- GRAFT: IMPACT OF THE AORTIC ARCH	D. H.Pahr 2:12pm - 2:24pm FULL-FIELD STRAIN EVALUATION OF BONE TISSUE SUBJECTED TO MICROINDENTATION USING	MUSCLE SEGMENTATION B. Peeters, T. Overbergh, D. Farotto, E.Beaucage-gauvreau, L. Scheys 2:37pm - 2:49pm
	RANGE C. Vergari, W. Skalli, L. Clavel, M. Demuynck, R. Valentin, B. Sandoz, T. Similowski, V. Attalil	A. Ramella, L. Iannetti, J. F. RodriguezMata, F. Migliavacca, G. Luraghi 2:24pm - 2:36pm INTEGRATING IN-SILICO AND EX- VIVO ANALYSIS FOR BIOMECHANICAL ASSESSMENT OF AORTIC ENDOGRAFTING M. Conti, D. Bianchi, M. Domanin, D. Bissacco, S. Trimarchi, F. Auricchio 2:36pm - 2:48pm IN VITRO INVESTIGATION OF THE IMPACT OF ANEURYSMAL SAC ASPECT RATIO AND NECK SIZE ON	SPHERICAL AND BERKOVICH INDENTERS M. Peña Fernández, J. Schwiedrzik, A.Bürki, F. Peyrin, J. Michler, P. Zysset,	AUTOMATIC MUSCLE SEGMENTATION WITH DEFORMABLE IMAGE REGISTRATION FROM MR IMAGES OF HUMAN LOWERLIMB
	2:37pm - 2:49pm INTEGE A SLOUCHED OR ERECT SPINAL VIVO A POSTURE MODIFIES UPPER LIMB ASSESS KINEMATICS M. Con A. Tomezzoli, A. Naaïm, B. Fréchède, S. Duprey 2:49pm - 3:01pm IN VITE IMPACT OF THE TIME SCALE OF MUSCLE ACTIVATION DYNAMICS ON ASPECT		U.Wolfram 2:24pm - 2:36pm DAMAGE IN SINGLE TRABECULAE UNDER TENSION IDENTIFIED BY INVERSE RHEOLOGICAL MODELLING A. Reisinger, M. Frank, P. Thurner, D. Pahr 2:36pm - 2:48pm A MICROMECHANICAL PHASE FIELD DAMAGE MODEL TO INVESTIGATE THE FRACTURE PROPERTIES OF	W. H. Henson, C. Mazzà, E. Dall'Ara 2:49pm - 3:01pm A NON RIGID REGISTRATION ALGORITHM TO BUILD STATISTICAL SHAPE MODEL OF THORACIC AORTA, TOGETHER WITH AORTIC ARCH AND SUPRA AORTIC VESSELS M. A. Scarpolini, M. Mazzoli, F. Bardi, K.Capellini, V. Positano, S. Celi 3:01pm - 3:13pm GENERATING 3D PERSONALISED RESPIRATORY DOMAINS FOR DEPOSITION MODELS FROM CT AND CHEST X-RAYS
	T. Murtola, C. Richards 3:01pm - 3:13pm UPPER LIMB FUNCTIONAL	DIVERTING STENTS F. Chassagne, M. C. Barbour, M. R. Levitt, A. Aliseda	LAMELLAR BONE H. Alijani , T. Vaughan	
THERAPY IN PARKINSON A PRELIMINARY STUDY E. Pegolo , M. Romanato,	E. Pegolo , M. Romanato, C. Riccò, A. Cucca, F. Spolaor, D. Volpe,	2:48pm - 3:00pm PREDICTING 1-YEAR IN-STENT RESTENOSIS IN FEMORAL ARTERIES THROUGH MULTISCALE COMPUTATIONAL MODELING A. Corti, M. Colombo, J. M Rozowsky, S.Casarin, Y. He, F. Migliavacca, J. FRodriguez Matas, S. A Berceli, C. Chiastra	2:48pm - 3:00pm MEASUREMENT UNCERTAINTIES OF A GLOBAL DVC APPROACH ARE WEAKLY AFFECTED BY THE VERTEBRAL BONE MICROSTRUCTURE G. Cavazzoni, E. Dall'Ara, L. Cristofolini, M. Palanca	J. Williams, H. Ahlqvist, A. Cunningham, A. Kirby, S. Cunningham, A. Ozel, U. Wolfram 3:13pm - 3:25pm IN-VIVO 3D MUSCLE MORPHOLOGICAL MEASUREMENT BASED ON 3D FREEHAND
			3:00pm - 3:12pm CRACK PROPAGATION IN CORTICAL BONE ANALYZED WITH DIGITAL	ULTRASOUND AND DIFFUSION TENSOR IMAGING Z. Wang, F. Cenni, A. Destro,
		3:00pm - 3:12pm A SMART PARTICLE IMAGE VELOCIMETRY SYSTEM FOR THE IN VITRO ASSESSMENT OF CORONARY ARTERY HEMODYNAMICS	IMAGE CORRELATION G. Galteri , L. Grassi, J. Engqvist, S. A Hall,L. Cristofolini, H. Isaksson, A. Gustafsson	S. Petersson, R. Wang
		E. Torta , G. C. A. Caridi, C. Chiastra, D.Gallo, U. Morbiducci	3:12pm - 3:24pm NOVEL METHOD TO OBTAIN MECHANICAL PROPERTIES OF	
		3:12pm-3:24pm A HIGH-POWER LED ILLUMINATED PIV SETUP TO CHARACTERIZE THE FLOW BEHAVIOUR IN ABDOMINAL AORTIC ANEURYSM MODELS F. Bardi, E. Gasparotti, E. Vignali, M.Aguirre, S. Avril, S. Celi	ISOLATED TRABECULAE UNDER COMPRESSION IN WET CONDITION <i>K. Haslinger, M. Frank, D. H. Pahr, P. J. Thurner</i>	

Porto Hall	Arrabida Hall	Miragaia Hall	S. Joao Hall	
				12:30 – 13
TR05.7 SPINE BIOMECHANICS III Chair: André P. G. Castro	TR06.7 BIOMECHANICS OF AGEING AND NEUROMUSCULAR CONTROL Chairs: Stephen Ferguson,	TR07.7 VIRTUAL AND AUGMENTED REALITY IN BIOMECHANICS Chairs: Konstantinos Moustakas,	TRO8.7 ADVANCE COMPUTING FOR BIOMECHANICS II 2:00pm - 2:12pm	14:00 – 15
2:00pm - 2:25pm INVESTIGATING THE BIOMECHANICS OF THE SPINE WITH DIGITAL IMAGE CORRELATION (DIC) L. Cristofolini 2:25pm - 2:37pm	Annegret Mündermann 2:00pm - 2:12pm AGE-RELATED DEGENERATION AFFECTS THE STRUCTURE— FUNCTION RELATIONSHIP OF HUMAN MENISCI	Bill Baltzopoulos 2:00pm - 2:25pm KNEE JOINT FORCES AND CARTILAGE STRESS IN OSTEOARTHRITIS V. Baltzopoulos, D. Britzman, D. Tsaopoulos	SPINADOID AND DUAL-LATTICE BASED ALGORITHMS FOR GENERATING BIOMIMETIC TRABECULAR BONE STRUCTURES M. Vafaeefar, K. M. Moerman, T. J. Vaughan	
VERTEBRA AND DISC SLENDERNESS ARE NOT AN EARLY SIGN OF ADOLESCENT IDIOPATHIC SCOLIOSIS PROGRESSION C. Vergari, W. Skalli, K. Abelin-Genevois, I. C. Bernard, Z. Hu, J. C. Y. Cheng, W. C. W. Chu, A. Assi, M. Karam,	G. Q. Teixeira, J. Schwer, A. Ignatius, L.Dürselen, A. M. Seitz 2:12pm - 2:24pm INFLUENCE OF AGEING ON MICROMECHANICAL PROPERTIES OF THE FERMORAL NECK USING THE	2:25pm - 2:37pm BALANCE REACTION & MOTOR CONTROL DURING SIMULATED FEAR OF HEIGHT IN CHILDREN WITH CEREBRAL PALSY — A PILOT STUDY R. Winter, R. Lohss, N. B. Singh,	2:12pm - 2:24pm THE INFLUENCE OF CROSS-LINKING ON THE MECHANICAL PROPERTIES OF COLLAGEN: A BOTTOM-UP APPROACH J. T. Kamml, CY. Ke, D. Kammer	
I. Ghanem, T. Bassani, F. Galbusera, L. M. Sconfienza, M. Brayda-Bruno, I. Courtois, E. Ebermeyer, R. Vialle, T. Langlais, J. Dubousset	B. Voumard, P. Stefanek, M. Pretterklieber, D. Pahr, P. Zysset 2:24pm - 2:36pm OAC IN-VIVO DETERMINATION OF REGION-SPECIFIC MATERIAL PARAMETERS OF HEALTHY AND OSTEOARTHRITIC MENISCI J. Schwer, F. Galbusera, M. Sgroi, M. Faschingbauer, A. Ignatius, I. Diirselen, A. M. Seitz	W. R. Taylor, R. M. Visscher, E. Viehweger 2:37pm - 2:49pm	2:24pm - 2:36pm BIORESORBABLE LATTICE STRUCTURES FOR TIME-DEPENDENT	
2:37pm - 2:49pm DETERMINATION OF A LUMPED- PARAMETER MODEL OF THE		OACTIVE: VR-BASED GAIT RETRAINING TO ADDRESS KNEE OSTEOARTHRITIS G. Giarmatzis, S. Zouras, M. Pavlou,	STIFFNESS IN FRACTURE FIXATION DEVICES B. Hawthorn, A. Triantaphyllou, F.Khan, R. Dyson, L. E. J. Thomas-Seale	
INTERVERTEBRAL JOINT FROM AN EXPERIMENTAL DATASET S. L. Gould , G. Davico, M. Palanca, L.Cristofolini, M. Viceconti		OSTEOARTHRITIC MENISCI I. Schwer, F. Galbusera, M. Sgroi, M. Faschingbauer, A. Ignatius, L. Dürselen, A. M. Seitz K. Moustaka 2:49pm - 3:0 A VIRTUAL I	K. Moustakas 2:49pm - 3:01pm A VIRTUAL REALITY ENVIRONMENT TO STUDY GAIT DERANGEMENTS IN	2:36pm - 2:48pm NUMERICAL MODELLING OF A PLOYMERIC ANEURYSM IN SUPPORT FOR DIMENSIONNING A
2:49pm - 3:01pm THE EFFECT OF INTERVERTEBRAL DIS CDEGENERATION ON THE FLEXIBILITY OF THE THORACIC	2:36pm - 2:48pm A NOVEL NEUROMECHANICAL MODEL FOR PREDICTING MUSCLE FORCE FROM MOTONEURON SPIKE	PARKINSON'S DISEASE C. Palmisano, I. Hanafi, I. U. Isaias 3:01pm - 3:13pm	MECHANICAL CHARACTERISATION DEVICE J. Raviol, G. Plet, H. Magoariec, C.Pailler-Mattei	
SPINE: AN IN VITRO STUDY C. Liebsch, HJ. Wilke 3:01pm - 3:13pm	TRAINS L. Modenese, A. H. Caillet , A. T. Phillips, D. Farina	RAINS MOTION ANALYSIS FOR VIRTUAL REALITY AIDED TRAINING AND REALITY AIDED TRAINING AND REMARKITATION	2:48pm - 3:00pm A TWO-PHASE GENETIC ALGORITHM TO MODEL THE MENISCAL HORN	
MULTISCALE MECHANICS OF COLLAGEN-HYALURONAN INTERFACES IN ANNULUS FIBROSUS S. Bhattacharya, D. K. Dubey 3:13pm - 3:25pm	2:48pm - 3:00pm ALTERATIONS IN UPPER EXTREMITY SUS MUSCLE COORDINATION RESULTING FROM MUSCLE DYSTROPHY AND GRAVITY COMPENSATION J. M. N. Essers, K. Meijer, A. Peters,	M. Wojtków, M. Łopusiewicz	REPAIRED WITH SUTURE M. B. Estebanez Campos, A. Peñatrabalon, S. Moreno Vegas, A. Espejo Reina, F. Nadal Martinez, F. M. Garcia Vacas, A. M. Perez Dela Blanca Cobos, M. Pradonovoa	
RECOVERY OF TRUNK MOTION DURING GAIT AT 1-WEEK AND 3- MONTHS AFTER SPINAL FUSION SURGERY IN AIS PATIENTS T. Ackermans, S. Schelfaut, P. Severijns, P. Moens, L. Moke,	A. Murgia 3:00pm - 3:12pm FUNCTIONAL SIMPLIFICATION OF MOTOR CONTROL OF ANTAGONIST MUSCLES AFTER STROKE.		3:00pm - 3:12pm HOW OXYGEN AND GLUCOSE INFLUENCE CELL GROWTH: A COMPUTATIONAL SIMULATION STUDY	
L. Scheys	C. Delcamp, C. Cormier, A. Chalard, D.Gasq, D. Amarantini 3:12pm - 3:24pm SHARED SYNERGIES BETWEEN COMPLEX MOVEMENTS P. Kaufmann, L. Zweier, A. Baca,		M. I. Araújo Barbosa , J. A. O. PintoBelinha, R. Natal Jorge, A. Xavier de Carvalho	

H. Kainz

Tuesday, 28th June 2022

	Archive Hall	Infante Hall	D. Maria Hall	D. Luis Hall
15:30 – 16:00	Coffee break			
16:00 – 17:00	ESB S.M. Perren Research Award Chairs: Markus Heller, Harry van Lenthe STANDARDIZED TIBIO-FEMORAL IM Michael J. Dreyer, ETH Zurich	PLANT LOADS AND KINEMATICS		
17:00 – 18:00	BIOMECHANICS OF MOVEMENT AND POSTURE: MOTOR CONTROL IN AGEING AND PATHOLOGY Chairs: William R. Taylor, Lennart Scheys 5:00pm - 5:12pm WALKING IN CHILDREN WITH HEMIPLEGIA USING DIFFERENT TYPES OF ANKLE FOOT ORTHOSIS F. Camuncoli, A. Barbonetti, L. Piccinini, E. Di Stanislao, C. Corbetta, L. Donno, M. Galli 5:12pm - 5:24pm A VECTOR FIELDS ANALYSIS TO INVESTIGATE FOOT-GROUND INTERACTIONS IN INFANCY DURING WALKING E. Montagnani, S. C Morrison, C. Price 5:24pm - 5:36pm EXPLORING MINIMUM TOE CLEARANCE AS A PREDICTOR FOR RISK OF STUMBLES AND FALLS IN OLDER ADULTS M. A Avalos, N. J Rosenblatt 5:36pm - 5:48pm DEVELOPMENT OF GROSS MOTOR CONTROL IN SCHOOL-CHILDREN: INFLUENCE OF AGE, SEX, AND ANTHROPOMETRY R. Stagni, A. Masini, S. Toselli, S. Marini, L. Bragonzoni, A. Ceciliani, M. Lanari, A. Sansavini, A. Tessari, D. Gori, L. Dallolio, M. C. Bisi 5:48pm - 6:00pm LONG TERM EFFECTS OF AN ACL RECONSTRUCTION ON KNEE JOINT KINEMATICS AND LOADING J. Eichwalder, W. Koller, A. Baca, P. Weninger, H. Kainz	TRO2.8 CARDIOVASCULAR BIOMECHANICS VII: IMAGE-BASED BIOMECHANICS Chairs: Nele Famaey, Mathias Peirlinck 5:00pm - 5:12pm MONITORING MECHANICAL AND GEOMETRICAL PROGRESSION OF ABDOMINAL AORTIC ANEURYSMS USING 3D+ TULTRASOUND E. Maas, A. Nievergeld, J. Fonken, M. Thirugnanasambandam, M. van Sambeek, R. Lopata 5:12pm - 5:24pm AAA MECHANICS DURING ULTRASOUND PROCEDURES: A PATIENT-SPECIFIC COMPUTATIONAL STUDY M. I. Bracco, M. E. Biancolini, L. Rouet, S. Avril 5:24pm - 5:36pm USING 4D ULTRASOUND IMAGING TO QUANTIFY ARTERIAL WALL PROPERTIES IN VIVO C. Blase, A. Wittek, A. Hegner, W. Derwich, A. Huß 5:36pm - 5:48pm MECHANICAL CHARACTERIZATION OF ABDOMINAL AORTIC ANEURYSMS USING 4D ULTRASOUND AND VIRTUAL FIELDS METHOD M. Thirugnanasambandam, E. J. Maas, A. H. Nievergeld, M. van Sambeek, S. Avril, R. Lopata 5:48pm - 6:00pm US-BASED VOLUME-TIME CURVES OF THE AAA FOR ESTIMATING IN-VIVO THROMBUS COMPRESSIBILITY AND WALL STIFFNESS A. Nievergeld, E. Maas, J. Fonken, M. vanSambeek, F. van de Vosse, R. Lopata	TRO3.8 PATIENT-SPECIFIC MODELLING III Chair: Sebastian Laporte 5:00pm - 5:12pm GENERATING PATIENT GAIT SPECIFIC FINITE ELEMENT MODELS OF THE HAEMOPHILIC ANKLE H. G. Talbott, R. A Wilkins, A. C. Redmond, C. L Brockett, M. Mengoni 5:12pm - 5:24pm INVESTIGATION OF THE EFFECT OF FOOT SOFT TISSUE STIFFENING ON THE PLANTAR CONTACT PRESSURE Z. Kamal, E. E. Hekman, G. Verkerke 5:24pm - 5:36pm VALIDATION OF AN MRI-BASED PERSONALIZED MODEL OF THE SUBTALAR JOINT M. Conconi, A. Pompili, N. Sancisi, A. Leardini, C. Belvedere 5:36pm - 5:48pm A COMPARISON OF FOOT MECHANICS BETWEEN AUTOMATICALLY GENERATED PERSONALISED AND SCALED GENERIC SKELETAL MODELS E. A. Meilak, L. Modenese, C. Stewart 5:48pm - 6:00pm USING CARBON FIBER CUSTOM DYNAMIC ORTHOSES TO PREVENT POST-TRAUMATIC ANKLE OSTEOARTHRITIS K. Anderson, M. Corlett, J. Wilken, D. D. Anderson	TRO4.8 TISSUE ENGINEERING II Chairs: Gwendolen Reilly, Alberto Sensini 5:00pm - 5:12pm TISSUE-ENGINEERED COLLAGENOUS FIBROUS CAP MODELS TO EXPLORE ATHEROSCLEROTIC PLAQUE RUPTURE T. Wissing, K. van der Heiden, S. Serra, A. Smits, C. Bouten, F. Gijsen 5:12pm - 5:24pm FABRICATION OF MAGNESIUM AND STRONTIUM SUBSTITUTED HYDROXYAPATITE- POLYCAPROLACTONE COMPOSITES VIA 3D PRINTING FOR THE USAGE AS BONEFILLER D. Syla, L. Grillini, L. Forte, F. Claeyssens, G. Reilley 5:24pm - 5:36pm IN-VITRO/IN-SILICO MODELLING OF CORE-SHELL STRUCTURES AS ADVANCED BARRIER MODELS N. Guazzelli, L. Cacopardo, A. leva, A. Corti, A. Ahluwalia 5:36pm - 5:48pm TISSUE REMODELING AT THE INTERFACE BETWEEN PYROCARBON INTERPOSITION IMPLANTS AND HUMAN HUMERAL BONE R. Gauthier, G. Ouenzerfi, I. de Gaudemaris, N. Attik, M. Hassler, AM. Trunfio-Sfarghiu 5:48pm - 6:00pm ELECTROSPUN POLYMER GRAFT AS AN OPTION FOR TISSUE REPLACEMENT IN SEVERE SPRING LIGAMENT INJURIES S. Nieto, C. J. Cifuentes, J. C. Cruz, J. Hinojosa
18:00 – 19:00	ESB General Assembly			
20:00 – 23:00	ESB 2022 Congress dinner Venue: Real Companhia Velha Cellars -	address: Azevedo Magalhaes 314, Via No	ova de Gaia. Metro: General Torres	

Porto Hall	Arrabida Hall	Miragaia Hall	S. Joao Hall	
				15:30 – 16:00
				16:00 – 17:00
TRO5.8 ESB CORPORATE MEMBERS SESSION	TRO6.8 CLINICAL AND TRANSLATIONAL BIOMECHANICS / IN SILICO TRIALS III Chairs: Richie Gill, Marco Viceconti 5:00pm - 5:25pm IN SILICO TRIALS TO ASSESS THE SAFETY AND EFFICACY OF NEW TREATMENTS FOR MUSCULOSKELETAL DISEASES M. Viceconti 5:25pm - 5:37pm MARKOV CHAINS WITH PATIENT-SPECIFIC FE MODELS FOR IN SILICO TRIALS OF ANTIRESORPTIVE DRUGS A. A. La Mattina, M. Viceconti 5:37pm - 5:49pm CHANGES IN GAIT PATTERNS AFTER HIP ARTHROPLASTY - COMPARING IMU- AND MARKER-BASED DATA C. Nüesch, P. Ismailidis, D. Koch, K. Stoffel, A. Mündermann	BIOMATERIALS II Chair: Hanna Isaksson 5:00pm - 5:25pm TAILOR-MADE POLYMERS: AN ADDITIONAL DEGREE OF FREEDOM IN THE TUNING OF MECHANICAL PROPERTIES IN TISSUE MODELING G. Ciardelli 5:25pm - 5:37pm ALIGNED ELECTROSPUN FIBRES GUIDE COLLAGEN DEPOSITION TO SUPPORT A LAMELLA-LIKE TWISTED ORIENTATION BY MSCS A. J. Hann, G. C Reilly, N. Green, F. Claeyssens 5:37pm - 5:49pm SURFACE MODIFICATIONS TO PROMOTE THE OSTEOCONDUCTIVITY OF UHWMPE FABRICS FOR A NOVEL BIOMIMETIC ARTIFICIAL DISC PROSTHESIS: AN IN VITRO STUDY C. A. M. Jacobs, E. E. Cramer, A. A. Dias, H. Smelt, S. Hofmann, K. Ito 5:49pm - 6:01pm A FRAMEWORK TOWARDS THE DESIGN OF TUNABLE AND GRADED OPEN-CELL BONE SCAFFOLDS WITH ANISOTROPIC PROPERTIES K. Cheikho, C. Laurent, JF. Ganghoffer	ADVANCE COMPUTING FOR BIOMECHANICS III 5:00pm - 5:12pm CFD SIMULATION OF THA FOR DIFFERENT FEMUR POSITIONS INCLUDING MICROMOTION BETWEEN BONE AND IMPLANT A. Hrouda, M. Vanierschot, L. Capek, M. Mulier, K. Denis 5:12pm - 5:24pm TESTING SIMULATED CARTILAGE BIOMECHANICS TO PREDICT KNEE OSTEOARTHRITIS: DATA FROM THE OSTEOARTHRITIS: INITIATIVE A. Paz, R. K. Korhonen, J. J. García, M. E. Mononen 5:24pm - 5:36pm FLUID-STRUCTURE INTERACTION ANALYSIS OF DESCENDING AORTA AFTER VSRR SURGERY: THE EFFECTS OF GRAFT STIFFNESS G. Nannini, M. C. Palumbo, S. Saitta, A. Caimi, J. D. Humphrey, Y. Wang, L. N. Girardi, M. Gaudino, J. W. Weinsaft, E. Votta, A. Redaelli 5:36pm - 5:48pm IMPLEMENTATION OF SMOOTHED SURFACE, SLIDING CONTACT IN THE VOXEL BASED FINITE ELEMENT SOLVER PAROSOL F. M. Trommer, P. Bhattacharya	17:00 – 18:00
				18:00 – 19:00
				20:00 – 23:00

Wednesday, 29th June 2022

	Archive Hall	Infante Hall	D. Maria Hall	D. Luis Hall
8:30 – 9:45	TR01.9 PATIENT-SPECIFIC MODELLING IV Chair: Claudio Vergari	TR02.9 MUSCULOSKELETAL BIOMECHANICS III: HIP, TRUNK,	TR03.9 IMPLANTS / ORTHOTICS / PROSTHETICS / DEVICES VII: BONE	TRO4.9 MECHANOBIOLOGY III: IN SILICO Chair: Hans Van Oosterwyck
	8:30am - 8:42am CT-BASED FEA AND COMPUTATIONAL FLUID DYNAMICS APPLIED TO SCAFFOLD-BASED RECONSTRUCTION OF A SHEEP MANDIBLE B. M. Ferguson, W. Lewin, H. Zreiqat, J. Clark, Q. Li 8:42am - 8:54am ULTRASOUND-BASED FSI MODELING OF AORTIC ANEURYSMS: IMPACT OF THE AORTIC BIFURCATION AND INLET VELOCITY PROFILE J. Fonken, E. van Engelen, E. Maas,	FOOT Chairs: Ilse Jonkers, Erica Beaucage-Gauvreau 8:30am - 8:42am HIP CONTACT FORCES IN PATIENTS WITH INCREASED FEMORAL ANTETORSION DO NOT DIFFER WITH DIFFERENT GAIT PATTERNS N. Alexander, E. Viehweger, J. Cip, R. G. Brunner, E. De Pieri 8:42am - 8:54am DIFFERENCES IN IMPINGEMENT PATTERNS IN CAM-TYPE HIPS WITH	RESPONSE Chairs: Peter Zioupos, Federico Andrea Bologna 8:30am - 8:42am TRIPLY PERIODIC MINIMAL SURFACE FOR BIOINSPIRED DISSIMILAR MATERIAL INTERFACING M. Cruz Saldivar, E. Tay, E. L. Doubrovski, M. J. Mirzaali, A. A. Zadpoor 8:42am - 8:54am THE ROLE OF THE SOCKET IN BMD LOSS IN TRANSFEMORAL AMPUTEES	8:30am - 8:42am A COUPLED FINITE ELEMENT AND SYSTEMS BIOLOGY MODEL TO STUDY THE ROLE OF MECHANICS AND INFLAMMATION IN KNEE OA S. Mukherjee, R. Lesage, L. Geris 8:42am - 8:54am IDENTIFICATION OF THE MOST IMPORTANT CELLULAR PROCESSES BEHIND IMPAIRED BONE REGENERATION IN TYPE-2 DIABETES M. Jaber, G. Duda, S. Checa 8:54am - 9:06am
	A. Nievergeld, M. van Sambeek, F. van deVosse, R. Lopata 8:54am - 9:06am VALIDATION OF AN IMAGE-BASED APPROACH FOR PATIENT-SPECIFIC ARTERIAL MODELLING IN CORONARY STENTING SIMULATIONS G. Poletti, L. Antonini, P. Tsompou, G. S. Karanasiou, D. I. Fotiadis, I. Patrini, G. Ponnati	SUPERIOR AND ANTERIOR ASPHERICITY OF THE FEMUR A. C. Jones, T. D. Stewart, N. Maher, C. Holton 8:54am - 9:06am COMPARATIVE EFFECTS OF SURGICAL AND NON-SURGICAL THERAPY ON HIP CONTACT FORCE FOR FEMOROACETABULAR IMPINGEMENT SYNDROME	J. L. Zavaleta Ruiz, S. Dimartino, L. Hutton, P. Pankaj 8:54am - 9:06am INCIDENCE OF PELVIC BONE OVER THE STRESS STATE AT THE RESIDUAL LIMB/SOCKET INTERFACE OF TRANSFEMORAL AMPUTEES J. Atehortua C., V. Mejía Gallón, J. Ramírez	EMERGENCE OF BONE REMODELLING BEHAVIOUR FROM A MICRO- MULTIPHYSICS AGENT-BASED MODEL J. J. Kendall, D. Boaretti, C. Ledoux, F. C. Marques, E. Wehrle, R. Müller 9:06am - 9:18am BIOMECHANICAL MODEL OF BONE REMODELING COUPLED WITH
	L. Petrini, G.Pennati 9:06am - 9:18am EVALUATING THE EFFECT OF COMPUTATIONAL DOMAIN REDUCTION IN ASCENDING AORTA SIMULATIONS A. Martinez, L. Geronzi, M. Daniel, P. Escrig, J. Tomasi, M. Rochette, M. E. Biancolini	A. Nasseri, L. Diamond, T. Savage, T. Grant, M. Hall, K. Bennell, J. Eyles, L. Spiers, D. Hunter, D. Lloyd, D. Saxby 9:06am - 9:18am SINERGY-BASED MULTIBODY KINEMATICS OPTIMIZATION TO TRACK ALL THE FOOT BONES WITH A STANDARD GAIT PROTOCOL A. Pompili, M. Conconi, N. Sancisi,	9:06am - 9:18am VALIDATED FINITE ELEMENT SIMULATION OF POROUS TITANIUM SAMPLES UNDER FATIGUE LOADING FOR DESIGN OPTIMIZATION A. Vautrin, J. Aw, E. Attenborough, P. Varga 9:18am - 9:30am LONGITUDINAL FUNCTIONAL ASSESSMENT OF A TRANSFERMORAL	ADVANCED DISCRETIZATION METHODS M. Peyroteo, J. Belinha, R. Natal 9:18am - 9:30am THE INFLUENCE OF WNT PATHWAY IN BONE REMODELLING AND CALCIUM CONCENTRATION IN MICROGRAVITY CONDITIONS A. Pica, A. Marinozzi, F. Marinozzi,
	9:18am - 9:30am PATIENT-SPECIFIC PRE- AND POST- SURGICAL STOMACH MODELS 1. Toniolo, A. Berardo, S. Perretta, G. Quero, C. Fiorillo, E. L. Carniel 9:30am - 9:42am ON THE USE OF DIGITAL TWIN TECHNOLOGY ARIELLE FOR THE DEVELOPMENT OF PERINATAL LIFE SUPPORT SYSTEMS B. G. van Willigen, M. B. van der Hout-vander Jagt, W. Huberts, F. N. van de Vosse	9:18am - 9:30am REFINING THE OXFORD FOOT MODEL TO DESCRIBE THE KINEMATICS OF THE MEDIAL LONGITUDINAL ARCH J. Uhan, A. Kothari, A. Zavatsky, J. Stebbins 9:30am - 9:42am VALIDATION OF AN ELECTROMYOGRAPHY-DRIVEN MUSCULOSKELETAL MODEL FOR TRUNK MECHANICAL ANALYSIS A. Moya-Esteban, H. van der Kooij, M. Sartori	ASSESSMENT OF A TRANSFERMORAL AMPUTEE PATIENT TREATED WITH OSSEOINTEGRATION SURGERY S. Di Paolo, D. Alesi, A. I. Mirulla, E. Gruppioni, S. Zaffagnini, L. Bragonzoni 9:30am - 9:42am THE INFLUENCE OF SCREW CONFIGURATIONS ON LCP UNDER THE TIME-DEPENDENT CALLUS HEALING PROCESS Z. Li, Z. Ding, S. Zhu, Z. Wu	F. Bini 9:30am - 9:42am DISRUPTED OSTEOCYTE CONNECTIVITY AND MECHANOSENSATION IN BONE WITH AGING AND DEFECTIVE TGF-B SIGNALLING S. Verbruggen, C. Schurman, T. Alliston
09:45 – 10:15	Coffee break			

12

S. Joao Hall

SPORT BIOMECHANICS I IMPACT / INJURY BIOMECHANICS SCAN MISSION CANDING HORSE SAME STATE AND COUPLED APPROACHES FOR MANAGEMENT OF STRINING IN FEMORACE STORM MANAGEMENT OF STRINING IN FEMORACE STRINING AND HIS STRINING IN FEMORACE STRINING IN FEMORA	i oi to iiaii	Allabiaa ilali	Milagala Ilali	5. Juan Hall	
R. Barrett, L. Diamond A MULTIMODAL FRAMEWORK FOR EVALUATING THE EFFICACY OF ORTHOPAEDIC IMPLANTS IN A MULTIMODAL FRAMEWORK FOR EVALUATING THE EFFICACY OF ORTHOPAEDIC IMPLANTS IN A SIDEWARY STALL IMPACT BONE FORCES DURING AN HORIZONTAL DECELERATION TASK IN ELITE AT HLETES R. B. Mateus, V. Ferrer-Roca, F. Joáo, A. P. Veloso B. 54am - 9.06am A. P. Veloso M. ECHANICAL CARACTERIZATION OF A KNEE COMPRESSION FRACTURE BY V-SPINE ANGLE AND GROUND REACTION FORCES IN FAST BOWLING IN CRICKET V. SPINE ANGLE AND GROUND R. E. Ferdinands, U. Singh 9.06am - 9.18am P.9.31am EXPERIMENTAL STUDY OF CERVICAL SPINEARING YANG MECHANICS IN LATERAL HEAD IMPACT IN CREASED JOINT ANGLES IN PROFESSIONAL COMPARED TO NOVICE LATIN DANCERS C. Egner, HB. Schmiedmayer, H. Kainz P. 18am - 9.30am A. P. Sommand CHANGE OF DIRECTION IN ANTERIOR CRUCIARE I EJGMENT IN JURD FEMALE FOOTBALLERS A. Kuch, R. Tisserand, F. Durand, J. Monner THE RELIABILITY OF A NOVEL 3D MOTION CAPTURE PROFOCOL FOR THE RELIABILITY OF A NOVEL BOMOTION CAPTURE PROFOCOL FOR THE RELIABILITY OF A NOVEL 3D MOTION CAPTURE PROFOCOL FOR THE RELIABILITY OF A NOVEL 3D MOTION CAPTURE PROFOCOL FOR THE RELIABILITY OF A NOVEL 3D MOTION CAPTURE PROFOCOL FOR TISTEP SOCCER KICK KINEMANICS	SPORT BIOMECHANICS I Chairs: Hans Kainz, António Prieto Veloso 8:30am - 8:42am HIP CONTACT FORCES DURING SPRINTING IN FEMOROACETABULAR	IMPACT / INJURY BIOMECHANICS I Chairs: David Mitton, Ciaran Simms 8:30am - 8:55am DIGITAL TWINS AND COUPLED APPROACHES FOR MANAGEMENT OF TIBIAL PLATEAU FRACTURE	SKIN BIOMECHANICS Chair: Jérôme Molimard, Michael Crichton 8:30am - 8:55am SKIN — AN ACCESSIBLE WINDOW TO HEALTH	INSPIRATIONAL KEY NOTE LECTURE - HOW TO COMMUNICATE SCIENCE Lecturer: Joana Lobo Antunes,	8:30 – 9:45
	B. Goncalves, E. Meinders, D. Saxby, R. Barrett, L. Diamond 8:42am - 8:54am MUSCLE CONTRIBUTIONS TO KNEE BONE-ON-BONE FORCES DURING AN HORIZONTAL DECELERATION TASK IN ELITE ATHLETES R. B. Mateus, V. Ferrer-Roca, F. João, A. P. Veloso 8:54am - 9:06am V-SPINE ANGLE AND GROUND REACTION FORCES IN FAST BOWLING IN CRICKET R. E. Ferdinands, U. Singh 9:06am - 9:18am HIGHER JOINT LOADING DUE TO INCREASED JOINT ANGLES IN PROFESSIONAL COMPARED TO NOVICE LATIN DANCERS C. Egner, HB. Schmiedmayer, H. Kainz 9:18am - 9:30am A POSTURAL STRATEGY AT STRING RELEASE IN ELITE ARCHERS A. Kuch, R. Tisserand, F. Durand, T. Monnet 9:30am - 9:42am THE RELIABILITY OF A NOVEL 3D MOTION CAPTURE PROTOCOL FOR THE ANALYSIS OF INSTEP SOCCER KICK KINEMATICS	8:55am - 9:07am A MULTIMODAL FRAMEWORK FOR EVALUATING THE EFFICACY OF ORTHOPAEDIC IMPLANTS IN A SIDEWAYS FALL IMPACT E. Bliven, A. Fung, I. Fleps, A. Baker, B. Helgason, P. Guy, P. Cripton 9:07am - 9:19am MECHANICAL CARACTERIZATION OF A KNEE COMPRESSION FRACTURE BY H-DVC ON A CLINICAL CT-SCAN M. Severyns, T. Vendeuvre, K. Aubert, V. Valle, A. Germaneau 9:19am - 9:31am EXPERIMENTAL STUDY OF CERVICAL SPINE INJURY AND KINEMATICS IN LATERAL HEAD IMPACT MH. Beausejour, N. Bailly, W. Wei, L. Troude, P. Panichelli, PJ. Arnoux 9:31am - 9:43am CHANGE OF DIRECTION BIOMECHANICS AND COORDINATION IN ANTERIOR CRUCIATE LIGAMENT- INJURED FEMALE FOOTBALLERS S. Di Paolo, L. Bragonzoni, A. Grassi,	8:55am - 9:07am CHARACTERISING THE MECHANICAL PROPERTIES OF SKIN WOUNDS S. Medina-Lombardero, J. Cash, B. Reuben, M. Crichton 9:07am - 9:19am COMBINED MEASUREMENT OF FRICTION AND THROUGH- THICKNESS DEFORMATION ON EX VIVO SKIN SAMPLES B. Eydan, B. Pierrat, N. Curt, H. Zahouani, J. Molimard 9:19am - 9:31am TENSILE TESTING OF CELL SHEETS: AN EXPERIMENTAL APPROACH M. G. Fernandes, M. D. Malta, A. André,		

Miragaia Hall

Arrabida Hall

Porto Hall

Wednesday, 29th June 2022

	Archive Hall	Infante Hall	D. Maria Hall	D. Luis Hall
10:15 –11:40	TR01.10 CARDIOVASCULAR BIOMECHANICS VIII: MULTISCALE COMPUTATIONAL MODELING Chair: Fancto Chascagne Disea Callo	TRO2.10 MUSCULOSKELETAL BIOMECHANICS IV:METHODS Chairs: Claudia Mazzà, Simon Herger	TR03.10 HARD TISSUE BIOMECHANICS IV: BONE REMODELLING, AND DISEASES Chair: Enrice Dell'Ara, Alexandra Tito	TRO4.10 MECHANOBIOLOGY IV: IN SILICO Chairs: Hans Van Oosterwyck, Daphne Weihs
	Chairs: Fanette Chassagne, Diego Gallo 10:15am - 10:40am OPPORTUNITIES IN MULTISCALE AND MULTIPHYSICS HUMAN HEART MODELING M. Peirlinck 10:40am - 10:52am THE INFLUENCE OF THE ORTHOTROPIC TISSUE IN A ELECTROMECHANICAL HEART	10:15am - 10:40am BIOMECHANICS OF CRANIOFACIAL GROWTH M. Moazen 10:40am - 10:52am TENDON COMPLIANCE AFFECTS TIME-SERIES ENERGY EXPENDITURE A. I. Luis Pena, M. Afschrift, F. De Groote, E. M. Gutierrez-Farewik	Chairs: Enrico Dall'Ara, Alexandra Tits 10:15am - 10:27am EFFECTIVENESS OF ALTERNATING PTH AND MECHANICAL LOADING TREATMENT IN AN OVARIECTOMISED MOUSE MODEL V. S. Cheong, B. Roberts, V. Kadirkamanathan, E. Dall'Ara 10:27am - 10:39am HOMOGENIZED-FE-BASED INVERSE	10:15am - 10:27am A 3D COMPUTATIONAL MODEL OF AORTIC VALVE INTERSTITIAL CELL CONTRACTILE BEHAVIOR WITHIN A PEG HYDOGEL MEDIUM A. Khang, M. S. Sacks 10:27am - 10:39am AGENT — BASED MODEL OF VASCULOGENESIS INCLUDING CELL — ECM INTERACTIONS
	MODEL D. Holz, D. Martonova, E. Schaller, M. T. Duong, M. Alkassar, S. Leyendecker 10:52am - 11:04am USING THE DIGITAL TWIN OF HUMAN	10:52am - 11:04am CALIBRATION OF A NEUROMUSCULOSKELETAL MODEL AT THE JOINT TORQUE AND JOINT STIFFNESS LEVELS SIMULTANEOUSLY C. P. Cop, A. C. Schouten, B. Koopman,	BONE REMODELING: MODIFIED OPTIMIZATION CRITERION AND EVALUATION ON THE DISTAL RADIUS 5. Bachmann , D. H. Pahr, A. Synek 10:39am - 10:51am	A. Carrasco-Mantis, T. Alarcón, J. A. Sanz-Herrera 10:39am - 10:51am THE ROLE OF OUTER-VASCULAR MECHANICS ON SPROUTING
	FETAL HEART TO PREDICT OUTCOMES OF A FETAL HEART INTERVENTION L. E. Green, W. X. Chan, A. Tulzer, G. Tulzer, C. H. Yap	M. Sartori 11:04am - 11:16am ESTIMATING A SINGLE MAXIMUM MUSCLE-TENDON LENGTH FROM	MICRO-FE DERIVED MECHANICAL PROPERTIES FOR TRABECULAR BONE REMODELING AND ADAPTATION UNDER LOADING D. Boarreti, F. C. Marques, J. J. Kendall,	ANGIOGENESIS: AN IN SILICOSTUDY C. Dazzi, J. Mehl, G. N. Duda, S. Checa 10:51am - 11:03am NUMERICAL AND EXPERIMENTAL
	11:04am - 11:16am COMPUTATIONAL STUDY ON TWO IDEALIZED MODELS OF THE LEFT VENTRICLE WITH DIFFERENT MYOFIBER ARCHITECTURES	DISCRETISED MUSCLES C. F. Hayford, E. Montefiori, E. Pratt, C. Mazzà 11:16am - 11:28am QUANTITATIVE VALIDATION OF A	G. A. Kuhn, E. Wehrle, Y. D. Bansod, R. Müller 10:51am - 11:03am DAMAGE MECHANICS OF TYPE-2	APPROACH TO STUDY THE RESPONSE OF YAP AND NPC TO DIFFERENT MECHANICAL SIGNALS S. Saporito, C. F. Natale, C. Menna, P. A. Netti, M. Ventre
	K. Osouli, F. De Gaetano, P. Zunino, M. L. Costantino 11:16am - 11:28am IMPACT OF HYPERTENSION AND ARCH MORPHOLOGY ON AORTIC	DEEP LEARNING BASED MARKERLESS MOTION CAPTURE SYSTEM T. Templin, T. Eliason, D. Chambers, N. Louis, O. Medjaouri, K. Saylor,	DIABETIC TRABECULAR BONE SUBJECT TO MONOTONIC AND CYCLIC LOADING M. Britton, J. Schiavi, T. J. Vaughan 11:03am - 11:15am	11:03am - 11:15am MAGNETO-ACOUSTIC INTERACTION IN MAGNETIC NANOSYSTEMS R. Marqués , A. Ashofteh Yazdi, J. Melchor, R. Ibarra, G. Rus
	HEMODYNAMICS: A PRELIMINARY NUMERICAL ANALYSIS M. A. D'Attimo, A. Caimi, M. Marrocco-Trischitta, F. Sturla, A. Redaelli	D. Nicolella 11:28am - 11:40am SMART FLEXIBLE GARMENT AND RAPID NEUROMUSCULOSKELETAL MODELLING FOR FAST AND ACCURATE CLINICAL DECISION-	IN END-STAGE KNEE OSTEOARTHRITIS THE SUBCHONDRAL BONE MICROARCHITECTURE OF THE TIBIAL PLATEAU IS CORRELATED TO THAT OF THE DISTAL FEMUR F. Azari, W. Colyn, J. Bellemans, L. Scheys, G. H. van Lenthe	11:15am - 11:27am AGENT-BASED MODEL OF LONG- TERM DISEASE PROGRESSION IN DUCHENNE MUSCULAR DYSTROPHY K. Crump, S. Peirce-Cottler, S. Blemker
		MAKING D. Simonetti , B. Koopman, S. Massimo	11:15am - 11:27am NEW INSIGHTS INTO HIGH- RESOLUTION STRAIN FIELDS OF TRABECULAR BONE USING DIGITAL IMAGE CORRELATION N. Amraish, D. Pahr	11:27am - 11:39am IN SILICO AVATARS OF CELLS TO PREDICT AND DRIVE CELL MIGRATION ON TRAVELLING WAVES JL. Milan, M. Vassaux, L. Pieuchot, K. Anselme, I. Manifacier
			11:27am - 11:39am SITE-MATCHED MICROPILLAR COMPRESSION AND RAMAN SPECTROSCOPY TO ASSESS JAW BONE QUALITY T. Kochetkova, A. Groetsch, C. Peruzzi, M. Indermaur, S. Remund, B. Neuenschwander, J. Hofstetter, B. Bellon, J. Michler, P. Zysset, J. Schwiedrzik	

11:45 – 12:30

Keynote lecture 3

MODELLING THE HUMAN NEUROMUSCULAR SYSTEM ACROSS SPATIO-TEMPORAL SCALES FOR A NEW CLASS OF MOVEMENT ENHANCING TECHNOLOGIES, Massimo Sartori Chairs: Jérôme Noailly, Paulo Rui Fernandes

Porto Hall	Arrabida Hall	Miragaia Hall	S. Joao Hall	
TRO5.10 SPORT BIOMECHANICS II Chairs: António Prieto Veloso, Joao Paulo Vilas-Boas	TR06.10 IMPACT / INJURY BIOMECHANICS II Chairs: David Mitton, Ciaran Simms 10:15am - 10:40am	TR07.10 ERGONOMICS / OCCUPATIONAL BIOMECHANICS / REHABILITATION I Chairs: Margit Gröhler, Xuguang Wang	TR08.10 BIOFLUID AND TRANSPORT I Chairs: Frans van de Vosse, Junfeng Zhang	10:15 –11:4
10:15am - 10:27am CONTRIBUTIONS TO THE SHAPE OF THE FORCE-VELOCITY RELATIONSHIP IN SIMULATIONS OF LOADED SQUAT JUMPS S. J. Allen	MODELLING BLAST INJURY; FROM CLINICAL DATA TO PATHOPHYSIOLOGY AND PROTECTION S. Masouros	10:15am - 10:40am EXPERIMENTAL AND BIOMECHANICAL MODELING INVESTIGATIONS FOR UNDERSTANDING SEATING DISCOMFORT	10:15am - 10:40am COMPUTER MODELLING AND INVESTIGATIONS OF CAPSULE DYNAMICS IN FLOWS: MEMBRANE VISCOSITY EFFECT J. Zhang	
10:27am - 10:39am A KINEMATIC ANALYSIS OF THE 10- BALL BREAK IN PROFESSIONAL POOL BILLARDS <i>P. Kornfeind, T. Boindl, A. Baca</i>	10:40am - 10:52am TOWARDS COMPUTATIONAL MODELLING OF ACTIVE RESPONSE IN CYCLIST FALLS FROM IN-THE-WILD FOOTAGE K. Gildea, C. Simms	X. Wang 10:40am - 11:05am EMMA4DRIVE - DIGITAL HUMAN TWINS FOR EVALUATING ERGONOMICS AND SAFETY IN NEW	10:40am - 10:52am UMBILICAL CORDS ABNORMALITIES CLASSIFICATION BASED ON FLOW SIGNALS FROM DOPPLER ULTRASOUND SIMULATOR	
10:39am - 10:51am DO FATIGUE-INDUCED CHANGES IN COGNITIVE PERFORMANCE RELATE TO CHANGES IN KNEE MECHANICS? F. Bertozzi, P. D. Fischer, F. Aflatounian, K. A. Hutchison, M. Galli, M. Tarabini, C. Sforza, S. M. Monfort	10:52am - 11:04am SIMULATION OF BICYCLE ACCIDENTS USING HUMAN BODY MODELS K. Brolin, V. Alvarez, AK. Säther, D. Olsson, H. Wendelrup 11:04am - 11:16am	MOBILITY SOLUTIONS J. Linn, J. Fehr 11:05am - 11:17am MOTION ANALYSIS OF THERAPEUTIC CLIMBING: A REHABILITATION TOOL FOR CHILDREN WITH CEREBRAL PALSY	S. Naftali, Y. Nareznoy Ashkenazi, A. Ratnovsky 10:52am - 11:04am NEAR WALL DYNAMICS OF A TILTED LIGHTHOUSE RETURN CANNULA F. Fiusco, L. M. Broman, L. PrahlWittberg	— Т- IS
10:51am - 11:03am FINGERBOARD HANGING LOCK-OFFS: REFINING PRACTICE GUIDELINES FOR CLIMBERS J. Exel, O. Froschauer, D. Deimel,	FINITE ELEMENT — SMOOTH	C. Monoli, G. Simoni, J. A Tuhtan, E. Palermo, M. Galli, A. Colombo 11:17am - 11:29am MUSCLE ACTIVITY ASSOCIATED WITH PERFORMING ROBOT-ASSISTED AND	11:04am - 11:16am AN IN-SILICO PIPELINE FOR PATIENT- SPECIFIC HAEMODYNAMIC ANALYSIS OF THE AORTA S. Black, C. Maclean, P. Hall Barrientos,	
A. Baca, H. Kainz 11:03am - 11:15am FINITE ELEMENT MODELLING OF SPORTS FOOTWEAR GRIP PERFORMANCE ON WET HARD SURFACES	11:16am - 11:28am SIMULATING HEAD-FIRST IMPACT IN SPORT: A HYBRID MULTIBODY AND FINITE ELEMENT HEAD AND NECK MODEL T. Holzinger, J. Martinek, D. Cazzola, B. Sagl	CONVENTIONAL LAPAROSCOPY A. Shugaba, J. Lambert, H. Nuttall, D. Subar, C. Gaffney, T. Bampouras	K. Ritos, A. Kazakidi	
L. Sissler, J. Gringet-Charre, K. Beschorner, T. Tarrade	11:28am - 11:40am BIOMECHANICAL BEHAVIOUR OF THE			
11:15am - 11:27am ACCURACY OF A NEW LOCAL POSITIONING SYSTEM IN OBTAINING SPEED AND ACCELERATION DURING GAME SPORTS MOVEMENTS	TRANSVERSE LIGAMENT OF THE ATLAS: AN IN VITRO EXPERIMENTAL ANALYSIS S. Laporte, S. Persohn, B. Sandoz			
GAME SPORTS MOVEMENTS P. X. Fuchs, YC. Chou, WH. Chen, N. J. Fiolo, TY. Shiang				

11:45 – 12:30

	Wednesday, 29 th Jun	ne 2022		
12:30 – 13:15	Lunch break			
13:15 – 14:00	Poster sessions: PS13 - PS18			
14:00 – 15:00	Best Doctoral Thesis Award Chairs: Markus Heller, Ilse Jonkers			
15:00 – 15:30	Coffee break			
15:30 – 16:45	TR01.12	TR02.12	TR03.12	TR04.12
	CARDIOVASCULAR IX: IMAGE- BASED BIOMECHANICS Chairs: Fanette Chassagne, Diego Gallo	MUSCULOSKELETAL BIOMECHANICS V: KNEE AND OTHERS	IMPLANTS / ORTHOTICS / PROSTHETICS / DEVICES VIII: MULTIPLE TOPICS	ANIMAL AND PLANT BIOMECHANICS Chairs: Christian Peham, Balázs Gerics
	3:30pm - 3:42pm DECIPHERING VORTICITY IN THE ABDOMINAL AORTIC ANEURYSM V. Mazzi, K. Calò, D. Gallo, A. Iollo, U. Morbiducci	Chairs: Annegret Mündermann, Claude Fiifi Hayford 3:30pm - 3:42pm A NEW GENERALIZED CONTINUUM APPROACH TO MODEL SPINAL	Chairs: Peter Varga, Mauricio Cruz Saldivar 3:30pm - 3:42pm A LUBRICIN-BINDING COATING FOR CARTILAGE RESURFACING IMPLANTS	3:30pm - 3:42pm A COMPUTATIONAL MODEL OF THE ZEBRAFISH HEART ELECTROPHYSIOLOGY L. Cestariolo, G. Luraghi,
	3:42pm - 3:54pm PREDICTION OF ANALOG THROMBI MECHANICAL PROPERTIES, COMPOSITION, AND CONTRACTION USING CT IMAGING	GROWTH N. M. Castoldi, M. Antico, M. Martin, P. Pivonka, V. Sansalone 3:42pm - 3:54pm EXPERIMENTAL INVESTIGATION OF	TO REDUCE FRICTION A. H. A. Damen, C. C. van Donkelaar, P. K. Sharma, T. A. Schmidt, K. Ito 3:42pm - 3:54pm LOAD TRANSFER IN CUSTOM MADE	P. L'Eplattenier, J. F. Rodriguez Matas 3:42pm - 3:54pm LAMENESS INFLUENCES BREAKOVER DURATION IN HORSES E. V. Briggs, C. Mazzà
	J. M. H. Cruts, JA. Giezen, K. van Gaalen, R. Beurskens, Y. Ridwan, M. L. Dijkshoorn, H. M. M. van Beusekom, N. Boodt, A. vander Luqt, F. Gijsen, R. Cahalane	THE FRACTURE MECHANICS OF FEMURS OF ZUCKER DIABETIC FATTY (ZDF) RATS G. E Monahan , J. Schiavi-tritz,	IMPLANT FOR OSTEOCHONDRAL LESION, A FINITE ELEMENT STUDY A. Ramos , M. Vieira	3:54pm - 4:06pm HISTOMORPHOMETRIC ANALYSIS OF CANINE TRABECULAR BONE IN THE
	3:54pm - 4:06pm UNIVERSAL LEFT ATRIAL APPENDAGE COORDINATES TO	T. J. Vaughan 3:54pm - 4:06pm INFLUENCE OF LIMB ALIGNMENT	3:54pm - 4:06pm BIOMECHANICAL EVALUATION OF A NOVEL BIOMIMETIC ARTIFICIAL DISC PROSTHESIS IN CANINE CERVICAL	OSTEOPOROTIC CONTEXT E. Kostenko , A. Pockevičius, A.Maknickas

COMPARE AND CLASSIFY

PHENOTYPIC FLOW PATTERNS J. Dueñas-Pamplona, A. Gonzalo,

S. F. Bifulco, P. M. Boyle, E. McVeigh, A. M. Kahn, P. Martínez-Legazpi, J. García García, J. Sierra-Pallares, M. García-Villalba, Ó. Flores, J. Bermejo, J. C. del Álamo

4:06pm - 4:18pm

PATIENT-SPECIFIC FLOW SIMULATIONS OF A DISSECTED AORTA INFORMED BY 4D FLOW MRI: THE IMPACT OF SEGMENTAL **ARTERIES**

C. Stokes, F. Haupt, D. Becker, V. Muthurangu, H. von Tengg-Kobligk, S. Balabani, V. Diaz-Zuccarini

4:18pm - 4:30pm

4D FLOW MRI & NETWORK-BASED ANALYSIS OF THE HEMODYNAMIC CORRELATION PERSISTENCE LENGTH IN THE HEALTHY AORTA

K. Calò, A. Guala, D. Gallo, J. Rodriguez Palomares, S. Scarsoglio, L. Ridolfi, U. Morbiducci

4:30pm - 4:42pm

CALIBRATION OF THE MECHANICAL **BOUNDARY CONDITIONS OF A** THORACIC AORTA MODEL INCLUDING THE HEART MOTION EFFECT

L. Geronzi, A. Martinez, M. E. Biancolini, M. Rochette, O. Bouchot, A. Lalande, P. P. Valentini

AND KNEE JOINT LOADING ON CONDYLAR KINEMATICS USING DYNAMIC VIDEOFLUOROSCOPY

B. Postolka, O. Ulrich, W. R. Taylor, R. List, P. Schütz

4:06pm - 4:18pm

CHARACTERISING THE RELATIONSHIP BETWEEN KNEE BONE GEOMETRY AND PASSIVE KINEMATICS

D. O'Rourke, F. Bucci, W. Burton, R. Al-Dirini, M. Taylor, S. Martelli

4:18pm - 4:30pm

VARIATION IN KNEE CONTACT MECHANICS DUE TO ANATOMY

J. Yao, G. Day, N. Wijayathunga, A. Jones, R. Wilcox, M. Mengoni

4:30pm - 4:42pm

HIGH TIBIAL OSTEOTOMY NORMALIZES KNEE AMBULATORY LOADS

E. De Pieri, C. Nüesch, G. Pagenstert, E. Viehweger, C. Egloff, A. Mündermann CADAVERIC SPINES

C. A. M. Jacobs, R. J. Doodkorte, S. A. Kamali, A. M. Abdelgawad, S. Ghazanfari, M. A. Tryfonidou, J. Arts, B. P. Meij, K. Ito

4:06pm - 4:18pm

NOVEL BIODEGRADABLE CAROTID GRAFT: EXPERIMENTAL ASSESSMENT THROUG HAN ANIMAL TRIAL

A. Hendrickx, M. Ghasemi, T. Vervenne, T. Langenaeken, H. Bauer, H. Fehervary, M.Cox, P. Claus, F. Rega, N. Famaey, B. Meuris

4:18pm - 4:30pm

INTEGRATION OF MUSCULOSKELETAL AND MODEL ORDER REDUCED FE SIMULATION FOR PASSIVE ANKLE FOOT ORTHOSIS DESIGN

D. Scherb, P. Steck, S. Wartzack, J. Miehling

4:30pm - 4:42pm

HIGH-FIDELITY FINITE ELEMENT STENT-GRAFT MODELING

A. Ramella, F. Migliavacca, J. F. Rodriguez Matas, F. Dedola, M. Conti, F. Heim, S. Allievi, D. Bissacco, M. Domanin, S. Trimarchi, G. Luraghi

12:30 – 13:15 13:15 – 14:00 14:00 – 15:00

15:00 – 15:30 15:30 – 16:45

TDOS 42	TD0 (42	TD07.40	TD00.42
TRO5.12 SPORT BIOMECHANICS III Chairs: Joao Paulo Vilas-Boas, Hans Kainz	TR06.12 IMPACT / INJURY BIOMECHANICS III Chair: David Mitton	TRO7.12 ERGONOMICS / OCCUPATIONAL BIOMECHANICS / REHABILITATION II Chairs: Margit Gföhler, Xuguang Wang	TRO8.12 BIOFLUID AND TRANSPORT II Chairs: Frans van de Vosse, Junfeng Zhang
3:30pm - 3:42pm BALL-FINGER POSITIONING FOR ACCURATE BASEBALL PITCHING A. Kusafuka, K. Nishikawa, N. Tsukamoto, K. Kudo	3:30pm - 3:42pm BIOMECHANICAL STUDY OF ELECTRIC SCOOTER FALLS M. Fournier, N. Bailly, A. Schäuble, Y. Petit	3:30pm - 3:55pm INDIVIDUALIZED VS. POPULATION- BASED MUSCULOSKELETAL SIMULATION FOR MEDICAL AND PRODUCT ENGINEERING	3:30pm - 3:42pm THROMBUS FORMATION IN A STENOTIC CHANNEL; A VISCOELASTIC MATERIAL MODEL M. Rezaeimoghaddam, O. Dhaenens,
3:42pm - 3:54pm GROUND REACTION FORCE PREDICTION DURING RUNNING USING A FULL-BODY MULTIBODY MODEL G. Marta, J. Folgado, C. Quental, F. G. Pinto	3:42pm - 3:54pm E-SCOOTER CRASH SCENARIO AND KINEMATICS: ANALYSIS OF 112 CRASH VIDEOS N. Bailly, S. Honore, Y. Petit, A. Naaim, A. Muller, W. Wei 3:54pm - 4:06pm	J. Miehling 3:55pm - 4:07pm TOWARDS THE LEARNING OF HUMAN-SEAT INTERACTIONS FOR RUNTIME-EFFICIENT HUMAN MODELS BASED ON PRESSURE DISTRIBUTION	A. Germain, F. N van de Vosse 3:42pm - 3:54pm STUDY OF THE FLUID BEHAVIOUR IN 3D PRINTED MACROSCAFFOLDS USING CFD ANALYSIS AND PIV T. Baumgartner, T. Yorov, M. Bösenhofer, O. Guillaume,
3:54pm - 4:06pm EFFECT OF DIFFERENT PLAYERS' MOTION MODELS ON LINEAR AND NON-LINEAR MEASURES OF SPACE CONTROL IN FUTSAL J. Bischofberger, J. Exel, B. Travassos, J. Sampaio, A. Baca	PELVIC SUBCUTANEOUS ADIPOSE TISSUE THICKNESS AND OUTER SHAPE CHANGE WITH POSITION FOR NUMERICAL MODELING D. Hanesch, J. Muehlbauer, E. C. Sattler, N. Moellhoff, R. E. Giunta, S. Peldschus, S. Schick	D. N. Fahse, M. Roller, F. Kempter, J. Fehr 4:07pm - 4:19pm FE MODELING AND SIMULATION OF THE CUPULA DEFORMATION OF A SEMICIRCULAR CANAL IN A CLINICAL ROUTINE	A. Ovsianikov, M. Harasek, M. Gföhler 3:54pm - 4:06pm HIGH DENSITY MICROFLUIDIC TRAP ARRAY GEOMETRIC OPTIMIZATION VIA COMPUTATIONAL FLUID DYNAMICS STUDY N. Ruyssen, J. Fattaccioli,
4:06pm - 4:18pm APPLYING PRINCIPAL COMPONENT ANALYSIS TO CHARACTERIZE THE BALANCING ABILITY OF ELITE SYNCHRONIZED ICE SKATERS Z. Palya, B. Petro, R. M Kiss	4:06pm - 4:18pm BIOMECHANICAL EVALUATION OF THE SPATIAL CONFIGURATIONS OF STABILIZER USED IN DISTAL HUMERUS FRACTURE TREATMENT A. Kruszewski, P. Piekarczyk, S. Piszczatowski	M. Blaise, D. Baumgartner, A. Charpiot	MC. Jullien, R. Allena
4:18pm - 4:30pm THE INFLUENCE OF SEX, AGE AND PEAK KNEE ISOKINETIC TORQUE ON SINGLE LEG HOP DISTANCE S. Herger, L. Bühl, C. Nüesch, S. Müller, C. Egloff, A. Mündermann	4:18pm - 4:30pm CHANGES IN LOADING DURING FRACTURE HEALING DO NOT IMPACT BONE MICROARCHITECTURE OF THE CONTRALATERAL RADIUS		
	D. Whittier , M. Walle, P. Christen, P. Atkins, C. Collins, M. Blauth, K. Lippuner, R. Müller		
	4:30pm - 4:42pm DEVELOPMENT OF A SIMPLIFIED HUMAN THORACIC FE MODEL FOR BLUNT IMPACT AND RELATED TRAUMA M. Chaufer, R. Delille, B. Bourel,		

C. Marechal, F. Lauro, O. Mauzac,

S. Roth

INTERNATIONAL SYMPOSIUM ON RESEARCH AND ENTREPRENEURSHIP

Chairs: Marta Campos Ferreira, Faculdade de Engenharia da Universidade do Porto João Manuel R.S. Tavares, Faculdade de Engenharia da Universidade do Porto

The symposium is focused on stimulating innovation and entrepreneurship among Biomechanics researchers, and offers them opportunities to start, to grow and to scale up their ideas for businesses. The ultimate goal is to contribute to the development of a Biomechanics ecosystem and to foster a culture of entrepreneurship in the academic Biomechanics community.

Pre-course "Ideation"

Sunday | 26th June 2022 | 10:00 – 12:00 D. Maria Hall

This course aims to increase the impact of biomechanics on society, stimulating entrepreneurship and raising awareness of the processes of creativity, generation of ideas and value propositions. During this course societal challenges related with biomechanics, such as ageing, chronicle diseases, physical activity, and sports, will be discussed. This session will be held by Everythink (www.everythink.com), a design studio from Porto.

Round Table on Technology Transfer in Biomechanics

Monday | 27th June | 17:00 – 18:00 Arrabida Hall

This round table will bring together representatives from a technology transfer office, from academia, from industry and from a research foundation. They will share their views and experiences on transfer of outcomes of biomechanics studies which will serve as a source of inspiration for the delegates.

Organizer and moderator:

Jos Vander Sloten, KU Leuven

Speakers:

Tine Van Lommel, Leuven Research and Development Maria Oliveira, IPTEC Porto Behnam Esfandiar, Materialise NV Markus Windolf, AO Foundation Prof. Wafa Skalli, ParisTech Ricardo Moura, CEO Wisify Tech Solutions

Start-up competition

Researchers developing biomechanics solutions will present their ideas to the general public, experts and prospective investors in a dedicated space for pitches. The aim of this initiative is to promote innovative ideas among the wider public, raise awareness about innovation among professionals and link the different Technology Readiness Level in solutions with their deployment.

Inspirational Keynote Lecture "How to Communicate Science"

Wednesday | 29th June | 8:30 – 9:30 S. Joao Hall

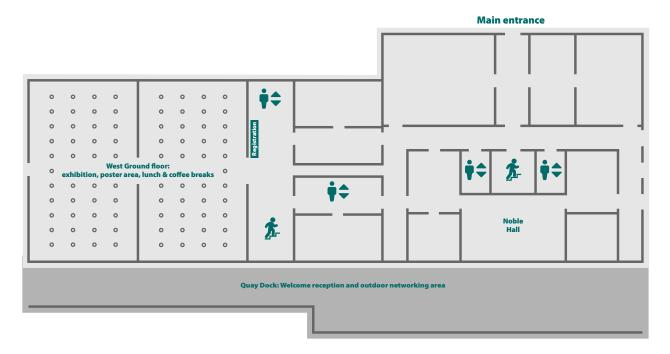
A plenary session will be provided on "how to communicate science" with an expert in the field: Prof. Joana Lobo Antunes, Universidade Nova de Lisboa. The main aim is to inspire participants to engage in science communication and increase the effectiveness of those who already work in it, encouraging them to share their experiences with others.



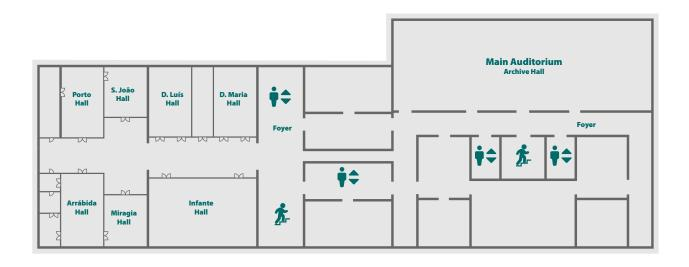
VENUE PLANS



Alfandega - Ground floor



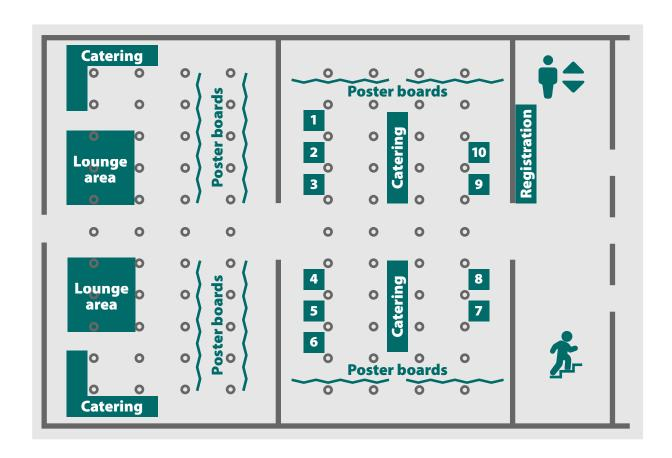
Alfandega - 2nd floor





EXHIBITION PLAN





Company	Stand #
AMTI Europe	#5
AnyBody Technology & Movella, Xsens Technologies B.V.	#1
Bertec	#10
BETA CAE Systems	#4
Biomomentum Inc.	#8
BoB Biomechanics	#3
Delsys Europe	#9
ESB Society	#6
Materialise	#2
Qualisys AB	#7

EXHIBITORS LIST





BETA CAE Systems

www.beta-cae.com

BETA is an engineering simulation solutions provider, dedicated to the development of state-of-the-art software systems. For more than 30 years, we have been developing tools and delivering services for the front runners of numerous sectors by listening to their needs and taking up even the most demanding challenges.



Bertec

www.bertec.com

Thirty years of measurement excellence. Bertec's products have represented a legacy of excellence in biomechanics for over thirty years. We provide solutions founded in accuracy and precision. Our engineering is trusted worldwide to enable a deeper understanding of human movement.



BoB Biomechanics

www.bob-biomechanics.com

BoB (Biomechanics of Bodies) is a biomechanical modelling software package combining a human muscu-loskeletal model with easy to use, intuitive interface and powerful analysis functionality resulting in quan-titative, objective information. There are four variants – BoB/Research, BoB/EMG, BoB/Ergo and BoB/Teaching making it ideal for commercial applications, academic research and teaching.



Qualisys AB

www.qualysis.com

Qualisys is a leading provider of motion capture technology and has a long history of supplying research, engineering, entertainment, and sports facilities with high-end camera systems and expertise in capturing and analyzing movements. Qualisys offers a wide range of products and services and has offices in Gothenburg, Chicago and Shanghai.



Biomomentum Inc.

www.biomomentum.com

Biomomentum manufactures and commercializes the Mach-1 mechanical tester. This all-in-one upgradable multiaxial mechanical tester is designed for compression, tension, bending, shear, friction, torsion and 3D indentation mapping of tissues and biomaterials. Unlike other micro/nanoindenters, the Mach-1 is the only tester that can automatically map the shape and mechanical properties of curved samples in 3D. The Mach-1 is used in research centers and university labs and is deemed an excellent educational tool. It has helped hundreds of scientists around the world to enhance and publish their innovative research activities. Biomomentum is also a service provider of high quality organ culture models and mechanical testing on biomaterials and tissues.



Materialise

www.materialise.com

Materialise Medical, which has pioneered many of the leading medical applications of 3D printing, enables researchers, engineers and clinicians to revolutionize innovative patient-specific treatment that helps improve and save lives. Materialise Medical's open and flexible platform of software and services, Materialise Mimics, forms the foundation of certified Medical 3D printing, in clinical as well as research environments, offering virtual planning software tools, 3D-printed anatomical models, and patient-specific surgical guides and implants. For additional information, please visit: medical.materialise.com



Delsys

www.delsyseurope.com

Delsys are committed to advancing human movement through innovative developments in electromyography (EMG) with an established foundation for unmatched signal quality, consistency and reliability.

Latest EMG innovations from Delsys include; Trigno Avanti (EMG & IMU), Trigno Quattro (4 x EMG miniheads & IMU), Trigno Galileo (EMG decomposition for dynamic contractions) and Trigno Maize (HDsEMG for Spatial Muscle Mapping)



Movella | Xsens Technologies B.V.

www.xsens.com

Our mission is to digitalize movement so that people can extract meaning and impact positive change. We provide intelligent solutions for sensing, capturing, and analyzing motion and states of being. Our products accelerate innovation and create extraordinary outcomes in entertainment, sports, health and industrial markets.



AnyBody Technology

www.anybodytech.com

AnyBody Technology is a leading provider of musculoskeletal modeling. The all-dominating area of application is the human body, but our technology applies to analysis of any creature – living, pre-historic, or imaginary.

Our base technology is the AnyBody Modeling System and the AnyBody Managed Model Repository containing a comprehensive full-body model.



AMTI Europe

www.amti.biz

Because Accuracy Matters... since over 45 years!

AMTI understands that the best quality research and testing in Orthopedics begins with the best equipment. For this reason, AMTI builds the most accurate Biomechanics Force Platforms, Instrumented Treadmills and state-of the art Joint Simulators for your Biomechanical Research.

THINGS TO DO IN PORTO





Enjoy a cruise on the Douro river close to its mouth into the Atlantic ocean. In the Ribeira area, you can purchase a ticket for an affordable rate which will take you on a beautiful cruise under the 6 Porto bridges. Enjoy the the picturesque surroundings and look for the ESB 2022 venue Alfandega which can be spotted from the boat as well! You might even get a free ticket for some Port wine tasting afterwards!

Tasting the Port wine is a must for any visitor. This sweet and fruity liquor will charm your taste buds in a way that no other liquor can. Port wine comes from only one region in the world – the Duoro valley in northern Portugal which is highly controlled and maintained to fulfill the highest standards.

There are several types of Port wine: red, white, rosé, and an aged style called Tawny Port



One of the most important places to see when visiting Porto is definitely Ribeira. Being located on the bank of the Duoro river makes it a wonderful spot for spending an evening, while enjoying live music and traditional Portuguese cuisine. While being at the most vibrant place of Porto, you can also cross the Dom Luís I bridge and visit

wine cellars on the other side in Vila Nova de Gaia!

Restaurants in Porto

Dining:

- Cantinho do Avillez contemporary Portuguese gastronomy
- KUG Porto garden restaurant
- Mistu Asian and South American gastronomy
- O Comercial in the historic Palacio da Bolsa
- Okra pizza restaurant
- Almeja traditional Portuguese fine restaurant

Tahernas:

- Taberna de Santo Antonio local
- Taberna dos Mercadores local
- Mercado Bom Successo market place with restaurants

Wine and Tapas:

- Sagardi (Ribeira)
- Quevedo (Vila Nova de Gaia)

Where to watch the sunset in Porto **Beach bars on the Ocean:**

- Brasao Salqueiros
- Praia da Luz restaurant

Student places:

- Base porto (outside place with drinks)
- Armazem (vintage bar close to Alfandega)
- Aliados area

PRACTICAL INFO





METRO

www.metrodoporto.pt Daily > 06:00 - 01:00

Line A – Blue > Estádio do Dragão - Senhor de Matosinhos

Line B – Red > Estádio do Dragão - Póvoa de Varzim

Line C – Green > Estádio do Dragão - ISMAI

Line D – Yellow > Hospital São João - Santo Ovídio

Line E – Violet > Trindade – Aeroporto

Line F – Orange > Senhora da Hora - Fânzeres

The Andante ticket can be purchased from ticket vending machines inside Metro stations, from Andante Shops and from the Tourism Office Centre. For the occasional ticket (Z2 to Z12) depending on your route, one-hour minimum validity, and is rechargeable. Andante Tour tickets for 1 or 3 days (offer unlimited travel on buses, metro, and urban trains between Trofa and Espinho)

To get to the city centre...

...from the airport

www.ana.pt/portal/page/portal/ANA/AEROPORTO_PORTO Metro: Line E - Trindade

Bus: Lines 601 e 602 and 3M (01:00 - 05:00)

Taxi: Approximate cost of trip > 25€ (reference value)

Car Rental: Cars may be rented at the airport

...from the Campanhã railway station

Train: S. Bento railway station (city center) - trip included in

the cost of an Alfa ticket Metro: Lines A, B, C and F.

Bus: Line 207

Taxi: Approximate cost of trip > 8€ (reference value)

...from the international bus stations

Campo 24 de Agosto

Metro: Lines A, B, C and F.

Bus: Line 300

Taxi: 4€ (reference value)

On foot: 1 km (approximate distance) - 15 minutes





ESSENTIAL

LOCATION

Southwest Europe bathed by the Atlantic Ocean

GEOGRAPHIC COORDINATES

41.08N, 08.40W

CLIMATE

Temperate oceanic.

Average temperature

Summer, 14°C - 30°C / Winter, 5°C - 14°C

TIME ZONE

GMT/UTC + 1 hour in the summer AREA 45 km²

POPULATION

240.000 approximately (Source: INE – Instituto Nacional de Estatística [Statistics Portugal])

DIALLING CODE

Portugal + 351

CURRENCY

€ (euro)

POWER SUPPLY

230/400 volts and frequency of 50 hertz. European standard electrical sockets.

PORTO AIRPORT

Francisco Sá Carneiro, 11 km away

OPENING HOURS

BANKS

Monday to Friday > 08:30 - 15:00

SHOPS

Monday to Friday > 09:00 or 10:00 – 19:00 Some shops are open all day Saturday.

SHOPPING CENTRES

Daily > 10:00 - 23:00

RESTAURANTS

Lunch > 12:00 - 15:00 Dinner > 19:00 - 22:00

PHARMACIES

Monday to Friday > 09:00 – 19:00 Saturday > 09:00 – 13:00 Rotas for 24-hour pharmacy service displayed at all pharmacies

CONTACTS

EMERGENCY SERVICES | 112
TOURISM POLICE | +351 222 092 006
TOURISM OFFICE | +351 935 557 024
PORTO AIRPORT
FRANCISCO SÁ CARNEIRO | +351 229 432 400





27 June 2022

1		
		OR BIOMECHANICS
PS 1.1	483	A VORONOI-BASED HOMOGENIZATION METHOD FOR TRABECULAR MICROACHITECTURE BASED ON PATIENT-SPECIFIC MICRO-CT <i>Li, Zeyang</i>
PS 1.2	433	SIMUALTION OF CELLULAR PROLIFERATION USING THE RPIM MESHLESS METHOD Araújo Barbosa, Maria Inês
PS 1.3	444	BIOMECHANICAL FINITE ELEMENT METHOD MODEL OF THE PROXIMAL CARPAL ROW AND EXPERIMENTAL CHARACTERIZATION OF THE INTEROSSEOUS Marqués, Rafael
PS 1.4	224	A NUMERICAL APPROACH TO THE CALLUS FORMATION IN BONE FRACTURE HEALING Naveiro, José Manuel
IN BIOMECHA	ANICS	
PS 1.5	251	INTRACRANIAL ANEURYSM PREDICTIONS WITH THE USE OF MORPHOMETRIC FEATURES IN A MACHINE LEARNING APPROACH Aristokleous, Nicolas
IIMAL AND PL	ANT BIO	MECHANICS
PS 1.6	519	OVERCOMING A "FORBIDDEN PHENOTYPE": THE PARROT'S HEAD SUPPORTS, PROPELS, AND POWERS TRIPEDAL LOCOMOTION <i>Young, Melody W.</i>
PS 1.7	810	ON THE HINDLIMB BIOMECHANICS OF THE AVIAN TAKE-OFF LEAP Meilak, Erik
PS 1.8	704	SALBUTAMOL TRANSPORT AND DEPOSITION IN THE CAT AIRWAYS UNDER DIFFERENT BREATHING CONDITIONS AND PARTICLE SIZES <i>Malve, Mauro</i>
INE BIOMECH	IANICS	
PS 1.9	332	EVALUATION OF TRUNK MUSCLE ANTAGONISM PREDICTIONS BY MULTI-BODY MODELS Caimi, Alice
PS 1.10	562	ASSESSMENT OF SAGITTAL BALANCE IN THE DISTAL JUNCTIONAL PATHOLOGY IN THE LUMBAR SPINE: A RETROSPECTIVE ANALYSIS Montanari, Sara
PS 1.11	283	THE INFLUENCE OF THE GRADE OF DISC DEGENERATION ON THE BIOMECHANICAL RESPONSE OF LUMBAR SPINE Khalaf, Kinda
SSUE ENGINE	ERING	
PS 1.12	370	RECREATING ARTICULAR CARTILAGE'S ZONAL FIBRE ALIGNMENT ON 3D ELECTROSPUN SCAFFOLDS Semitela, Angela
PS 1.13	743	BIOMECHANICAL CHARACTERIZATION OF TPMS SCAFFOLDS FOR BONE AND CARTILAGE TISSUE ENGINEERING Santos, Jorge E.
PS 1.14	938	DESIGN AND EXPERIMENTAL STUDY OF TORSIONAL WAVE BIOREACTOR TO EVALUATE EFFECT ON MELANOMA STEM CELL Hurtado, Manuel
2		
OMATERIALS		
PS2.1	357	HYBRID MEMBRANE AS INNOVATIVE MATERIALS FOR BIOMEDICAL APPLICATIONS Todesco, Martina
PS2.2	911	A BIOINSPIRED ORTHOPAEDIC BIOMATERIAL WITH TUNABLE MECHANICAL PROPERTIES BASED ON SINTERED TITANIUM FIBRES Seitz, Andreas
PS2.3	176	EFFECTS OF POLOXAMER ADDITIVES ON STRENGTH, INJECTABILITY OF BETA-TRICALCIUM PHOSPHATE CEMENT <i>Kim, Yeeun</i>
PS2.4	767	GELATIN/CELLULOSE NANOFIBRIL COMPOSITE: A PROMISING FORMULATION FOR INJECTION AND BIOPRINTING PURPOSES <i>Mongeau, Luc</i>
PS2.5	946	EFFECT OF CONDUCTION GAPS AND INCREASED COLLECTOR ROTATION SPEED ON ELECTROSPUN PCL MATRICES Bissacco, Elisa G
PS2.6	499	BIOLOGICAL AND MECHANICAL PROPERTIES OF AN EXPERMINTAL DENTAL ALGINATE MODIFIED FOR SELF DISINFECTION Singer, Lamia
PS2.7	244	PRELIMINARY APPROACH OF AN ALTERNATIVE SOLUTION FOR THE BREAST IMPLANT SHELL Teixeira, Ana Margarida

DCC -		EMENT AND POSTURE
PS2.8	776	EVALUATION OF MARKER-BASED MOTION CAPTURING TO CHARACTERIZE BASIC HAND MOVEMENTS IN RHEUMATIC PATIENTS Coppers, Birte Luise
PS2.9	885	QUANTIFICATION OF POST-OPERATIVE CORRECTION OF FOOT POSTURE THROUGH NEW ANATOMICAL REFERENCE SYSTEMS Conconi, Michele
PS2.10	915	THE KINEMATICS OF THE FOOT DURING DROP JUMPS: A SIX-SEGMENT FOOD MODEL APPROACH Fennen, Lena
PS2.11	165	TIGHTLY COUPLED INERTIAL AND RADIO-BASED FOOT-WORN SENSORS FOR AMBULATORY SPATIAL GAIT ANALYSIS <i>Wouda, Frank Jasper</i>
PS2.12	181	EFFECTS OF HANDLE-HEIGHT ON GAIT KINETICS IN OLDER ADULTS WHILE WALKING WITH A ROLLATOR Avalos, Marco A
PS2.13	243	EFFECT OF SENSOMOTORIC INSOLES ON POSTURAL STABILITYINKIDS WITH CEREBRAL PALSY Bartošová, Simona
MEDICAL IM	AGING	
PS3.1	506	ULTRASOUND IMAGING OF BONE CORTEX: BEAMFORMING OPTIMIZATION FOR OSTEOPOROTIC BONES Grimal, Quentin
DIOVASCUL		
PS3.2	150	ESTIMATION OF WALL VISCOELASTIC PARAMETERS FROM THE PRESSURE AND DIAMETER CURVE OF A CAROTID ARTERY <i>Rhee, Kyehan</i>
PS3.3	199	USING HYPER- OR LINEAR- PROPERTIES DOES NOT AFFECT PREDICTIVE CAPABILITY OF VULNERABLE CORONARY PLAQUES Stefanati, Marco
PS3.4	563	ANALYSIS OF THE INFLUENCE OF PLAQUES COMPOSITION AND GEOMETRY ON DRUG TRANSPORT FROM DRUG ELUTING STENTS Martínez, Miguel A.
PS3.5	629	NUMERICAL STUDY OF NON-NEWTONIAN EFFECTS ON THROMBUS FORMATION UNDER VENOUS FLOW CONDITIONS Dušková, Veronika
PS3.6	794	THE EFFECT OF TISSUE PRESERVATION ON THE MECHANICAL BEHAVIOR OF PORCINE AORTA Fehervary, Heleen
PS3.7	847	NUMERICAL ANALYSIS OF THE HEMODYNAMICS AND PERFORMANCE OF A MINIATURE VENTRICULAR ASSIST DEVICE <i>Gabso, Yuval</i>
	MOLECU	LAR BIOMECHANICS / MECHANOBIOLOGY
PS3.8	657	CHANGES IN NUCLEAR MORPHOLOGY CORRELATE WITH INVASIVENESS IN BREAST CANCER CELLS Zbiral, Barbara
PS3.9	458	CULTURE OF PORCINE BONE EXPLANTS UNDER COMPRESSIVE LOADING Cramer, Esther Elisabeth Agnes
PS3.10	996	COMPUTATIONAL MODELING REVEALS ROLE OF PROXIMITY-DRIVEN, NONCONTACT CELL-CELL INTERACTIONS IN CANCER INVASIVENT Weihs, Daphne
PS3.11	412	CELL'S SENSE OF SLOPE Frascogna, Crescenzo
PS3.12	449	MICROFLUIDIC PLATFORM TO STUDY THE ROLE OF DYNAMIC MECHANICAL LOADING ON CELL FATE AND BEHAVIOR Saporito, Stefania
PS3.13	492	LARGE-SCALE QUANTIFICATION OF OSTEOCYTE MORPHOMETRY AND PROTEIN EXPRESSION FROM MURINE BONE HISTOLOGY Correia Marques, Francisco
DIOVASCUL	AR BION	ECHANICS
PS4.1	510	MECHANICAL ASPECTS OF DRUG-COATED BALLOON ANGIOPLASTY DETERMINING THE EFFICIENCY OF THE COATING TRANSFER Stratakos, Efstathios
IICAL AND T	RANSLA	TIONAL BIOMECHANICS / IN SILICO TRIALS
PS4.2	299	PROXIMAL FEMUR BONE MINERAL DENSITY IN OSTEOPOROTIC PATIENTS: A REVIEW OF PLACEBO GROUPS IN CLINICAL TRIALS <i>Oliviero, Sara</i>
PUTATIONA	L BIOLO	
PS4.3	387	GROWTH ORIENTATION, AND NOT HETEROGENEOUS GROWTH RATES, DOMINATES ZEBRAFISH JAW JOINT MORPHOGENESIS <i>Godivier, Josepha</i>
PS4.4	669	NETWORK MODELLING FOR NUCLEUS PULPOSUS CELL ACTIVITY IN EARLY INTERVERTEBRAL DISC DEGENERATION <i>Tseranidou, Sofia</i>
PS4.5	989	PLANTAR PRESSURE DATA RECONSTRUCTION BASED ON REDUCED DATA USING COMPRESSIVE SENSING TECHNIQUE Kamal, Zeynab



PS4.6	722	COMPARISON BETWEEN TRANSTIBIAL AND ANTEROMEDIAL PORTAL ACL RECONSTRUCTION THROUGH FINITE ELEMENT ANALYSIS <i>Risvas, Konstantinos</i>
PS4.7	778	NON-INVASIVE METHOD OF FRACTIONAL FLOW RESERVE ESTIMATION IN PATIENTS SUFFERING FROM ISCHEMIC HEART Jankowski, Krzysztof
NTAL BIOME	CHANICS	
PS4.8	175	THE INFLUENCE OF THE IMPLANT GEOMETRY CONCEPTS IN BONE STRAINS DISTRIBUTION Ramos, António
GONOMICS/	OCCUPAT	IONAL BIOMECHANICS / REHABILITATION
PS4.9	409	PRECISION REHABILITATION: TARGETED ASSISTANCE OF INDIVIDUAL MUSCLES VIA EXOSKELETONS Durandau, Guillaume
PERIMENTAL	BIOMEC	HANICS (OTHERS)
PS4.10	782	IN VITRO OVINE MODEL CONFIRMS IMPORTANCE OF SCREW POSITIONING FOR STABILITY OF BONE-FRACTURE TREATMENT Comtesse, Simon
PS4.11	943	DEVELOPMENT AND VALIDATION OF CUSTOM-MADE MARKER SETS FOR MICRO-MOVEMENT ANALYSIS Seitz, Andreas
INE BIOMECH	IANICS	
PS4.12	712	AN INVERSE DYNAMIC ACTIVE HYBRID MODEL TO PREDICT EFFECTS OF THE INTRA-ABDOMINAL PRESSURE ON THE LUMBAR SPINE <i>Remus, Robin</i>
PS4.13	814	FORWARD DYNAMIC SIMULATION OF A DETAILED THORACOLUMBAR SPINE MODEL UNDER GRAVITATIONAL LOAD <i>Hammer, Maria</i>
PS4.14	886	VERTEBRAL BODY TETHERING VS SPINAL FUSION: LOOKING BEYOND THE RADIOGRAPHICAL OUTCOME Ackermans, Thijs
5		
RD TISSUE BI	IOMECH/	ANICS
PS5.1	670	ASSESSING BONE ULTRASTRUCTURE VIA NANOSCALE X-RAY COMPUTED TOMOGRAPHY AND QUANTITATIVE POLARIZED RAMAN SPECTROSCOPY Kochetkova, Tatiana
PS5.2	522	THE EFFECT OF MICROSTRUCTURAL ANISOTROPY ON LOAD-BEARING CAPACITY OF THE ENTIRE HUMAN FEMUR Martelli, Saulo
PS5.3	637	INTERNAL STRAIN FIELD OF A HUMAN TIBIA WITH TITANIUM TIBIAL TRAY DURING STAIR DESCENT: A MICRO-CT AND DVC ANALYSIS Wearne, Lauren S
PS5.4	875	UNDERSTANDING BONE MATURITY: PROPERTIES AT THE INTERSTITIAL AND OSTEONAL LAMELLAR LEVEL Zioupos, Peter
PS5.5	179	GRAFT POSITIONING DURING THE LATARJET PROCEDURE: COMPUTATIONAL ANALYSIS OF SHOULDER STABILITY AND CONTACT <i>Quental, Carlos</i>
PACT / INJUR	Y BIOME	CHANICS
PS5.6	212	EFFICACY OF KARTING NECK BRACES IN REDUCING NECK INJURIES IN ROLLOVER ACCIDENTS: A FINITE ELEMENT STUDY <i>Wei, Wei</i>
PS5.7	557	BIOMECHANICAL ANALYSIS OF THE CORRELATION BETWEEN MID-SHAFT ATYPICAL FEMORAL FRACTURE AND VARUS DEFORMATION Severyns, Mathieu
PS5.8	525	COMPARISON OF THE LOWER EXTREMITY DYNAMICS OF THE ELDERLY FEMALE, HIII 50TH MALE AND HIII 5TH FEMALE DUMMIES Schäuble, Andreas
PLANTS / OR1	THOTICS	/ PROSTHETICS / DEVICES
PS5.9	619	NUMERICAL SIMULATION OF STRESS-SHIELDING AT THE BONE-IMPLANT INTERFACE UNDER SHEAR LOADING <i>Elsa</i>
PS5.10	174	LOW-PROFILE DUAL MINI-FRAGMENT PLATING OF DIAPHYSEAL CLAVICLE FRACTURES. A BIOMECHANICAL STUDY Ciric, Daniel
PS5.11	242	BIOMECHANICAL ANALYSIS OF SEVERAL HINGED TKA FEATURES IN WELL-ALIGNED AND VALGUS/VALGUS KNEE <i>Bori, Edoardo</i>
PS5.12	154	INTRAMEDULLARY NAILS VS. BONE PLATE AT THE PROXIMAL HUMERUS - COMPUTERSIMULATION Lehner, Stefan
ORT BIOMECI	HANICS	
PS5.13	935	FORCE AND SWIMMING PERFORMANCE: POOL AND OPEN WATER Chainok, Phornpot
PS5.14	745	BIOMECHANICAL ANALYSIS OF RUNNING AND ASSOCIATED INJURES BASED ON A LITERATURE REVIEW Parra Gómez, Laura Daniela

PS6			
MUSC	COLOSKELI	ETAL BIO	MECHANICS
	PS6.1	177	MUSCULOSKELETAL ANALYSIS OF ELBOW STABILITY FOR COMMON INJURY PATTERNS Melzner, Maximilian
	PS6.2	857	FEASIBILITY STUDY TO TRANSFER MUSKULOSKELETAL MODEL DATA TO A 6 DOF JOINT SIMULATOR Henke, Paul
	PS6.3	866	EFFECT OF CORACOACROMIAL LIGAMENT RELEASE IN SHOULDER BIOMECHANICS: A PRELIMINARY IN-VITRO STUDY Santos, Ines
	PS6.4	918	IMPLEMENTATION OF AN AUTOMATED METHOD FOR THE SELECTION OF SUBJECT-SPECIFIC MUSCLE INSERTION POINTS <i>Maioli, Vera</i>
NEUR	ROMUSCUI	LAR CONT	ROL
	PS6.5	601	A PIPELINE TO CONVERT OPENSIM MUSCULOSKELETAL MODELS INTO MUJOCO PRESERVING ANATOMICAL CONSISTENCY Wang, Huawei
OCUL	AR BIOME	CHANICS	
	PS6.6	263	MODELLING THE EYE LENS: INFLUENCE OF CAPSULAR THICKNESS ON LENS ACCOMMODATION Ye, Lin
	PS6.7	904	CHARACTERIZATION OF CORNEAL VISCOSITY USING TORSIONAL WAVES Cortés Cortés, José Manuel
	PS6.8	258	BIOMECHANICAL CHARACTERIZATION AND MODELING OF HUMAN LENTICULES Nambiar, Malavika Harikrishnan
REPR	ODUCTIVI	EBIOMEC	HANICS
	PS6.9	221	A MESHLESS METHOD TO STUDY THE EFFECT OF VEGF DIFFUSION IN CAPILLARY NETWORK MORPHOLOGY Guerra, Ana
ROBO	TS AND B	IOMECHA	NICS
	PS6.10	518	UNUSUAL PHALANGEAL PROPORTIONS IMPROVE GRASPING POTENTIAL IN BIRDS, MAMMALS, AND BIOINSPIRED DESIGN Granatosky, Michael
SOFT T	ISSUE BIO	MECHANI	CS CS
	PS6.11	922	DESIGN AND EXPERIMENTAL STUDY OF ULTRASONIC WAVE BIOREACTOR TO EVALUATE EFFECT ON TUMORS Hurtado, Manuel
	PS6.12	507	NUMERICAL AND EXPERIMENTAL EVALAUTION OF THE BULGE TEST IN THE CHARACTERISATION OF THE BIOLOGICAL SOFT TISSUES Gasparotti, Emanuele
	PS6.13	295	ADAPTIVE QUASI-LINEAR MODEL — UNIVERSAL MATERIAL PARAMETERS OF LIVER TISSUE FOR DIFFERENT LOAD CASES? J. Aryeetey, Othniel

28 June 2022

S10		
ARDIOVASCUI	AR BION	IECHANICS
PS10.1	701	2D FLUID-STRUCTURE INTERACTION MODELING OF THE LEFT ATRIUM — IMPACT OF MITRAL VALVE STIFFENING <i>Meskin, Masoud</i>
PS10.2	756	AN IMPEDANCE PUMP FOR ASSISTING FAILING FONTAN CIRCULATION Anatol, Joaquín
PS10.3	187	HEMODYNAMICS OF AN IDEALIZED MECHANICAL HEART VALVE — PREDICTIONS BY FVM AND SPH <i>Laha, Sumanta</i>
PS10.4	441	PATIENT-SPECIFIC SIMULATION AIMED AT EVALUATION OF THE NEOINTIMA GROWTH EFFECT ON ANASTOMOSIS HEMODYNAMICS Ivanova, Yana
PS10.5	529	THE EFFECT OF STENT GRAFT CURVATURE ON MIGRATION RISK IN ABDOMINAL AORTIC ANEURYSM ENDOVASCULAR REPAIR Brand, Moshe
ARD TISSUE B	IOMECH	ANICS
PS10.6	373	CHARACTERISATION OF THE SPECIFIC GEOMETRIC ANISOTROPY OF TRABECULAR PLATES AND RODS Rogalski, Nicolas
PS10.7	480	A PK-PD MODEL OF ALENDRONATE FOR THE TREATMENT OF POSTMENOPAUSAL OSTEOPOROSIS Ruiz-Lozano, Rocío
PS10.8	503	POROSITY AND MATRIX MINERAL CONTENT DETERMINE THE VARIATION OF COMPRESSION STRENGTH OF CORTICAL BONE FROM ELDERLY DONOR: Grimal, Quentin
PS10.9	624	HYDROXYAPATITE CRYSTAL THICKNESS AND ORIENTATION AT THE BONE IMPLANT INTERFACE: SPATIAL AND TEMPORAL EVOLUTIONS Le Cann, Sophie



PS10.10	862	CONCURRENT IMAGING AND DIFFRACTION OF TRABECULAR BONE CONSTRUCTS WITH IN SITU SCANNING AND COMPRESSION <i>Gupta, Himadri Shikhar</i>
PS10.11	978	A COARSE GRAINED MODEL OF MINERALISED COLLAGEN FIBRIL BIOMECHANICS: UNDERSTANDING THE ROLE EXTRAFIBRILLAR MINERALIZATION <i>Tavakol, Mehdi</i>
PS10.12	211	EPIPHYSEAL BONE HEALING WITHIN CONTINUUM BONE REMODELING Schmidt, Ina
PS10.13	268	BONE REMODELLING ALGORITHM. A VOXEL BASED APPROACH Roces García, Jorge
PS10.14	400	PRELIMINARY INVERSE ANALYSIS FOR CRACK PROPAGATION MECHANICAL PARAMETERS ON LONG HUMAN CORTICAL BONE Kurtz, Théophile
PS10.15	479	A BONE CELL POPULATION MODEL DESCRIBING INTERMITTENT ACTIVATION OF BMUS BASED ON CELL AVAILABILITY Calvo-Gallego, José Luis
PS11		
BD PRINTING IN	BIOME	DICINE
PS11.1	742	DEVELOPMENT AND CHARACTERIZATION OF 3D PRINTED BONE SUBSTITUTES MIMICKING TRABECULAR BONE ARCHITECTURE Leborgne, Fanny
MPACT / INJURY	BIOME	CHANICS
PS11.2	315	APPLICATION OF MARKERLESS POSE ESTIMATION TO RUGBY COLLISION TRACKING Simms, Ciaran
PS11.3	381	EVALUATION OF FINITE ELEMENT HEAD MODELS USING 3D PRINTED SURROGATE - PRELIMINARY CONTROL OF BOUNDARY CONDITIONS Jonca, François
MPLANTS/ORT	HOTICS	/ PROSTHETICS / DEVICES
PS11.4	532	POSTERIOR CRUCIATE LIGAMENT TENSION AND TIBIAL COMPONENT MALROTATION IN TOTAL KNEE REPLACEMENT Sass, Jan-Oliver
PS11.5	695	BIOMECHANICAL ANALYSIS OF SURGICAL ALIGNMENT AND DESIGN IN TOTAL KNEE ARTHROPLASTY Innocenti, Bernardo
PS11.6	696	ASSESSING THE FIRST RESONANCE FREQUENCY OF SCREWS IN BONE BLOCKS FOR ESTIMATION OF SCREW FIXATION Timmermans, Maikel
PS11.7	201	A COMPUTATIONAL METHODOLOGY FOR THE INVESTIGATION AND COMPARISON OF THE ASSEMBLY EFFECTIVENESS DURING TOTAL HIP ARTHROPLASTY Messellek, Ali Cherif
PS11.8	226	ON MEASURING IMPLANT FIXATION STABILITY IN ACL RECONSTRUCTION Varga, Peter
PS11.9	425	COMPUTATIONAL TOOLS FOR BIO-COMPATIBLE GYROID FOAMS Pais, Ana
PS11.10	621	TOPOLOGY OPTIMIZATION OF A UNIVERSAL ARTIFICIAL TALUS IMPLANT El-Rich, Marwan
SPINE BIOMECH	ANICS	
PS11.11	951	DEVELOPMENT OF A FULLY-PARAMETRIC THORACOLUMBAR SPINE MODEL AND CALIBRATION OF T6-T7-R7 FSU <i>La Barbera, Luigi</i>
SPORT BIOMECH		
PS11.12	983	VECTOR CODING ASSESSMENT OF LOWER LIMB JOINT ANGULAR COORDINATION ON LONG, SHORT AND NO COUNTERMOVEMENT Rodrigues, Carlos
TISSUE ENGINEE		
PS11.13	793	POROUS GEOMETRY OF TISSUE ENGINEERING SCAFFOLD INFLUENCES ITS INTERNAL MICROFLUIDIC ENVIRONMENT Bedding, Matthew Joshua Ashley
IMPACT / INJURY		
PS11.14	760	PREDICTIVE SIMULATION OF SINGLE-LEG LANDING SCENARIOS FOR ACL INJURY RISK FACTORS EVALUATION Risvas, Konstantinos
PS12		
DCULAR BIOMEC		
PS12.1	273	HOW REFRACTIVE POWER OF THE EYE MAY EFFECT THE CHANGE OF FOCUS Debowy, Fabian Krzysztof
PS12.2	346	EFFECTS OF CORNEAL PRESERVATION ON THE MECHANICAL PROPERTIES OF PORCINE CORNEAS Büchler, Philippe
PS12.3	392	ANALYSIS OF THE CILIARY MUSCLE MOVEMENT DURING ACCOMMODATION USING ARTIFICIAL INTELLIGENCE Cabeza Gil, Iulen

PS12.4	771	COMPUTATIONAL METHOD FOR EVALUATING FRACTURE-FIXATION STABILITY OF COMPLEX BONE FRACTURES Comtesse, Simon
PS12.5	783	SIMULATING THE IMPACT OF DIABETIC FOOT INSOLES: A FINITE ELEMENT ANALYSIS Sawacha, Zimi
PS12.6	290	UNCERTAINTIES QUANTIFICATION ON ARTERIES RECONSTRUCTED FOR CORONARY STENT DEPLOYMENT SIMULATIONS <i>Antonini, Luca</i>
PS12.7	475	BIOMECHANICAL MODELING OF THE ANOMALOUS AORTIC ORIGIN OF THE CORONARY ARTERY Ceserani, Valentina
PS12.8	495	AN ULTRASOUND-BASED MODELING FRAMEWORK FOR THE ASSESSMENT OF PERIPHERAL ARTERIAL DISEASE <i>Gillissen, Milan</i>
T TISSUE BIO	MECHA	NICS
PS12.9	735	EXPERIMENTAL PROCEDURE AND FINITE ELEMENT ANALYSIS TO MAP MECHANICAL CONSTITUTIVE PARAMETERS OF ARTIFICIAL MENIS Marchiori, Gregorio
PS12.10	878	EX-VIVO HUMAN TONGUE MUSCLE MECHANICAL CHARACTERIZATION Nazari, Mohammad Ali
PS12.11	908	FINITE ELEMENT MODELING OF THE COUPLING BETWEEN THE EARCANAL AND THE TEMPOROMANDIBULAR JOINT Demuynck, Michel
PS12.12	628	TRACHEOBRONCHIAL MATERIALS COMPUTATIONAL DEFINITION <i>Ruben, Rui B.</i>
PS12.13	656	HIS ANGLE, FOOD VISCOSITY AND LSG: HOW THEY AFFECT GASTROESOPHAGEAL REFLUX. A FLUID-STRUCTURE STUDY <i>Toniolo, llaria</i>
ANCE COMP	JTING F	OR BIOMECHANICS
PS7.1	331	NUMERICAL MODELLING OF THE BREAST RECONSTRUCTION USING SILICONE GEL-FILLED IMPLANTS Martins, Pedro
MATERIALS		
PS7.2	753	TEMPORAL DESIGN FOR ADDITIVE MANUFACTURING AND ITS POTENTIAL FOR TUNING THE SURFACE ROUGHNESS Mahmoodi, Nasim
MECHANICS	OF AGEI	
PS7.3	848	A PRELIMINARY STUDY FOR THE ASSESSMENT OF A COMPLEMENTARY THERAPY IN PARKINSON'S DISEASE Pegolo, Elena
MECHANICS	OF MOV	EMENT AND POSTURE
PS7.4	453	THE EFFECT OF THE OF RUNNING-INDUCED FATIGUE ON THE SYMMETRY OF KINEMATICS AND KINETIC VARIABLES OF KNEE JOINTS IN A COUNTERMOVEMENT JUMP Gao, Zixiang
PS7.5	666	EFFECT OF ACL RECONSTRUCTION ON THE MUSCLE ACTIVITY OF THE KNEE DURING SELECTED ACTIVITIES Zalewska, Paulina
PS7.6	766	A NEW METHOD FOR DETERMINING THE KNEE AXIS OF ROTATION FOR MOTION CAPTURE O'Regan, Eimear Bernadette
PS7.7	773	DYNAMIC ANALYSIS OF GAIT MOTION IN OSTEOARTHRITIC WOMEN <i>Tassani, S.</i>
PS7.8	785	RECORDING WRIST CIRCUMDUCTION WITH DIFFERENT SENSORS FOR CLINICAL ASSESSMENT Vergara, Margarita
PS7.9	905	MOTOR CONTROL IN A POPULATION OF YOUNG SUBJECTS WITH IDIOPATHIC SCOLIOSIS: THE MOTOR-CHILD STUDY Stagni, Rita
PS7.10	157	DETECTING A NEW CATEGORY OF FLEXION CONTRACTURE PATIENTS IN TOTAL HIP ARTHROPLASTY Vergari, Claudio
PS7.11	188	WEIGHT-BEARING SYMMETRY IN HEALTHY AND ACTIVE WORKERS: AN OCCUPATIONAL STUDY WITH INSTRUMENTED INSOLES Alves, Sónia A.
PS7.12	334	HAND POSTURE AND FOREARM MUSCLE ACTIVITY DURING REACHING AND TRANSPORTATION TASKS: EFFECT OF PRODUCT WEIGHT AN TASK HEIGHT Jarque-Bou, Néstor J.
		MIMU KINEMATICS FOR MONITORING RECOVERY FROM ANKLE FRACTURE



OMEDICAL IM	AGING	
PS8.1	311	INFANT GASTROCNEMIUS GROWTH IN THE FIRST TWO YEARS OF LIFE Florez, Ricardo
PS8.2	631	IMAGE-BASED CHARACTERIZATION OF LARGE VESSELS INTEGRATING IN-VITRO AND IN-SILICO METHODS Fanni, Benigno Marco
PS8.3	641	CRANIAL BONE MICROARCHITECTURE IN A MOUSE MODEL FOR SYNDROMIC CRANIOSYNOSTOSIS Hut, Julia Elizabeth
PS8.4	944	IMAGE-BASED IN-VIVO ESTIMATION OF AORTIC LOCAL STIFFNESS AND HEMODYNAMICS Vignali, Emanuele
PS8.5	247	IMPLEMENTATION OF A WAVELET-BASED PROCESSING METHOD ADAPTED TO DIFFRACTION ULTRASOUND COMPUTED TOMOGRAPHY OBONE TISSUES Lasagyues, Philippe
USCOLOSKELE	TAL BIO	MECHANICS
PS8.6	349	REPRODUCIBILITY OF MUSCLE FORCES ESTIMATION DURING POST-STROKE GAIT USING OPENSIM Giarmatzis, Georgios
PS8.7	404	COMPARING CALCULATED AND MEASURED MUSCLE ACTIVITY OF THIGH MUSCLES IN DYNAMIC MOTION Auer, Simon
PS8.8	748	VALIDATION OF REMOTE METHODS FOR MEASURING FOOT ARCH HEIGHT AND SHAPE <i>Uhan, Jerneja</i>
PS8.9	854	FINITE ELEMENT MANDIBLE MODEL OPTIMIZATION FOR LARGE MANDIBULAR DEFECT REGENERATION Parente, Marco
PS8.10	914	TOWARDS THE MEASUREMENT OF ELBOW JOINT FORCES IN MAN: A FINITE ELEMENT STUDY Basiouny, Marim
PS8.11	402	A NOVEL METHOD FOR ARTIFICIAL INTELLIGENCE BASED GROUND REACTION FORCE MEASUREMENT FROM VIDEO Templin, Tylan
PS8.12	472	HOW DO THE MUSCULOSKELETAL MODELING PARAMETERS AFFECT THE ESTIMATION OF THE TIBIOFEMORAL CONTACT FORCES? Bernardes, Williane
PS8.13	599	PRIMITIVE-DRIVEN MUSCULOSKELETAL MODELLING OF HUMAN LOCOMOTION: TOWARDS MODEL-BASED CONTROL OF BIONIC LEGS Damonte, Federica
PS8.14	614	EXPERIMENTAL AND NUMERICAL CHARACTERIZATION OF THE ACTIVE BEHAVIOUR OF MOUSE ROTATOR CUFF MUSCLES Martins, Pedro
9		
LLULAR AND	MOLECU	LAR BIOMECHANICS / MECHANOBIOLOGY
PS9.1	347	MECHANOBIOLOGICAL COMPUTER MODELING OF MANDIBULAR FRACTURE HEALING Orassi, Vincenzo
PS9.2	351	DESIGN AND CHARACTERIZATION OF A FLEXIBLE SUBSTRATE FOR CULTURING ADHERENT CELLS UNDER DEFINED UNIAXIAL STRETCH <i>Putame, Giovanni</i>
PS9.3	586	BIOMECHANICAL MODEL REPRODUCING THE ACTIVE RESPONSE OF A CARDIAC SARCOMERE Peyroteo, Madalena
	RANSLA	TIONAL BIOMECHANICS / IN SILICO TRIALS
PS9.4	618	ANALYZING MECHANICAL CIRCULATORY SUPPORT IN PATIENTS WITH SINGLE VENTRICLE PHYSIOLOGY USING A MULTISCALE MODEL <i>Yuan, Victoria</i>
PS9.5	622	INFLUENCE OF TRANSURETHRAL CATHETERS ON URODYNAMICS MEASUREMENTS IN MALE: A COMPUTATIONAL STUDY Mascolini, Maria Vittoria
PS9.6	636	EDGE LOADING TESTING OF HIP REPLACEMENTS: TECHNIQUES FOR EFFICIENT AND ACCURATE MODELLING Etchels, Lee William
PS9.7	655	LATERAL MENISCUS ANTERIOR ROOT AVULSION INCREASES CONTACT PRESSURES: A FINITE ELEMENT STUDY Peña-Trabalón, Alejandro
MPUTATIONA		
PS9.8	337	EXPLOITING CELL MODULARITY TO CREATE REPURPOSABLE DIGITAL TWINS Manifacier, Ian
		IONAL BIOMECHANICS / REHABILITATION
PS9.9	838	BALANCE RECOVERY PREDICTION UNDER THE INFLUCENCE OF DIFFERENT ACTUATION MODELS Harant, Monika
PS9.10	964	ASSESSING INTUITIVE DESIGN OF ASSISTIVE DEVICES TO IMPROVE HUMAN BIOMECHANICAL DEFICIENCIES: AN EYE-TRACKER STUDY Vergara, Margarita

EXPERIMENTAL BIOMECHANICS (OTHERS)

PS9.11 DESIGN OF AN IN VIVO BIOMECHANICAL CHARACTERISATION DEVICE FOR UNRUPTURED INTRACRANIAL ANEURYSMS: CALIBRATION STUDY ON PHANTOM ARTERIES

Plet, Guillaume

NEUROMUSCULAR CONTROL

HUMAN BRAIN AND MUSCLE ACTIVITIES COUPLING DURING ISOKINETIC CONTRACTIONS WITH INCREMENTAL MOTOR OUTPUT PS9.12 533 Glories, Dorian

CELLULAR AND MOLECULAR BIOMECHANICS / MECHANOBIOLOGY

DYSREGULATED ENERGY PRODUCTION IMPACT THE OUTCOME OF SCAFFOLD-GUIDED BONE REGENERATION IN TYPE 2 DIABETES PS9.13 570 Bastos Dias, Daniela Sofia

29 June 2022

PS13					
3D PRINTING IN	BIOME	DICINE			
PS13.1	589	3D-PRINTER ENABLING CUSTOMIZED ANATOMIC MODELS Jaksa, Laszlo			
BIOMECHANICS	OF MOV	EMENT AND POSTURE			
PS13.10	685	CALIBRATION WAND DESIGN FOR MOTION ANALYSIS Rácz, Kristóf			
PS13.11	941	PARROTS ACHIEVE GREATER MECHANICAL EFFICIENCY ON ARBOREAL SUBSTRATES Young, Melody W.			
PS13.12	169	MUSCULOSKELETAL SOFTWARE FOR TEACHING BIOMECHANICS AT UNDERGRADUATE AND MASTERS LEVEL Shippen, James			
BIOMEDICAL IN	IAGING				
PS13.13	770	COLOR-DOPPLER BASED HEMODYNAMICS OF AORTIC PHANTOMS ANTONUCCIO, MARIA NICOLE			
PS13.14	746	RELIABILITY ANALYSIS OF MAGNETIC RESONANCE MEASUREMENTS OF FATTY INFILTRATION IN ADULTS WITH SPINAL DEFORMITIES Beaucage-Gauvreau, Erica			
ADVANCE COMP	ADVANCE COMPUTING FOR BIOMECHANICS				
PS13.2	537	A VIRTUAL LABORATORY FOR THE DETERMINATION OF MINIMAL FUSION AREAS IN TIBIA PSEUDARTHROSIS <i>Roland, Michael</i>			
BIOMATERIALS					
PS13.3	865	DEVELOPMENT OF SOL-GEL TIO2/HYDROXYAPATITE COMPOSITE OSTEOINDUCTIVE COATINGS Rodrigues, José			
PS13.4	578	LOW-COST METHODOLOGY FOR PVA PHANTOM MANUFACTURING AS SOFT TISSUE SIMULANT Miguélez Garrido, Beatriz			
PS13.5	322	CORROSION RESISTANCE OF THE GRADE 2 TITANIUM AFTER THERMOPLASTIC DEFORMATION Bańczerowski, Jakub			
PS13.6	665	DEVELOPMENT AND MODELLING OF FUNCTIONALLY GRADED BIOINSPIRED HIP IMPLANT IN REDUCING STRESS SHIELDING Chaozong, Liu			
BIOMECHANICS	OF MOV	EMENT AND POSTURE			
PS13.7	777	DESIGN, DEVELOPMENT, AND TESTING OF A NOVEL WEARABLE DEVICE FOR REHABILITATION AFTER ANKLE SPRAIN Breitman, Nitzan			
PS13.8	759	EFFECTS OF BREATHING ON SPINE POSTURE AND STABILITY Tassani, S.			
PS13.9	265	MECHANICAL BEHAVIORS OF THE SACROILIAC JOINT Kwak, Dai-Soon			
ADVANCE COMP	UTING F	OR BIOMECHANICS			
PS13.15	198	GENERATIVE DESIGN OF ORTHOSIS FOR PATIENTS WITH DEGENERATIVE SCOLIOSIS Landinez Leon, David Felipe			

PS14

CARDIOVASCULAR BIOMECHANICS

910 FLUID-STRUCTURE INTERACTION ANALYSES OF BLOOD FLOWS IN LARGE ARTERIES PS14.1 Jodko, Daniel



	MOLLCO	LAR BIOMECHANICS / MECHANOBIOLOGY
PS14.10	250	ACOUSTIC LENS DESIGN FOR IN-VITRO CELL STIMULATION: A NUMERICAL STUDY Doveri, Elise
PS14.11	755	COMPUTATIONAL MODELLING OF CELL RESPONSE TO VARIOUS MECHANICAL STIMULI Orlova, Lucie
PS14.12	411	CLOSED-LOOP BIAXIAL CELL STRETCHING SYSTEM FOR CONTROLLING CELL MECHANO-TRANSDUCTION PROCESSES Crimaldi, Luigi
PS14.13	389	COMPARISON OF DIFFERENT TENSEGRITY MODELS OF THE LIVING CELL UNDERGOING COMPRESSION Arduino, Alessandro
IOVASCULA	AR BIOM	ECHANICS
PS14.2	232	TRILEAFLET VS BILEAFLET MECHANICAL AORTIC VALVE — ASSESSMENT OF THEIR BLOOD ANTICOAGULATION PERFORMANCE <i>Nieroda, Anna</i>
PS14.3	476	ADHESION PROPERTIES OF A MONOLAYER OF ENDOTHELIAL CELLS ON MICROFLUIDICS DEVICES Peña, Estefania
PS14.4	376	A NOVEL FSI FRAMEWORK FOR HIGH-FIDELITY SIMULATION OF HEMODYNAMICS IN INTRACRANIAL ANEURYSMS Goetz, Aurèle
PS14.5	511	ANALYSIS OF THE INFLUENCE OF THE ARTERIAL WALL MECHANICS IN A MECHANOBIOLOGICAL MODEL OF ATHEROSCLEROSIS Hernández-López, Patricia
PS14.6	705	A NEW TECHNIQUE OF RECONSTRUCTING 3D GEOMETRIES FROM CT IMAGES — A CFD STUDY Meskin, Masoud
PS14.7	931	A FLUID-STRUCTURE INTERACTION APPROACH FOR PATIENT-SPECIFIC THORACIC AORTIC WALL STRESS ANALYSIS USING SIMVASCULA Valente, Rodrigo Baptista
JLAR AND N	MOLECU	LAR BIOMECHANICS / MECHANOBIOLOGY
PS14.8	550	IN SILICO ULTRASOUND STIMULATION OF OSTEOCYTE IN BONE LACUNO-CANALICULAR NETWORK Baron, Cécile
CAL AND T	RANSI AT	TIONAL BIOMECHANICS / IN SILICO TRIALS
PS15.1	844	SILICO AND IN VITRO TESTS TO ASSESS MECHANICAL HEMOLYSIS IN HEMODIALYSIS CATHETERS Guidetti, Ilaria
RIMENTAL	BIOMEC	HANICS (OTHERS)
PS15.10	294	WHICH POSTERIOR SLOPE SHOULD BE USED WITHIN A MEDIAL STABILISED TKA DESIGNS: AN IN VITRO WEIGHT-BEARING KNEE RIG ST Woiczinski, Matthias
PS15.11	741	APPROACH TO HUMAN JOINT ANALYSIS IMPLEMENTING ACCELEROMETERS FOR OUTDOOR MOTION STUDIES Hinojosa Virviescas, Jorge Andrés
PS15.12	856	A VISCOELASTOPLASTIC MODEL TO INTERPRET DENTAL CEMENTS RESPONSE TO A NANOINDENTATION TEST Serino, Gianpaolo
PS15.13	564	FINITE ELEMENT ANALYSIS OF MECHANICAL BEHAVIOR OF A JAW PLATE DURING THE IMPLANT BIODEGRADATION PROCESS Ansoms, Pieter
CAL AND TI	RANSLA	TIONAL BIOMECHANICS / IN SILICO TRIALS
PS15.2	973	VENTRICULAR SEPTAL DEFECT FROM IN SILICO STUDY TO CLINICAL PRACTICE BELGHITI Alaoui, Myriem
AL BIOMEC	HANICS	
PS15.3	375	FRACTURE RESISTANCE OF ZIRCONIA REINFORCED LITHIUM SILICATE DENTAL RESTORATIONS AFTER THERMOCYCLING Vasiliu, Roxana Diana
PS15.4	900	STRESS RELAXATION PHENOMENA IN POLYMERIC ORTHODONTIC LIGATURES Milewski, Grzegorz
NOMICS/0	CCUPAT	IONAL BIOMECHANICS / REHABILITATION
PS15.5	711	DIABETIC SHOE UPPER PRESSURES: RESULTS OF A PROOF CONCEPT Martins, Pedro
PS15.6	731	A THUMS BASED MULTIBODY MODEL FOR DRIVING SIMULATIONS WITH SEAT INTERACTION Roller, Michael
PS15.7	907	EVALUATION OF OPTIMAL PROCEDURES FOR MEDICAL STAFF HANDLING WITH PATIENTS IN NURSING CARE Horak, Zdenek
PS15.8	868	EON THE PERFORMANCE OF CABLE-DRIVEN MOBILE LOWER LIMB REHABILITATION EXOSKELETON: THREE VERSUS FOUR CABLES <i>Rich, Marwan El</i>
PS15.9	195	SOFT DESIGN FOR AN REHABILITATION EXOSUIT: A PRELIMINARY APPROACH André, António Diogo

PS16		
IARD TISSUE B	IOMECH/	ANICS
PS16.1	829	PREDICTING FRACTURE LOCALIZATION IN TRABECULAR BONE
		Pani, Martino
		/ PROSTHETICS / DEVICES
PS16.10	335	NUMERICAL APPROACH TO IMPROVE SOCKET-LINER SYSTEM USING TAILORABLE 3D PRINTED METAMATERIALS Plesec, Vasja
PS16.11	OMECHA 714	ANALYSIS OF THE EFFECT OF SKINFOLD THICKNESS ON MYOTONOMETRIC SIGNAL CHARACTERISTICS
		Banerjee, Shib Sundar
PS16.12	961	STUDY OF TORSIONAL WAVE BEHAVIOR DUE TO DEPTH CHANGE IN HYDROGEL PHANTOMS Shamimi Noori, Hirad
PS16.13	611	DETERMINING TIP RADIUS IN AFM NANOINDENTATION Stylianou, Andreas
ARD TISSUE B	IOMECH/	·
PS16.2	870	AGE AT DEATH ESTIMATION BASED ON BONE TISSUE PROPERTIES BEFORE AND AFTER SKELETAL MATURITY Zioupos, Peter
MPACT / INJUR	Y BIOME	• •
PS16.4	896	ANALYSIS OF EYE LOAD DURING BALL IMPACT Bacova, Tereza
MPLANTS/OR	THOTICS	/ PROSTHETICS / DEVICES
PS16.5	906	MEASURING SPINAL ROD FORCES FOR SCOLIOSIS AND/ OR FRACTURE FIXATION IN VIVO Mangaleshwaran, Meera
PS16.6	991	DESIGN AND TRANSLATION OF A MODULAR HIP IMPLANT DEVICE FOR SOFT TISSUE TENSION AND MOTION TRACKING EVALUATED IN A SHEEP MODEL DURING HIP ARTHROPLASTY <i>Wei, Jonathan CJ</i>
PS16.7	426	MECHANICAL PROPERTIES OF GYROID UNIT CELLS FOR BIOMEDICAL APPLICATIONS Pais, Ana
PS16.8	772	A PROTOCOL FOR EVALUATING HAND PROSTESIS CONTROL Llop Harillo, Immaculada
PS16.9	267	NUMERICAL STUDY FOR PRIMARY STABILITY ASSESSMENT IN OSSEOINTEGRATED TRANSFEMORAL PROSTHESES Mirulla, Agostino Igor
PS17		
IUSCOLOSKELE	TAL BIO	MECHANICS
PS17.1	780	THE RELATIVE BITE FORCE AND GAPE POTENTIAL OF PSITTACIFORMES Dickinson, Edwin
PS17.10	633	MONITORING LOWER LIMB ASYMMETRY DURING REHABILITATION OF ACL RECONSTRUCTED PATIENTS USING DINABANG DEVICE Santos, Dario
PS17.11	279	A PROCEDURE TO PERSONALIZE A MUSCLE FATIGUE MODEL FOR SOLVING THE MUSCLE RECRUITMENT PROBLEM Michaud, Florian
PS17.12	286	COMPARING THE EFFICIENCY AND ACCURACY OF SEVERAL CONTACT METHODS FOR HUMAN-ENVIRONMENT INTERACTION <i>Mouzo, Francisco</i>
PS17.13	639	AN INNOVATIVE APPROACH TO INVESTIGATE THE TIBIOFEMORAL ELASTICITY DURING GAIT WITH IN-VIVO 3D COMPLIANCE MATRIXES <i>Martelli, Saulo</i>
EUROMUSCUL	AR CONT	ROL
PS17.14	890	DIFFERENT MUSCLE EXCITATION PATTERNS AND MODEL-BASED MUSCLE FORCES IN PARKINSON'S DISEASE <i>Romanato, Marco</i>
PS17.2	950	BIOMECHANICAL ANALYSIS OF STRESS CHANGES IN MEDIAL ANKLE LIGAMENTS CAUSED BY ADULT ACQUIRED FLAFOOT DEFORMITY <i>Hinojosa Virviescas, Jorge Andrés</i>
PS17.3	293	DEVELOPMENT OF A MUSCULOSKELETAL MODEL FOR THE DETERMINATION OF MUSCLE ACTIVITY IN THE HEALTHY SHOULDER Bauer, Leandra
PS17.4	754	THE EFFECT OF SUBSTRATE SIZE ON GRIP AND PULL FORCES IN PARROTS Dickinson, Edwin
PS17.5	310	MUSCLE TORQUE GENERATORS FOR DIGITAL HUMAN MODEL CONTROL - MEASUREMENT PROTOCOL FOR DATA AQUSITION Obentheuer, Marius
PS17.6	485	NORMATIVE DATA SET OF THE KNEE EXTENSORS' RATE OF FORCE DEVELOPMENT USING A FIXED HAND-HELD DYNAMOMETER

Yona, Tomer



PS17.7	883	ENHANCING DYNAMIC CONSISTENCY OF MULTIMODAL MOTION DATA IN MUSCULOSKELETAL SIMULATION Wechsler, Iris
PS17.8	956	ESTIMATION OF THE FREE ENERGY BARRIER OF THE STEP OF PI RELEASE IN MYOSIN VI CYCLE Manevy, Robin
PS17.9	484	KNEE EXTENSORS' RATE OF FORCE DEVELOPMENT MEASUREMENT USING A HAND-HELD DYNAMOMETER AND A 3D PRINTED ADAPTER <i>Yona, Tomer</i>
18		
CULAR BIOME	CHANICS	
PS18.1	873	CORNEAL STIFFNESS — IMPORTANT PARAMETER IN INTRAOCULAR PRESSURE MEASUREMENT Hučko, Branislav
INE BIOMECH	ANICS	
PS18.10	808	IN VITRO STUDY OF THE INFLUENCE OF VERTEBRAE GEOMETRY ON THE BEHAVIOUR OF LUMBAR ARTHROPLASTY PROSTHESES Zot, François
PS18.11	816	INTRA-OPERATIVE MEASUREMENT OF THE SPINE: TOWARDS IN VIVO BIOMECHANICAL DATA OF PATIENTS WITH IDIOPATHIC ADOLESCEN SCOLIOSIS Erb, Felix
ORT BIOMECH	IANICS	
PS18.13	792	A METHODOLOGY TO DETERMINE THE EFFECTS OF THE PITCHER-GROUND INTERACTION ON FASTBALL PITCH VELOCITY Tuttle, Noelle
PS18.14	440	THE EFFECT OF CRYOTHERAPY ON BALANCE RECOVERY AT DIFFERENT MOMENTS AFTER LOWER EXTREMITY MUSCLE FATIGUE <i>He, Yuqi</i>
TIENT-SPECIF	IC MOD	ELLING
PS18.2	675	EFFECT OF SUBJECT-SPECIFIC MASS DISTRIBUTION ON JOINT BIOMECHANICS DURING GAIT <i>El Rich, Marwan</i>
PS18.3	679	INFLUENCE OF MODIFIED MUSCULOSKELETAL MODEL ON THE HIP LOADING IN CEREBRAL PALSY PATIENT Piszczatowski, Szczepan
PS18.4	688	PATIENT-SPECIFIC DESIGN OF HIGH TIBIAL OSTEOTOMY PLATES USING DENSITOMETRIC CALIBRATION Chowdhury, Shafath
PS18.5	699	ESTIMATION OF TIBIA AXES ON PARTIAL DISTAL SCANNER IMAGES : A NOVEL APPROACH IN THREE DIMENSIONS Dufrenot, Maryama Suzanne
PS18.6	867	IN SILICO STUDY ON ALLOGRAFT-BASED ACETABULAR RECONSTRUCTION <i>Goyal, Ajay</i>
PS18.7	543	MECHANICAL FRACTURE ENVIRONMENT IN LOWER EXTREMITY NON-UNIONS — AN INDIVIDUALIZED SIMULATION-BASED STUDY <i>Andres, Annchristin</i>
PS18.8	796	MORPHOLOGICAL AND HAEMODYNAMIC CHARACTERISATON OF TURNER SYNDROME AORTAE Johnston, Lauren
DBOTS AND BI	OMECHA	INICS
PS18.9	343	THE FEASIBILITY OF BESPOKE REHABILITATION ROBOT HANDGRIPS TO MEET THE SPECIFIC NEEDS OF STROKE PATIENTS <i>Li, Lutong</i>





ESB 2023 CONGRESS CHAIRS

Frans van de Vosse

Cardiovascular Biomechanics Eindhoven University of Technology

Keita Ito

Orthopaedic Biomechanics Eindhoven University of Technology

Liesbet Geris

Biomechanics and Computational Tissue Engineering Liège University

Hans Van Oosterwyck

Mechanobiology KU Leuven

ESB 2023 PROGRAMME

The programme will be composed on the basis of the theme of the congress:

'Combining data- and knowledge-driven modeling: from measurements, through insights to decisions.' You are all welcome to join us for interesting pre-courses, plenary lectures, perspective talks, poster sessions, and more!

SOCIAL EVENTS

9 July Students night 10 July Welcome reception 11 July Conference dinner

Alice van Litsenburg esb2023@tue.nl tel +31 (0)40 2474060

ESB 2023 LOCAL ORGANISING COMMITTEE

Frans van de Vosse - TU/e Keita Ito - TU/e Liesbet Geris - Liège University Hans Van Oosterwyck - KU Leuven

> Alice van Litsenburg - TU/e Yvon Biemans - TU/e Evelien Arts - TU/e

ESB 2023 CONGRESS SECRETARIAT










(Knee, Hip, Shoulder, Elbow, Ankle...)



Biomechanical Force Plates



- ✓ all three forces and moments
- √ market-leading accuracy
- ✓ smooth Plug & Play integration
- ✓ many more designs...



medical Class lm

The Best Research starts with the Best Measurement



Bertec – superior force instrumented devices





Force Plates









Instrumented Stairs



Immersive Labs

Bertec's products have represented a legacy of excellence in biomechanics for over thirty-five years. We provide solutions founded in accuracy and precision. Our engineering is trusted worldwide to enable a deeper understanding of human movement.

www.bertec.com sales@bertec.com

Achieve realism in Biomechanics simulations

Streamline your Biomechanics simulations through an advanced yet easy to use simulation tools-portfolio

BETA CAE Systems software delivers complete solutions for Engineering Simulation in Biomechanics. From building up analysis models through generating results reports, our software suite streamlines and helps you unleash the full benefits of simulation.

The multidisciplinary nature and the abundance of features and tools allow you to achieve efficiently your simulation goals. The extended automation capabilities using Python increase productivity further, while the newly released Machine Learning algorithms accelerate and improve the accuracy of 3D model creation from CT Scan images.



physics on screen

www.beta-cae.com



BoB

Biomechanical software

BoB/Research

for musculoskeletal modelling

BoB/Teaching

for teaching biomechanical analysis

BoB/EMG

for integrating motion and EMG data

BoB/Ergo

for quantitative ergonomic analysis

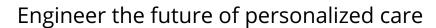
info@BoB-Biomechanics.com www.BoB-Biomechanics.com







Mimics Innovation Suite






Imagine and create the next breakthroughs with our medical image software suite. We have affordable and exciting options for universities and researchers.

Meet us on our booth to discover more!







Industry-leading motion capture technology

Supplying sports performance and research solutions for over 30 years.

ESB 2022 PARTNER ORGANISATIONS

















ESB 2022 PARTNER ORGANISATIONS

















